





	Tab	le of	Conte	ents
--	-----	-------	-------	------

Report Profile	3
CEO Statement	4
About Our Companies	8
Business map	8
Company overview	. 12
Corporate supply chain	. 15
Business units included in the consolidated financial statements	. 17
Corporate governance structure	. 17
Corporate values, principles, standards and rules of conduct	. 19
Membership in organisations	. 19
Material changes in the organisation during the reporting period	. 21
Stakeholder Relations	23
Key stakeholder groups	. 23
Ways of stakeholder interaction	. 24
Organisation's approach to risk management.	. 28
Economic Sustainability	32
Management's approach to ensure economic sustainability within the organisation and investment decision-	
making	
Financial and economic performance	
Increased demand from private, commercial, institutional, and industrial consumers	
Infrastructure investment projects	
R&D for more reliable energy supply and sustainable business growth	
Government support received by the Company over the reporting period	
Environmental Sustainability	
Management's approach to environmental aspects of the Company's activities	
Fuel use and energy efficiency Ball test and OUO emissions	
Pollutant and GHG emissions	
Climate change	. 52

Water management	53
Industrial waste generation	57
Fines and non-financial penalties imposed on the Company for violation of environmental laws	59
Environmental costs and investments	60
Environmental complaints received by the companies in 2012–2013	61
Environmental awards	61
Labour Sustainability	62
Management's approach to HR policy and occupational health and safety	62
Corporate human resources	62
Staff remuneration	64
Protection of employees' interests and rights; collective bargaining	67
Occupational health and safety at workplace	68
Raising the quality of human resources	71
Preventing corruption among the Company's employees	73
Social sustainability	74
Management's approach to corporate projects that have an impact on society; availability of grievance mechanisms	74
Ensuring reliable energy supply in the short and longer terms	74
Cooperation with local communities on safety	76
Cooperation with local communities on energy saving	78
Cooperation with local communities on the environment.	79
Not-for-profit infrastructure projects run by the Company on a pro bono basis	80
Cooperation with local communities on culture and sports	81
Contacts	83
GRI Content Index	84

Table of Contents



Report Profile

This represents the first sustainability report of Gazprom Group's Generating Companies (the "generating companies") for the calendar years 2012–2013.

How did we prepare this sustainability report?

This sustainability report has been prepared in reference with the principles and guidance in the Global Reporting Initiative Guidelines (GRI 4), including the Electric Utility Sector Supplement, and is "in accordance" with the Core option in terms of disclosure.

Going forward, we plan to gradually expand the amount of information to be disclosed in our sustainability reports and move to the Comprehensive level. For this reason, this report provides wider disclosure on certain aspects than is required by the Core option.

For a full list of aspects covered by this report and the relevant page number in the report, please see the GRI Content Index section.

This sustainability report has undergone a "Materiality Matters" check by GRI experts. In preparing this report, we did not hold any public hearings involving representatives of relevant stakeholders, but we plan to consider this going forward.

What scope and boundaries have we chosen for this sustainability report?

We have chosen a biennial reporting cycle, in line with the existing corporate practices of OAO Gazprom, our parent company. This report focuses mostly on the data for the last two calendar years (2012 and 2013). But since this is our first sustainability report, it also discloses our previous achievements that are most relevant to our stakeholders and to further sustainable development of our generating companies.

This report discusses the sustainable development of Gazprom Energoholding's three generating companies: OAO Mosenergo, OAO TGC-1¹, and OAO OGK-2 [all listed on the Moscow Exchange]. The report does not disclose sustainability-related information about OAO MOEK's performance as the company only joined Gazprom Energoholding in late 2013. We intend to expand the scope of our next sustainability report by adding information on OAO MOEK's performance.

What were the sources of information for this sustainability report?

We used management reports and most recent audited IFRS financial statements as of the date of this report as the key source of information on performance by the generating companies. The data reflecting the performance of our generating companies on aspects not covered by management reports or financial statements were obtained by sending information requests to relevant units of the companies in reference with G4 Sustainability Reporting Guidelines.

Unless indicated otherwise, data for Gazprom Energoholding provided in this report are consolidated data for the three companies, OAO Mosenergo, OAO TGC-1 and OAO OGK-2.

The report contains mid-term and longterm plans of Gazprom Energoholding's generating companies. Their implementation is subject to inherent risks and uncertainties including factors beyond the control of Gazprom Energoholding's generating companies.




Fig. 1. 000 Gazprom Energoholding, OAO Mosenergo, OAO OGK-2 headquarters, Moscow

Report Profile



G4-18
G4-20
G4-21
G4-22
G4-23
G4-28
G4-29
G4-30
G4-32
G4-33

CEO Statement

Dear colleagues and partners,

Thank you for reading this first sustainability report by Gazprom Energoholding's generating companies.

Why are sustainability issues important ing them with new capacity. Many of our into our companies today?

• First of all, because uninterrupted electricity and heat supply to industrial consumers and households in many Russian regions, including such key cities as Moscow, Saint Petersburg and Sochi, relies on generating capacities of our companies. This means everyday responsibility for the quality and safety of lives and jobs of tens of millions of people!

• Given the high technological complexity and the scale of our operations, we have to look beyond simple economic efficiency. The unique character of our equipment requires us to continuously improve the safety of operations and provide continuous training and education to our employees.

• Another aspect of our development consists in increasing energy efficiency and minimising our environmental impact. To this end, we annually reduce the utilisation rates of worn-out or outdated assets replac-

vestment projects feature unique know-how solutions.

• We are committed to the openness and transparency of our business and maintain an open dialogue with all stakeholders, believing that the disclosure of non-financial information about our performance in the form of a sustainability report will become a good starting point for such dialogue.

• One of our objectives consists in increasing the shareholder value of our generating companies. Sustainability performance is an increasingly important driver of a business' market value, one that is considered by most major players in the stock market.

How was Gazprom Energoholding established and what are its growth milestones?

In April 2007, OAO Gazprom's Board of Directors approved the Company's Power Generation Strategy. The Strategy defined growing OAO Gazprom's capitalisation by improving ROE, optimising the fuel mix and achieving synergies through combining gas business and power generation as a key goal in developing the company's power generation business. To develop Gazprom Group's power generation business the Strategy provided for the acquisition of interests in generating companies, construction of new capacities and the establishment of a holding company to consolidate Gazprom Group's power generation assets. 000 Gazprom Energoholding [100% subsidiary of OAO Gazprom] became such a company, which started developing and introducing common corporate standards for management of the generating companies, OAO Mosenergo, OAO TGC-1 and OAO OGK-2.

Much has changed over these years. Significant private investments were attracted to the Russian power generation industry. The electricity market was liberalised, and a capacity market is in place. Since 2011, capacity has been marketed including under capacity supply agreements (CSA). CSA terms companies in our efforts to make operations provide for investment in the construct of new generation facilities with guarante cost reimbursement as costs are reflected the final price of capacity, resulting in an rate of at least 14%. The heat supply segn is still regulated, although a phased ref process is underway. Power generation become a rapidly growing, promising lin business for Gazprom Group.

What are our strategic sustainab goals and priorities?

As reform continues in the Russian ergy sector, with the initial goal of creating competitive environment in the industry, are encouraged to focus on improveme and modernisation. We seek to cut costs, timise equipment utilisation and the fuel r reduce the operating hours of loss-mak production facilities, and optimise the ganisational structure. We are also awar the immense responsibility of our genera companies to ensure uninterrupted heat electricity supplies to industrial custom and households. For this reason, we are p ing special attention to the reliability, sat and energy efficiency of our generating

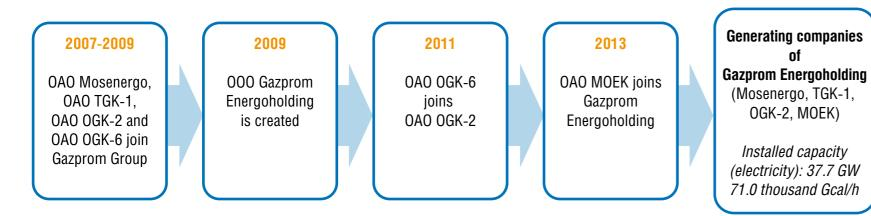
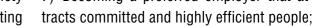


Fig. 2. Gazprom Energoholding's formation and growth

G4-1

,,,,,,,,,,,,,,,,,,,,,,,,,,,,,,,,,,,,,,,	companies in our choits to make operations
ction	more competitive.
teed	Today, our key strategic sustainability pri-
ed in	orities include:
IRR	1) Ensuring reliable, safe and efficient op-
nent	eration of power plants and heat supply net-
form	works;
has	2) Increasing the operating efficiency and
ne of	market capitalisation of Gazprom Energo-
	holding's assets;
	3) Improving our competitive edge in the
bility	utility market by unlocking our potential in
	operations and technology;
en-	4) Building an optimal capacity mix by
ng a	completing the implementation of CSA pro-
, we	grammes, upgrading fixed assets and de-
ents	commissioning inefficient facilities;
, ор-	5) Optimising the fuel mix of generating
mix,	companies, introducing energy saving tech-
king	nology solutions, developing and applying
or-	methods based on sustainable use of energy
re of	resources;
ating	6) Ensuring sustainable use of natural re-
and	sources, improving environmental safety
ners	standards, and minimising the environmental
pay-	footprint of our power plants;
afety	7) Becoming a preferred employer that at-





8) Contributing to the social development of the regions where our generating companies operate; and

9) Expanding the business of Gazprom Energoholding by acquiring strong assets and participating in attractive investment opportunities for construction of generating capacity in Russia (particularly in energy deficient regions) and abroad.

What we achieved in 2012-2013:

• in increasing the efficiency of operating processes and management

The implementation of our cost optimisation programmes was our top priority in improving the performance of our generating companies in 2012–2013; They include: lean production², shareholder value maximisation, personnel cost optimisation, and optimisation of upgrade and technical re-equipment initiatives. Cost reduction was not the only outcome of these measures. Most of them have had a comprehensive impact, providing the benefits of lower fuel consumption, higher energy efficiency, higher labour productivity and lower pollutant emissions.

The optimisation initiatives implemented by our generating companies in 2012–2013 resulted in lower fuel consumption. Our technical and organisational initiatives helped reduce unit fuel consumption by 1.0–2.5–g/kWh at Surgutskaya GRES-1, Troitskaya GRES, Novocherkasskaya GRES and Pskovskaya GRES,

even despite the underutilisation of these assets (i.e. under sub-optimal operating conditions). In 2012–2013, OAO Mosenergo cut its fuel consumption by more than 6.5% through growing the share of CCGT generation in the total electricity production from 14.8% to 18.9%.

Thanks to the previously implemented investment projects, in 2012-2013, we actively leveraged our technical capabilities to diversify our fuel mix towards cheaper types of fuel by switching some of our generating capacities both from coal to gas and from gas to coal, depending on the fuel price situation.

In 2013, the Company successfully completed the first stage of a project to introduce EIMSGC³, a specialised SAP-based business process management system. The project is being implemented as part of the general Information Technology Strategy of OAO Gazprom. This milestone means that we have brought the quality of economic planning, contracting and repair processes to a new level, with the processes becoming transparent, and decision-making faster. The project also lay the ground for further implementation of new, advanced business management tools.

implementation of investment projects In 2012–2013, Gazprom Energoholding considerably strengthened its strategic leadership position in the Russian electricity sector.

Our generating companies are implementing a mandatory investment programme as part of our CSA effort in line with agreed timelines. Overall, Gazprom Energoholding committed to commission a total of 9 GW of generating capacity as a result of its construction and upgrade projects under the CSA programme (from 2007 to 2016). In 2007-2013, the aggregate new generating capacity commissioned across Gazprom Energoholding's companies exceeded 5 GW, including c. 2 GW commissioned in 2012 and 2013. By 2017, the Group expects to complete the remaining projects and thereby fully meet its construction obligations under CSA. In 2013, the total share of new capacity in the revenues of the Group's generating companies reached 15.9% (against 11.1% in 2012), and it keeps arowing.

In 2012, we launched Russia's largest heat generation facility over the last 30 years: an 800 MW combined cycle gas turbine unit (CCGT-800 unit) at Kirishskaya GRES. It is currently the most powerful CCGT unit in Russia and already in 2013 it greatly contributed to improved economic and operating performance of OAO OGK-2. In 2013, Kirishskaya GRES recorded the largest power production growth across the Company: 24% year-onyear, with the significant part of this production attributable to the new, highly efficient CCGT-800. The Russian Government Prize in Science and Technology awarded to the project confirms the correctness of our deci-

companies. We are guided by the principles sion to launch the project, acknowledging the project's innovative value and the importance of sustainable use of resources and are of the resulting experience for the industry. committed to minimising our environmental Adlerskava TPP became a milestone in footprint.

our investment activities in 2012-2013. The Every year, we implement large-scale inpower plant's two CCGT units, 180 MW each, vestment projects to replace outdated genwere completed in late 2012. The new caerating facilities with new high-performance pacity additions both addressed the electricequipment. Since the new and reconstructed ity shortages in the areas around Sochi and facilities consume less fuel, the replacement ensured reliable heat and electricity supply of outdated facilities not only improves the to sports and infrastructure facilities at the economic performance of our generating 22nd Winter Olympics and the 11th Paralymcompanies but also greatly contributes to pic Winter Games. their improved environmental performance. In 2013, OAO TGC-1 completed its ambi-As a result, in 2013 alone, the total amount tious multi-year reconstruction of the Vuoksa of pollutant emissions per production unit at HPP Cascade, the largest supplier of clean our power plants was down 8% year-on-year.

electricity on the Karelian Isthmus. Eight hy-In addition, our generating companies dro power units were upgraded, while the implement special measures to reduce emissions and improve wastewater treatment. Cascade's capacity was raised to 240 MW⁴. and the equipment's environmental safety Among other things, they install low-toxicity was considerably improved. boiler burners, roll-out the fuel staged com-In 2013, OAO TGC-1 already commisbustion technology and a flue gas recirculasioned new CCGT units at Yuzhnaya, Pration circuit, and construct new or reconstruct voberezhnaya and Pervomayskaya CHPs in the existing treatment facilities. As a result Saint Petersburg. They took the load off outof these measures, the amount of emissions dated and inefficient facilities and increased by power plants of our companies were sig-OAO TGC-1's revenue from capacity sales nificantly below the Russian maximum levels throughout the reporting period (2012under CSA by 50% year-on-year. • reduction in the environmental impact 2013).

of our operating facilities

2013 was the Year of Ecology at OAO Gaz-As Russia's competitive environment prom, and 2014 is the Year of Ecological Culevolves in the electricity sector, the Comture. Environmental protection has always pany's ability to generate profit will greatly been a priority for Gazprom Energoholding's depend on the qualifications and skills of its

Iabour and social relations



² The Lean Production programme has been run by OAO Mosenergo since 2009 and by OAO TGC-1 since 2011.

³ The information management system for generating companies

⁴ two hydropower units with a combined installed capacity of 60 MW were commissioned, providing for further capacity increases totaling 13.25 MW



Fig. 3. 2013 was the Year of Ecology at OAO Gazprom.

people.

In our labour practices, we pay specific attention to efficient motivation, training, professional development, occupational safety and promotion of Gazprom Group's common corporate culture across the generating companies. In 2012–2013, the key achievement in this area was the drafting of the Code of Corporate Ethics of OOO Gazprom Energoholding, which will serve as the basis for Codes of Corporate Ethics of OAO Mosenergo, OAO TGC-1, OAO OGK-2 and OAO MOEK.

In 2012–2013, our employees enrolled in various training, career enhancement and professional development programmes and won multiple industry contests held both by Gazprom Group and at the national level.

Gazprom Energoholding's generating

companies actively contribute to improvements in the quality of life in the regions where they operate through job creation and reliable supplies of heat and electricity to residential areas, social and industrial facilities, but also by consistently supporting sports, academic and cultural events and initiatives. Targeted aid to children, senior citizens and industry veterans is a priority in our social and charitable activities.

• acquisition of assets

In September 2013, Gazprom Energoholding was joined by Moscow Integrated Power Company (OAO MOEK). OAO MOEK is a major player in Moscow's heat supply market and the world's largest integrated company generating, transmitting, distributing, and retailing heat energy⁵, responsible for dispatch schedules of heat supply facilities and networks, and connections to the heat supply system in Moscow and the Moscow Region. The company supplies heat to 13 million residents of Moscow.

As a result, Gazprom Energoholding became the largest company in the Russian market both in terms of installed electricity capacity (over 37 GW) and installed thermal capacity (c. 64 thousand Gcal). The acquisition of OAO MOEK is not only a strategic milestone in our business expansion plans but will also address the following issues:

• eliminate the risks of OAO Mosenergo losing its share of Moscow's heat supply market;

• increase Gazprom Group's share of Moscow's heat supply market and obtain the status of a "single heat supply company";

• improve capacity utilisation for OAO Mosenergo's power plants and reduce gas consumption in the region by taking the load off MOEK's boiler facilities and thus cutting back on pricier reserve fuel during peak loads.

For customers in Moscow and the Moscow Region this means higher reliability and efficiency of heat supplies due to improved coordination of operations across the Group's companies.

What are our short-term (2014–2015) and mid-term (until 2016–2020) objectives?

In the short term (2014–2015), our key objective is to strengthen the balance sheet of our companies by increasing the profitability of operations, streamlining costs and

improving production efficiency. In 2014-Moscow. The Plan of Heat Supply is to become a basic document defining the strat-2015, OAO Mosenergo expects to complete the construction of CCGT-420 units at egy and the common technical policy for the TPP-16 and TPP-20, and CCGT-220 unit at future development of the city's heat supply TPP-12. One of the priority objectives for systems, which will cover the existing and fu-OAO OGK-2 for these years is to complete ture heat loads in the most cost-efficient way the construction of, and launch, CSA faciliand with a minimum environmental impact. ties of Serovskaya, Troitskaya, Ryazanskaya In the mid-term (2016–2020), we seek to and Novocherkasskaya GRESs⁶. The comincrease profitability of our own generating missioning of these units will improve the assets and expand and streamline our busi-Company's technical and economic perforness structure through efficient mergers and mance. acquisitions and penetration of foreign mar-To increase the operating reliability of kets.

equipment, reduce repair times and im-Since early 2014, OAO OGK-2 has been prove repair quality we reviewed our apbuilding an additional element to its corporate structure – the Task Force for Strategic proach to repair management. In 2015, we are planning to shift to long-term con-Initiatives that will cover a broad range of the tracting arrangements with contractors Company's sustainability performance issues. They will include: for maintenance and repair services for our power plants. The advantages of such • the Company's economic impacts on socontracting have already been tested durciety: ing CCGT-800 equipment maintenance at • long-term and mutually beneficial partner-Kirishskaya GRES. ships;

We are working in parallel on establish-• R&D projects and the implementation of ing our own repair company within Gazprom new technologies in heat and electricity gen-Energoholding that will provide equipment eration; • unlocking employees' professional and maintenance services to all our generating companies including OAO Mosenergo, creative potential; OAO TGC-1, OAO OGK-2 and OAO MOEK. • protection of shareholders' interests This will reduce the dependence of our gen- compliance with the highest environmenerating companies on third-party contractors tal standards: and and boost the quality of repair works, while • improvements in the Company's profitcutting their costs. ability and market capitalisation; long-term We are currently developing a Plan of Heat growth of our business.

We are currently developing a Plan of Heat
Supply to Moscow until 2030, including indi-
vidual plans for 2015, 2016, 2017, 2020 and
2025 subject to the development of Greatergrowth of our business.The first results of the Task Force for
Strategic Initiatives at OAO OGK-2 will be-
come visible as soon as 2014–2016, and

5 For heating and hot water supply

6 In November 2014 new PGU-420 unit was commissioned at Cherepovetskaya GRES.

6

Заявление руководителей



we plan to discuss them in our second Sustainability Report. If the Task Force for Strategic Initiatives operating within OAO OGK-2 proves itself an efficient sustainability management tool, we will replicate this success across other companies of Gazprom Energoholding.

What macroeconomic and political trends may influence our performance in the short (2014–2015) and medium (until 2016–2020) term?

Over the last several years, Russia has enjoyed a steady economic growth. The country has a positive foreign trade balance, while its debt-to-GDP ratio is among the world's lowest. We are present in the most developed economic regions of the country, including Moscow and Saint Petersburg, where we capture sustained high demand for heat and electricity and enjoy a strong payment discipline both now and in the short to medium term. The electricity generation market, particularly in the European part of Russia, will come under pressure as new nuclear power generation capacity comes online, with the generation mix shifted towards nuclear power as a matter of priority.

We are constantly monitoring all risks caused by sanctions imposed on Russia by a number of countries due to the current international political situation and are devel-

oping potential safeguards to ensure further sustainable growth of our companies in the short and medium term. In particular, we estimate that a considerable portion of the equipment we purchase in Western Europe can be sourced in China, where equipment manufacturers provide similar products. Chinese equipment is already used by power plants of OAO Mosenergo. We take pro-active steps to reduce the use of foreign power plant automation and control systems. Already today, most s team turbine units and the instrumentation and control systems of combined cycle gas turbine units at power plants of Gazprom Energoholding's generating companies are equipped with controllers by TECON Engineering, the leading Russian equipment manufacturer and provider of industrial automation engineering solutions that joined Gazprom Group in 2011.

Fuel is the key resource sourced by our generating companies to generate electricity and heat and changes in fuel prices are a material risk for our companies. We typically hedge this risk by entering into longterm contracts for the supply of key fuels and building sufficient stocks of reserve fuels taking guidance from the Russian Ministry of Energy. At the same time, unlike many other players in the market, we further mitigate this risk through high diversification of

our fuel mix, which includes gas, coal and fuel oil. Moreover, hydro generation accounts for more than 40% in OAO TGC-1's production.

The electricity and heat sectors of the energy industry are now in the active phase of reform. The reform is accompanied by regulatory changes within the industry, which carries significant risks around the forecasts for the industry's long-term development trends and is a curb on its investment appeal.

Non-payments are an industry-wide issue. The industry is developing targeted measures, supported by regulatory changes to minimise the issue (e.g. in 2013, the wholesale market introduced a system of financial guarantees, significantly improving the payment discipline among buyers). Nevertheless, our generating companies take vigorous efforts to address non-payments through customer channels and courts. Our non-payers include consumers in regions with historically low payment discipline such as the Republic of Tuva and the North Caucasus, and a number of industrial customers (in particular, in the chemical industry) that are legally exempted from any restrictions on electricity supply due to their specific operation profiles. As a result, they have been building up customer debts with virtually no consequences. In addition, Gazprom Energoholding and other energy companies have

pursued legal actions both in Russia and programme is only at the stage of discusabroad on the debt by Energostream. sions with regulators.

At the same time, our generating compa-An increase in the share of co-generanies enjoy all sector-specific advantages intion, particularly in large cities, is expected herent to the Russian electricity sector. They to become an important trend in the develinclude a competitive environment, stable opment of the Russian electricity industry. cash flows matching the steady demand All advantages of combined generation will with a high growth potential in the coming come useful provided that the electricity years, and guaranteed payback from investand capacity markets are improved accordment projects under CSA. All this makes ingly alongside the heat supply market, the sector attractive to a widely diversified while the transition to Unified Heat Supply range of high quality investors. Apart from Organisations will provide a natural impe-Gazprom Group, companies operating in the tus for generating companies to replace Russian electricity sector include leading their outdated capacity, resulting in higher multi-nationals (Fortum, Enel and E.ON), profitability in the Russian heat generation major Russian companies (Onexim Group, market. Basic Element), and large state-owned companies.

The potential launch of an asset upgrade programme that offers returns on investment similar to those under CSA projects is among the most promising opportunities to drive the sector's future growth. We estimate our total upgrade requirements of generating capacities in Russia to be at least 20 GW until 2020. Capacity upgrade projects are on average c. 3,080% cheaper than CSA projects, while their lead times are 1.5–2 times shorter. Therefore, an upgrade programme would accelerate the capacity upgrade process and provide the benefit of much lower costs. At present, however, this

Заявление руководителей

Chief Executive Officer 000 Gazprom Energoholding Denis V. Fedorov





About Our Companies

Business map

Name and legal entity structure	Registered address	Actual address
AO Mosenergo	119526, Moscow, Vernadskogo prospect, 101 bld. 3	119526, Moscow, Vernadskogo prospect, 101 bld. 3
\0 TGC-1	198188, Russia, Saint Petersburg, Bronevaya Str. 6, Litera B	197198, Saint Petersburg, Dobroljubova pr., 16 Corp. 2, Litera A, Arena Hall Business Centre
Murmanskaya CHP	183038, Murmansk, Shmidta Str., 14	183038, Murmansk, Shmidta Str., 14
10 OGK-2	Solnechnodolsk, Izobilnensky District, Stavropolsky Kraj, Russia, 356128	119526, Moscow, Vernadskogo prospect, 101 bld. 3
AO MOEK	119048, Moscow, Yefremova Str., 10	119048, Moscow, Yefremova Str., 10

000 Gazprom Energoholding is a vertically integrated holding company (100% owned subsidiary of OAO Gazprom) that operates Gazprom Group's generating companies (OAO Mosenergo, OAO TGC-1, OAO OGK-2 and OAO MOEK) in line with unified corporate standards. The management processes are in line with the procedures set out by applicable laws, articles of association and other internal regulations of the companies. The key control mechanism to manage subsidiaries and affiliates is the participation of OOO Gazprom Energoholding's representatives in the Boards of Directors and Board Committees of relevant generating companies

of activity:

• Involvement in the development of Gazprom Group's strategy on the electricity sector; its implementation and control over its implementation by generating companies,

- Development and implementation of effective common strategies and policies across

000 Gazprom Energoholding's key areas generating companies (Technical Policy, Environmental Policy, HR Policy, etc.),

> • Contributing to the vision of, and exercise of powers, by the controlling shareholder of Gazprom Group's generating companies. - Development of a set of measures to improve the efficiency of the corporate governance system and cut costs of generating companies;

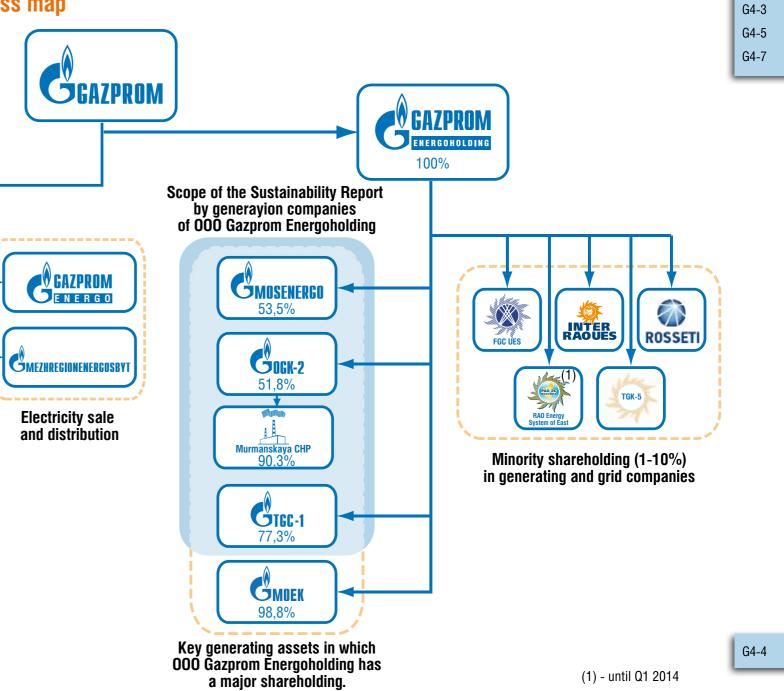


Fig. 4. Corporate organisational structure of Gazprom Energoholding

About Our Companies



- Implementation of a common investment strategy and control over its implementation by generating companies.

• Projection of the Group's single vision in government relations and relations with market regulators and major counterparties.

The core business of our generating companies (OAO Mosenergo, OAO TGC-1 and OAO OGK-2) is to produce and supply power and generation capacity to the wholesale market; and to generate and distribute heat to end consumers:

• OAO Mosenergo supplies 58% of electricity and c. 43% of heat consumed by the senting c. 7% of the total Russian electricity Moscow Metropolitan Area (Moscow and the Moscow Region). OAO Mosenergo's share of Moscow's heat supply market (ex- c. 15,700 km of heating grids (on a singlecluding the newly added areas) is 69%. As at the end of 2013, OAO Mosenergo comprised 15 power plants with a combined installed electricity capacity of 12.3 thousand MW and a combined heat capacity of 35.1 193.3 MW and a combined heat capacity of thousand Gcal/h.

• As at the end of 2013, OAO TGC-1 included 55 power plants in Saint Petersburg, the Republic of Karelia, and the Leningrad and Murmansk Regions, with a combined in Russia, which is also our key distribution installed electricity capacity of 7.2 thousand MW and a combined heat capacity of 14.2 thousand Gcal/h. Nineteen power plants of

the Company are located beyond the Arctic Circle. OAO TGC-1 has a unique structure of production assets, with hydro generation accounting for c. 40% of its combined installed capacity. OAO TGC-1 also operates a subsidiary generating company, OAO Murmanskaya CHP, which covers c. 70% of heat supply to Murmansk.

 OAO OGK-2 is Russia's largest heat generation company. As of late 2013, its generation capacity comprised eleven power plant branches across Russia with a combined installed capacity of 18.0 GW, repreproduction.

• OAO MOEK: MOEK currently operates pipe basis) and 195 thermal power plants with a combined heat capacity of 16,692.6 Gcal/h, and eight electricity generation facilities with a combined electricity capacity of 130.8 Gcal/h. The company services more than 70 thousand buildings, including 32.5 thousand residential buildings.

Our generating facilities are only present market. Generation capacity locations and distribution markets of our generating companies across Russia:



Fig. 5. Sketch map of generating facilities of Gazprom Energoholding's companies.



Fig. 6. Stavropolskaya GRES

About Our Companies

G4-6 G4-8 G4-9



Branches	Distribution markets / Free power flow zones	Generating regions	Branches	Distribution markets / Free power flow zones	Generating regions
	Mosenergo		OAO Murmanskaya CHP	Murmansk	Murmansk
P. G. Smidovich SPP-1	Moscow	Moscow and Moscow Region		OGK-2	
R. E. Klasson GRES-3			Surgutskaya GRES-1	Tyumen	Tyumen Region
TPP-8 TPP-9			Ryazanskaya GRES		Ryazan Region
M. Ya. Ufayev TPP-11			Cherepovetskaya GRES	Centre	Vologda Region
TPP-12			Stavropolskaya GRES		Stavropol Territory
TPP-16 TPP-17			Adlerskaya TPP	Kuban	Krasnodar Territory
TPP-20			Kirishskaya GRES		Leningrad Region
TPP-21			Pskovskaya GRES	West	Pskov Region
TPP-22					-
FPP-23 FPP-25			Troitskaya GRES	Urals —	Chelyabinsk Region
TPP-26			Serovskaya GRES		Sverdlovsk Region
TPP-27			Novocherkasskaya GRES	Rostov	Rostov Region
	TGC-1		Krasnoyarskaya GRES-2	Siberia	Krasnoyarsk Territory
Pervomayskaya CHP Avtovskaya CHP Narvskaya HPP Vyborgskaya CHP Vasileostrovskaya CHP Ladoga HPP Cascade Yuzhnaya CHP			We mainly sell electricity a	erviced by our companies in the Russian Fede nd capacity in the Wholesale Electricity and Ca mers, energy distribution (energy supply) org	
Dubrovskaya CHP Vuoksa HPP Cascade Kolsky Branch Apatitskaya CHP	Kolskaya	Murmansk Region	heat energy consumers into th Industrial and equivalent Wholesale buyers / rese Public sector consumers	capacity) to sell it to end consumers, including ne following groups: t consumers; illers;	ganisations and guaranteeing g retail consumers. We divide

About Our Companies






Fig. 7. Lesogorskaya HPP




Fig. 8. Svetogorskaya HPP

Exports

Some power plants of OAO TGC-1 are uniquely lo-

cated to export part of their electricity to Finland and

Norway. Estonia is another possible destination. In

2012-2013, electricity was exported to Finland and

Norway⁷:



Fig. 9. Location of the Vuoksa HPP Cascade

Supply	Cupply course		Electricity exports, million kWh			
destination	on Supply source -		2013	2014F		
Finland	 from the trunk lines of Svetogorskaya HPP of Vuok cade in the Leningrad Region via the 110 kV Imatra- from the trunk lines of Kaitakoski HPP of Paz HPI the Murmansk Region via the 110 kV L-82 line. The supply capacity reaches 70 MW during spring flood 	1 line; P Cascade in ne maximum	554	422		
Norway	 from the trunk lines of Borisoglebskaya HPP of Pa Cascade in the Murmansk Region via the 154 kV L- maximum supply capacity may reach 56 MW, while operating capacity is 28 MW. 	225 line. The	138	178		
Total		732	692	600		
We make w	holesale exports under existing agreements with major	electric utilities in Norwa	y and Finland.			
List of export	contracts Counterparty	Country	Date			
2013	Fortum Power and Heat	Finland	20 Decemb	er 2012		

· ·	5 5 ,	
List of export contracts	Counterparty	Country
2013	Fortum Power and Heat	Finland
01 November 2012–2014	RAO Nordic Oy*	Norway
01 November 2012–2014	RAO Nordic Oy*	Finland

Note: Contracts with Scaent Europower Ltd and RAO Nordic Oy were signed through Inter RAO UES acting as an agent on its own behalf, but for the account of OAO TGC-1 as a principal.

About Our Companies

31 October 2012 31 October 2012



	2012	2013
Headcount [®] ,	employees (at the year-ei	nd)
Mosenergo	7,556	7,584
TGC-1	7,857	7,648
including Murmanskaya CHP	677	698
OGK-2	9,857	9,040
Total	25,270	24,272
N	et sales, RUB mm	
Mosenergo	157,139	156,663
TGC-1	62,168	69,853
including Murmanskaya CHP	4,103	4,628
OGK-2	104,213	111,976
Total	323,520	338,492
Elect	ricity output, kWh bn	
Mosenergo	61.3	58.6
TGC-1	30.4	29.3
including Murmanskaya CHP	0.017	0.016
OGK-2	75.2	70.7
Total	166.9	158.6
Effectiv	e heat output, Gcal mm	
Mosenergo	68,7	67,6
TGC-1	26,7	25,7
including Murmanskaya CHP	2,1	2,0
OGK-2	6,1	6,5
Total	101,4	100,1
Total	asset value, RUB bn	
Mosenergo	265.2	338.9
TGC-1	147.9	150.6
including Murmanskaya CHP	3.1	3.2
OGK-2	149.9	167.3
Total	563.0	656.8

Company overview

In 2013, electricity output by our generating companies decreased year-on-year. On the one hand, the decline was in line with the industry-wide trends and was due to increased production at nuclear power plants. On the other hand, a number of factors inherent to our companies were at play here. They include the companies' policies, which are aimed at minimising utilisation of inefficient equipment; and higher outdoor air temperatures in Moscow (the area covered by OAO Mosenergo) and in the Russian Northwest (covered by OAO TGC-1) in Q4 2013 as compared to Q4 2012. OAO Mosenergo's output was also affected by a higher net power flow into the Moskva free power flow zone; production at OAO TGC-1's hydro power plants was down due to low water levels in Q3 and Q4 2013, and the output declines at OAO OGK-2 were due to the instructions of the System Operator and the overall decline in electricity consumption.

Share capital structure

Shareholders		As	As of 31 December 2012			As of 31 December 2013		
		Number	r of shares	%	Numbe	er of shares	%	
				Mosenergo				
000 Gazprom	Energoholding		21,265,104,84	40	53.50	21,265,104,	840	53.50
Moscow Depar	rtment of City Prope	erty	10,512,012,3	16	26.45	10,512,012,	316	26.45
JSC INTER RA	O Capital		2,007,375,79	5	5.05	2,007,375,7	95	5.05
Other			5,964,866,74	9	15.00	5,964,866,7	49	15.00
Total			39,749,359,700		100.00	39,749,359,700		100.00
				TGC-1				
000 Gazprom	Energoholding		1,996,046,97	8,490	51.79	1,996,046,9	78,490	51.79
Fortum			989,152,846,	571	25.66	989,152,846	6,571	25.66
Other			869,141,591,	510 and 3/7	22.55	869,141,59 ⁻	1,510 and 3/7	22.55
Total		3,854,341,416,571 and 3/7		100.00	3,854,341,416,571 and 3/7		100.00	
and Mu	rmanskaya CHP							
OAO TG	C-1		429,636,109		90.34	429,636,109	9	90.34
Other			45,928,407		9.66	45,928,407		9.66
Total			475,564,516		100.00	475,564,516	6	100.00
				OGK-2				
OAO Tsentrene	ergoholding		29,970,066,5	06	50.52	81,081,177,	617	73.42
000 Gazprom	Energoholding		4,026,935,97	7	6.73	4,026,935,9	77	3.65
JSC INTER RA	O Capital		3,382,211,02	9	5.70	3,382,211,0	29	3.06
Other			21,948,713,4	48	37.05	21,950,836,	247	19.87
Total			59,327,926,9	60	100.00	110,441,160	0,870	100.00
ebt to equity s	plit, RUB bn ⁹							
		2012			2013			
	Debt	Equity	Total	Debt	Equity	Total		
Mosenergo	18.5	205.0	223.5	26.5	258.4	284.9	^	
rgc-1	36.7	90.8	127.5	32.7	97.1	129.8		
DGK-2	23.6	84.8	108.2	34.7	78.3	113.0		AZYKU

8 Including employees working under civil law contracts and part-time employees.

9 Consolidated IFRS statements for OAO Mosenergo, OAO TGC-1 and OAO OGK-2 12

About Our Companies



G4-9

Installed capacity broken down by primary energy source and regulation mechanism

Pricing for the capacity offered by our companies is determined by the distribution mechanisms and the overall framework of contracts on the wholesale market:

• Free market pricing:

- Competitive Capacity Outtake (CCO) means trading in capacity at free (unregulated) prices determined through competitive bidding process.

• Regulated pricing:

- Capacity Supply Agreements (CSA) are contracts between suppliers and generating facilities that are included in the list of CSA generating facilities approved by the Russian Government. On the one hand, CSA secure suppliers' obligations to implement their approved investment programmes and, on the other, guarantee payments for capacity of new (upgraded) generating facilities. The capacity supply period under CSA is ten years. CSA capacity price is set in agreements based on the parameters approved by the relevant Resolution of the Russian Government,

- Sale and purchase agreements for capacity of generating facilities that supply capacity in a forced mode are signed by suppliers who have not been selected during the CCO procedure but are essential for normal operation of the power grid and heat supplies to retail consumers. Under the existing rules, such generating facilities get the status of a "forced generator" and supply capacity in a forced mode. The capacity of "forced generators" is allocated among buyers pro rata to their consumption peaks. Prices for capacity of generating facilities that supply capacity in a forced mode are set by the Federal Tariff Service of the Russian Federation.



Primary energy source	
	Ν
Gas ¹⁰	
Other facilities (failed to pass the CCO procedure; did not apply for CCO; to be decommissioned, etc.)	
Total	
Gas	
Coal	
Hydro	
Fuel oil (Murmanskaya CHP)	All ska nee
Other facilities (failed to pass the CCO procedure; did not apply for CCO; to be decommissioned, etc.)	
Total	
Gas	9

Primary energy source	Сар	acity regula	tion mechanisr	ns		
	CSA	000	Forced	Total		
Mosenergo						
Gas ¹⁰	1,745	10,164	232	12,141		
Other facilities (failed to pass the CCO procedure; did not apply for CCO; to be decommissioned, etc.)	-	_	-	121		
Total				12,262		
	TGC-1					
Gas	1,280	2,581	74	3,935		
Coal	_	266	_	266		
Hydro	60	2,859	-	2,919		
Fuel oil (Murmanskaya CHP)	All electricity skaya CHP is needs			12		
Other facilities (failed to pass the CCO procedure; did not apply for CCO; to be decommissioned, etc.)	_	_	_	119		
Total				7,251		
OGK-2						
Gas	9,498	1,571	_	11,069		
Coal	3,874	_	_	3,874		
Combined ¹¹	2,602	300	150	3,052		
Total				17,995		

Fig. 10. Pravoberezhnaya CHP. Nevsky Branch

10 Includes the capacities at TPP-17 and TPP-22 that can use coal as reserve and start-up fuel.

11 In the reporting period (2012–2013), Novocherkasskaya GRES, Cherepovetskaya GRES and Serovskaya GRES of OAO OGK-2 used both gas and coal for heat and electricity generation to adjust their fuel mixes to fluctuations in prices for these fuels.

About Our Companies

Installed capacity of generating facilities (MW), with market sales regulated by various mechanisms, as of 31 December 2013 (broken down by primary energy source)

EU-1



Electricity and heat output broken down by primary energy source

2	012	2	.013
Electricity output, thousand MWh	Heat output, thousand Gcal	Electricity output, thousand MWh	Heat output, thousand Gcal
	Mosenergo		
54,030	58,911	51,224	58,165
7,304	9,516	7,418	9,431
61,334	68,427	58,642	67,596
	TGC-1		
16,485	23,107	16,924	22,096
388	1,171	373	1,170
13,499	_	11,990	_
-	3	_	2
17	2,157	16	2,047
30,389	26,438	29,303	25,315
	OGK-2		
41,119	4,302	40,113	4,889
11,318	1,509	8,611	1,422
22,765	503	21,935	501
75,202	6,314	70,659	6,812
	Electricity output, thousand MWh 54,030 7,304 61,334 61,334 16,485 388 13,499 - 17 30,389 41,119 11,318 22,765	thousand MWh Gcal Mosenergo 54,030 58,911 7,304 9,516 61,334 68,427 TGC-1 16,485 23,107 388 1,171 13,499 - - 3 17 2,157 30,389 26,438 OGK-2 OGK-2 41,119 4,302 11,318 1,509 22,765 503	Electricity output, thousand MWhHeat output, thousand GcalElectricity output, thousand MWhMosenergo54,03058,91151,2247,3049,5167,41861,33468,42758,642TGC-116,48523,10716,9243881,17137313,499-11,990-3-172,1571630,38926,43829,303OGK-241,1194,30240,11311,3181,5098,61122,76550321,935

Electricity sales broken down by regulating mechanism

Electricity sales in the wholesale market broken	Mose	nergo	TGK	-1 ¹²	OG	K-2
down by regulating mechanism, thousand MWh	2012	2013	2012	2013	2012	2013
Regulated contracts (RC)	12,012	11,439	5,176	5,421	12,547	12,974
Day-ahead market (DAM)	51,129	48,499	25,903	24,775	62,413	57,394
Balancing market (BM)	1,711	1,748	1,062	1,105	3,847	3,639
Free bilateral contracts (FBC)	945	24	2,056	1,601	_	_
Exports	_	_	732	692	_	_
Retail market ¹³	_	_	89	66	1,106	1,213
Total	65,797	61,710	35,018	33,660	79,913	75,220

TPP-17 and TPP-22 of OAO Mosenergo, OAO Mosenergo and OAO OGK-2, along with as well as Novocherkasskaya GRES, Chereelectricity and heat generation statistics for EU-2 povetskaya GRES and Serovskaya GRES of gas- and coal-fired plants, we keep similar OAO OGK-2 can use both gas and coal for records for facilities that use combined fuels. heat and electricity generation, enabling adjustments of the fuel mix to fluctuations in prices for these fuels. Given the above, for

Our generating companies trade in electricity in the Russian wholesale market according to the rules set for the Wholesale Electricity and Capacity Market and approved by Resolution No. 1172 of 27 December 2010 by the Russian Government, and using the following regulating mechanisms:

• Regulated price: trading in electricity at regulated prices (tariffs) under Regulated Contracts (RC) for sale and purchase of electricity and capacity. RCs are used only for electricity supplies earmarked for delivery to retail and equivalent consumers, and to guaranteeing suppliers operating in North Caucasus republics, in the Republic of Tuva and in the Republic of Buryatia.

• Unregulated price is determined within the following markets:

- Day-Ahead Market (DAM): trading in electricity at free (unregulated) prices determined through competitive selection of price bids from suppliers one day before actual delivery.

- Balancing Market (BM): trading in electricity at free (unregulated) prices determined through competitive selection of price bids from suppliers and market players with regulated consumption at least one hour before the actual electricity supply so as to balance the electricity generation and consumption. - Free Bilateral Contracts (FBC): trading in electricity at unregulated prices under free bilateral sale and purchase agreements

12 Murmanskaya CHP does not sell electricity in the wholesale market.

13 Under paragraph 32 of Resolution No. 1172 of 27 December 2010 by the Russian Government, generating companies (including generating companies of Gazprom Energoholding) must sell all electricity generated by them in the wholesale market. To sell electricity in the retail market we first purchase it in the wholesale market and then resell it to retail customers.

14

About Our Companies



Pricing of thermal energy supplied by our companies, their cost structure, and the economic rationale for heat tariffs are guided by Federal Law No. 190-FZ On Heat Supply of 27 July 2010, the Heat Supply Pricing Framework, and the Rules for Regulation of Prices (Tariffs) in the Heat Supply Market as approved by Resolution No. 1075 On Pricing in the Heat Supply Market of 22 October 2012, Recommended Practices for Calculation of Regulated Prices (Tariffs) in the Heat Supply Market as approved by Order No. 760-e of 13 June 2013 of the Federal Tariff Service of Russia, and Chapter No. 25 of the Russian Tax Code.

Applicable laws provide for potential preferential heat tariffs for certain categories of consumers. The preferential heat tariffs are granted subject to the existence of relevant law in the relevant constituent region of the Russian Federation. The relevant law of the region of the Russian Federation specifies consumer groups entitled to the benefits, grounds for providing such benefits and the compensation procedure for lost income payable to heat supply companies.

We believe the most practical way would be to present the structure of effective heat output by our companies broken down by regulation type and consumer group.

OHeat supply by regulation type /	Mose	energo		TG
consumer group, thousand Gcal				olsky and Branches
	2012	2013 ¹⁴	2012	2013
Wholesale buyers / resellers (in- cluding heat suppliers)	16,420.0	46,860.9	6,204.5	6,189.2
Public sector consumers	7,342.4	3,907.4	1,824.5	1,793.3
Industrial and equivalent consumers	2,705.7	2,552.5	1,097.7	1,017.0
Utilities (including housing ad- ministrations (UZhKh), municipal housing administrations (GZhU), condominiums (TSZh) / housing cooperatives (ZhSK)	25,932.0	4,266.1	11,721.0	10,937.8
Retail consumers (households)	_	_	_	_
Other consumers	13,420.6	9,883.2	3,468.5	3,472.5
Heat energy for loss compensation	2,842.0	108.3	1,947.0	2,038.0
Total	68,662.7	67,578.4	26,263.2	25,447.8

Corporate supply chain

Fuel is the key resource purchased by our companies to generate electricity and heat. According to data from IFRS statements, fuel costs also dominate the variable cost structure of each of our generating companies.

		2012			2013	
	Fuel costs, RUB mm	Variable costs, RUB mm	Share of fuel costs in variable costs, %	Fuel costs, RUB mm	Variable costs, RUB mm	Share of fuel costs in variable costs, %
Mosenergo	83,339	115,189	72.3	89,443	108,411	82.5
TGC-1	27,214	35,464	76.7	29,537	38,585	76.6
OGK-2	62,108	71,305	87.1	64,307	73,973	86.9

The structure of fixed costs at our generating companies is dominated by personnel, repair and tax costs.

ating companies depends on fuel mix and the distances between their generating facilities. In particular, the high regional con-Diversification of supplies by our gener- centration of operating facilities and gas be-

ing the main fuel for most power plants of OAO Mosenergo and OAO TGC-1 provides for their low supply diversification.

In 2012-2013, 000 Gazprom mezhregiongaz Moscow was the key gas supplier to OAO Mosenergo's power plants. In December 2012, OAO Mosenergo also entered into an agreement for the supply of natural gas with OAO NOVATEK. The agreement provides for the supply of 9,050 mmcm of natural gas per year in 2013-2015. The total amount to be supplied by OAO NOVATEK over three years will thus exceed 27 bcm of natural gas, with the total amount of gas supplies in 2013-2015 expected to be c. 40 bcm. The gas supply agreement was signed with OAO NOVATEK as a result of our efforts to optimise fuel sourcing, since under the agreement, the gas is priced according to an order by the Federal Tariff Service of Russia that sets the minimum wholesale gas price for the region's industrial consumers.

OAO TGC-1 also announced an auction with a view to diversify its gas supplies. initiated by Fortum Power and Heat, its minority shareholder. However, no bids were submitted by alternative suppliers.

14 Changes in the breakdown of effective heat output by Mosenergo in 2013 are due to a changed delivery point. 15

About Our Companies

GC-1 0GK-2 Murmanskaya CHP 2012 2013 2012 2013 2,870.00 3,064.44 _ 185.0 158.0 31.22 35.55 45.0 63.0 2,224.78 2,659.96 1.532.0 1.570.0 748.10 607.46 9.15 8.93 _ 163.0 230.0 148.76 104.03 120.0 115.0 _ _ 6.032.01 2.101.0 2.080.0 6.480.37

G4-12



EU-3

Coal has the same share as gas in the fuel mix of OAO OGK-2, with the company's generating facilities spread across eleven Russian regions. For this reason, OAO OGK-2 actively cooperates with regional coal suppliers to optimise its fuel costs by sourcing gas and various types of coal to supply its power plants. Various branches of OAO OGK-2 are

supplied with coal from Kansko-Achinsky, Podmoskovny, Borodinsky, Pereyaslovsky, Rostovsky and Ekibastuzsky coal basins, mainly under long-term supply agreements.

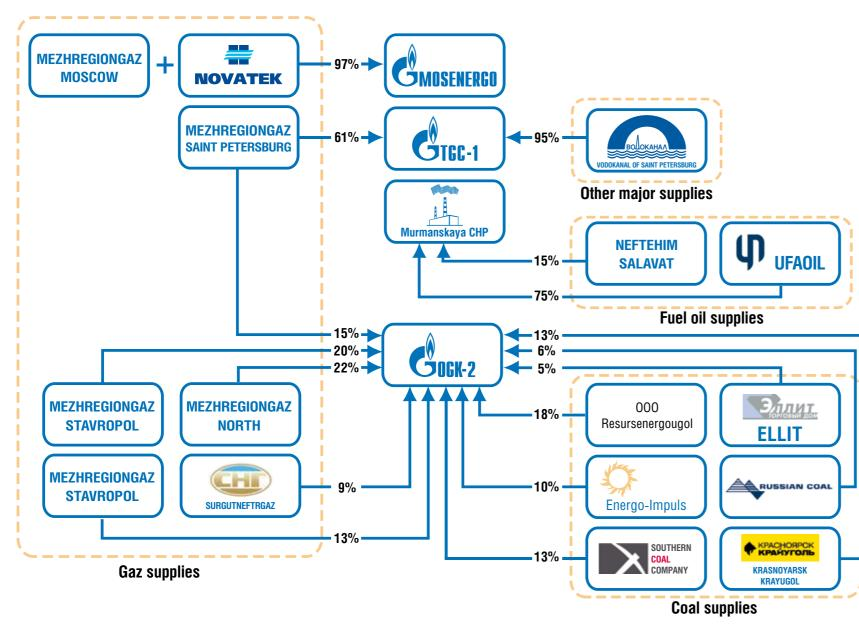


Fig. 11. Supply chain indicating major suppliers and their shares in the Company's relevant raw materials costs

In the supply chain diagram above, we have shown our major suppliers and their shares in the company's costs of purchasing relevant fuels: natural gas and coal.

For OAO TGC-1, we also indicated water withdrawal sources due to their noticeable share in the company's variable costs and the high level of supplies concentration. To

identify major suppliers we used a materiality threshold: the diagram shows suppliers whose share in the Company's costs for a given fuel exceeds 5%.



Fig. 12. Delivery of a new gas turbine to the CCGT-420 unit at TPP-20

We build our relations with all suppliers Procurement practices of our companies on the principles of responsible partnerare governed by the Procurement Regulaship, regardless of their share in the suptions of OAO Mosenergo, OAO TGC-1 and ply chain structure. We are committed to OAO OGK-2. All our procurement procemaintaining long-term, stable and mutually dures are compliant with the Constitution of beneficial relations with our suppliers. To the Russian Federation, the Civil Code of the this end, all our companies continuously Russian Federation, Federal Law No. 223-FZ work to make supplies more stable and On Procurement of Goods, Works and Serpricing more transparent. In selecting our vices by Certain Types of Legal Entities of suppliers and contractors we use mostly 18 July 2011, other federal laws or regulabidding procedures. However, we seek to tory acts of the Russian Federation, as well make sure that our counterparties have an as with the generally accepted principles of impeccable business reputation and enthe global procurement practices, and other regulations, including local, that are binding sure compliance with laws and corporate and business ethics. on our companies.

About Our Companies



Business units included in the consolidated financial statements

The consolidated financial statements of OAO Mosenergo, OAO TGC-1 and OAO OGK-2 include data for the following subsidiaries:

Cubaidian/						
Subsidiary	Interest					
	31 December	31 December				
	2012	2013				
Mosenergo						
000 TSK Mosenergo	100%	100%				
000 Centralniy remontno-mekhanicheskiy zavod	100%	100%				
000 OGK-Investprojekt	51%	90.5%				
000 Teploenergoremont		65%				
000 Teploenergoremont-Moscow		72%				
OAO Remont ingenernyh kommunikaciy		65%				
000 Energo-Kran		51%				
Autonomous Non-Commercial Organisation KvaliTEK	_	65%				
TGC-1						
OAO Murmanskaya CHP	90.34%	90.34%				
OAO St. Petersburg Heating Grid	74.99%	74.99%				
OGK-2						
000 OGK-Investprojekt	49%	_				
000 OGK-2 Finance	100%	100%				
000 Center 112	100%	100%				

The current sustainability report includes only some data for subsidiaries and affiliates of generating companies OAO Mosenergo, OAO TGC-1 and OAO OGK-2: all performance data, except financials, are provided net of subsidiaries. All financials are given as per consolidated IFRS financial statements. We did not include non-

financial information for subsidiaries of Gazprom Energoholding's generating companies as we need to improve our internal corporate data collection systems. We, however, are planning to gradually cover all subsidiaries of OAO Mosenergo, OAO TGC-1 and OAO OGK-2 with non-financial reporting.

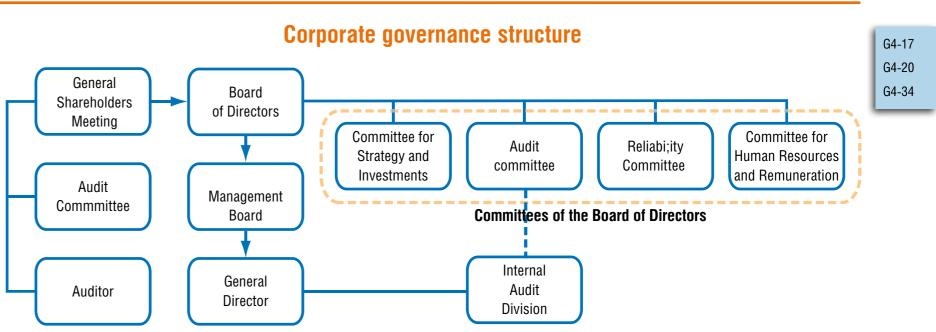


Fig. 13. Corporate governance structure in generating companies of Gazprom Energoholding Group

The corporate governance structure in our generating companies, OAO Mosenergo, OAO TGC-1 and OAO OGK-2 follows unified standards. Corporate governance bodies in each of our generating companies include the General Shareholders Meeting, Board of Directors, Management Board and General Director. The Management Board and General Director are executive bodies. The Board of Directors and the management run the companies in strict compliance with the principles of rigorous protection of shareholders' and investors' rights, transparency and information openness.

The General Shareholders Meeting is the Association and the Regulations on the General Shareholders Meeting. The extraordinary supreme governance body in each gener-General Shareholders Meeting may be conating company. It enables shareholders to vened by the company's Board of Directors at obtain information on the company's activities, its performance and plans, and exercise its own discretion, or as requested by the Autheir rights to participate in the management dit Commission, the auditor, or shareholders of the company. The General Shareholders (shareholder) who own at least 10% of the Meeting makes decisions on the most imporvoting shares in the company as of the date tant matters related to the company's operaof such request. Items to the agenda of the tions within the competence of the General extraordinary General Shareholders Meetings Shareholders Meeting. The Board of Direcare proposed by the initiator of the Meeting. tors, all executive bodies of the company and The existing procedure ensures equal treatthe Audit Commission are accountable to the ment of all shareholders in our companies. The General Shareholders Meeting of each

General Shareholders Meeting. The competence and procedures for conof our companies elects an Audit Commisvening, preparing, holding and summarission to oversee their respective financial and ing the results of the General Shareholders business operations, monitor compliance of the existing accounting and financial report-Meeting in each of our generating companies are compliant with the laws of the Russian ing procedures with the laws and corporate Federation¹⁵ and are set out in internal reguregulations, and help assure more efficient asset management. lations of the companies, i.e. their Articles of

About Our Companies



The Boards of Directors in all of our generating companies provide the overall governance of the companies, make decisions on significant matters, oversee the implementation of decisions taken by the General Shareholders Meeting, and monitor the protection of rights and legitimate interests of the company according with statutory requirements. The competence of, and the procedures, for the Board of Directors in our companies are governed by internal regulations (Articles of Association and Regulations on the Board of Directors). The Board of Director is a collective governance body elected by the General Shareholders Meeting for a term until the next annual General Shareholders Meeting. The General Shareholders Meeting may decide to terminate the offices of all members of the Board of Directors before their terms expire. Persons elected to the Board of Directors may be reelected any number of times. Candidates for the Board of Directors may be nominated by shareholders who own at least 2% of the voting shares in the company, or by the Board of Directors if the number of shareholders' nominees is insufficient.

Committees of the Board

The Board of Directors in any of our generating companies has four committees in place: Committee for Business Strategy and Investments: Audit Committee: Committee for Human Resources and Remuneration; and Reliability Committee. These Committees are advisory and deliberative bodies that ensure effective performance by the Board of Directors of its duties for the overall governance of the company's operations.

Committee for Strategy and Investments:

- determines overall strategic priorities and goals and general principles of corporate development.
- assesses the company's performance in the medium and longer term.
- reviews the progress in the implementation of approved strategic development programmes and projects,
- make adjustments to the adopted development strategy.
- determines the Key Performance Indicators (KPIs) subject to approval by the Board of Directors,
- monitors progress against strategic goals and Key Performance Indicators (KPI) approved by the Board of Directors,
- determines and improves the business planning and budgeting policies.
- provides financial planning and determines the credit and dividend policies,
- considers debt financing options, including placement of bonds and issuance of other debt securities.
- makes investment decisions, and
- organises reviews of investment projects and programmes submitted to the Board of Directors for consideration.

Audit Committee:

- prepares and submits recommendations on audit and internal control to the Board of Directors.
- evaluates and nominates candidates to act as the company's auditors,
- examines the auditor's report, and
- assesses the performance of internal control procedures and drafts proposals as to their improvement.

Reliability Committee:

- reviews strategic priorities, goals and principles of corporate development for compliance with comprehensive reliability requirements.
- reviews technical re-equipment and reconstruction programmes and generation facility repair plans and oversees their implementation.
- prepares proposals for the Committee for Human Resources and Remuneration for appraisal of the management's performance in ensuring compliance with comprehensive reliability requirements,
- assesses measures taken to address emergencies and major process breakdowns for completeness and adequacy,
- examines and approves the Technical Policy of the company and the annual report by the company's General Director on its implementation, and
- assesses the performance of the company's technical services in ensuring operating reliability of grid and generation equipment, facilities and other process infrastructures.

Committee for Human Resources and Remuneration:

• prepares and submits recommendations on HR, remuneration and social / employment policies of the company to the Board of Directors.

Management Board is a collective executive body that manages day-to-day operations in each of our generating companies. The Management Board reports to the General Shareholders Meeting and the

The corporate secretary in OAO Mosenergo ensures the operation of mechanisms put in place for shareholders to exercise their rights and protect their interests, including compliance with the procedure for holding the General Shareholders Meeting; performs the functions of the Secretary of the General Meeting and the Board of Directors; makes arrangements for activities of governance and control bodies and interaction between the company's Board of Directors and its The Management Board develops formanagement; ensures storage, disclosure and provision of information about the company; takes measures to maintain corporate traditions and settle disputes and conflicts; and monitors that the company's interests are observed, including in relations with the Regulator and government authorities.

Board of Directors of the company. Members of the Management Board are elected and appointed by the Board of Directors. The Management Board is responsible for the implementation of the corporate goals, strategies and policies. The General Director acts as the Chairman of the company's Management Board. Activities of the Management Board are governed by the Articles of Association and the Regulations on the Management Board. ward-looking plans for key business lines of the company and submits them to the Board of Directors for consideration; examines reports by Deputy General Directors; makes decisions on transactions whose value exceeds 5% of the book value of the company's assets (except for transactions falling within

OAO TGC-1 and OAO OGK-2 have no The General Director of each generating permanent corporate secretary position in place. In OAO TGC-1, these functions are performed by the Secretary of the Board of Directors and the Head of Shareholder Relations, and in OAO OGK-2, they are assigned between 000 Gazprom Energoholding acting as the Secretary of the Board of Direc-*The Audit Committee* in each generating tors and its committees and the company's General Shareholders Meeting, and the Corporate and Property Relations Unit of the Corporate and Legal Matters Directorate.

the Board of Directors' mandate). company presides over the Management Board and manages day-to-day operations of the company as a chief executive officer. He or she is appointed by the Board of Directors and reports to the Board of Directors and the General Shareholders Meeting. company is a collective body elected by the General Shareholders Meeting to monitor financial and business activities.

The auditor's nomination is approved by Some functions may be partially delthe General Shareholders Meeting of each egated and responsibilities for addressing generating company on an annual basis. The day-to-day economic, environmental and soauditor is responsible for auditing financial cial issues may be re-distributed within the and business performance of the company corporate structure of our generating comaccording with the legal regulations of the panies. Russian Federation under a relevant agreement signed with the auditor.



Economic	Social ¹⁶	Environmental			
Mosenergo					
 Marketing Finance Production Budgeting management within Efficiency and Control Function 	• Personnel Management	 Ecological Service within the Occupational Health, Safety and Environment Division Branches have officers responsible for all environmental pro- tection areas. 			
	TGC-1				
• Economic and Finance	Personnel Management	 Ecological Service of the Power Plant Operation Department Karelsky and Kolsky Branches have environmental sectors in place 			
	OGK-2				
Economics DivisionFinancial Division	 Personnel Management Division 	 Operating Expenses Planning and Analysis Section Branches also have in place Environmental Protection Sections 			

Corporate values, principles, standards and rules of conduct

000 Gazprom Energoholding's Code • Professionalism, meaning a deep underof Corporate Ethics, approved on 15 November 2013 is the core document laying out values, principles, standards and rules of conduct within Gazprom Energoholding Group. Its provisions contain • Proactiveness, meaning proactive and basic guidance for all subsidiaries and affiliates, including its generating companies OAO Mosenergo, OAO TGC-1, and OAO OGK-2. Currently, it serves as basis for developing and approving similar Codes of Corporate Ethics by our generating companies (as of the date of publicaits Code of Corporate Ethics).

In accordance with 000 Gazprom Energoholding's Code of Corporate Ethics, our core values include:

standing of one's own job, completion of tasks in time and with proper guality, and continuous development of professional knowledge and skills

independent approach taken by employees towards streamlining the production process

• Leanness, meaning a responsible and lean approach to using corporate assets, one's own and other employees' work time

 Mutual respect, meaning a team spirit in performing work, confidence, benevotion of this Report, OAO OGK-2 approved lence, and cooperation in addressing the tasks set

> • Openness to dialogue, meaning open and fair information sharing and readiness to develop the best solution collectively

 Succession, meaning respect for the work and experience of older generations, interaction between the beginners and highly experienced workers, and professional training and mentoring

• Image, meaning the use of techniques and strategies to build a positive corporate image.

All employees of OOO Gazprom Energoholding and Gazprom Energoholding Group's generating companies are to read its Code of Corporate Ethics against signature. Orientations are arranged for newcomers.

The responsibility to ensure compliance with 000 Gazprom Energoholding's Code of Corporate Ethics is vested in the Corporate Ethics Commission that can be approached through memos, e-mail or hotline.

Membership in organisations

Membership in Non-Profit Partnership

In accordance with part 6 of clause 1 of **Market Council** Article 33 of the Federal Law On Electric Energy Sector, core objectives of NP Market NP Market Council unites, on a mem-Council, in the attainment of which we are bership basis, wholesale electricity and actively involved, are to: capacity sellers and buyers, wholesale • support the operation of commercial marelectricity market players, operators of ket infrastructure, commercial and technological infrastruc-• ensure efficient interconnection between ture in the wholesale market, as well as the wholesale and retail markets, other organisations active in the electric foster favourable conditions to attract inenergy sector in Russia. Our generating vestments in the electric energy sector, companies, OAO Mosenergo, OAO TGC-1, • develop a common position among the and OAO OGK-2, are also members of NP wholesale and retail market players when Market Council, as required by clause 1 of drafting regulatory documents governing the Article 35 of the Federal Law On Electric electric energy sector, Energy Sector. All of them are on List B of • organise, based on self-regulation, an the Chamber of Electric Power Sellers. This efficient system for wholesale and retail list includes partnership members that trade in electricity, capacity, and other meet the following criteria: goods and services that may be offered in are electricity suppliers, the wholesale and retail markets to ensure • sell, in the wholesale market, electricity energy security of the Russian Federation, generated using generating equipment that is unity of the economic space, freedom of beneficially owned or otherwise lawfully held economic activity and competition in the by them, wholesale and retail markets, a balance of their sales in the wholesale electricity marinterests of electricity and power producket, with natural gas used as the main fuel, ers and buyers, and satisfaction of the pubexceeds sales of electricity generated using lic needs for reliable and sustainable elec-

any other fuel. tricity supply.

About Our Companies





G4-16

We believe that, although NP Market Council plays a key role in ensuring operation of the electricity market in Russia, its work could be organised in a more efficient way. First of all, its clear pitfalls include a disproportionate distribution of votes among its members, irrespectively of their available capacity and actual role in the market. In addition, many significant players of the Russian electricity and capacity market, including 000 Gazprom Energoholding, are represented at NP Market Council only through their subsidiary generating companies. As a result, a considerable portion of issues that could have been discussed within NP Market Council in an efficient and rational way are addressed through negotiations between major electricity and power producers and the Government of the Russian Federation, the Ministry of Energy and other key sectoral regulatory authorities. (Please confirm the wording of the management's position since it caused additional questions upon approval at Gazprom Energoholding).

Membership in Noncommercial Partnership **Council of Power Producers**

NCP Council of Power Producers (hereinafter, the Partnership) unites Russian generating companies controls about 70% of generating capacity and over 90% of installed heat capacity at all power plants throughout the country. Apart from 000 Gazprom Energoholding, Partnership members include OAO Generating Company, OAO EuroSibEnergo., OAO Inter RAO Electric Power Plants, OAO Quadra, IES Holding, OAO LUKOIL, 000 Siberian Generating Company, OAO SI-BECO, OAO TGC-2, OAO Fortum, OAO E.ON Russia, and OAO ENEL OGK-5.

The Partnership's strategic objective is to promote a favourable investment climate in the energy sector. To achieve this objective, the generating companies develop, within the Partnership forum, a common position on draft statutory regu-

lations, projects and programmes aimed to promote the development of the electric energy sector and on interaction with the public authorities at all levels, as well as with infrastructure, non-profit and public organisations in Russia and abroad. The Partnership promotes economic, production, research, and technical contacts between its member companies, represents and protects their interests and rights before legislative and executive authorities, and also provides information and analytical support to them.

However, it also has pitfalls, such as a disproportionate distribution of votes among its members, irrespectively of their available capacity and actual role in the market.

The Partnership is a member of advisory bodies, task forces, and expert councils which affect development and operation of the electric energy sector, including those

under the Government of the Russian Federation, State Duma of the Russian Federation, Ministry of Energy of Russia, Ministry of Industry and Trade of Russia, Ministry of Economic Development of Russia, Federal Antimonopoly Service of Russia, NP Market Council, Federal Tariff Service of Russia, Russian Union of Industrialists and Entrepreneurs, Chamber of Commerce and Industry of Russia, etc.

Membership in the Interregional Sectoral Association of Employers in the Energy Industry (RaPE)

The Interregional Sectoral Association of Employers in the Energy Industry (RaPE Association) represents the interests of sectoral employers in their relations with trade unions, public, and local authorities. The RaPE Association includes energy companies operating in 43 regions of Russia, such as OAO Integrated Energy Systems, OAO Fortum, OAO OGK-2, OAO TGC-1, OAO Mosenergo, OAO Tsentrenergoholding, OAO Quadra, OAO Irkutskenergo, and OAO Irkutsk Electric Grid Company.

Representation in the RaPE Association helps our generating companies effectively protect their interests in social and labour relations in the electric energy sector and be actively involved in improvement of legal framework.

In particular, representatives of employers in the energy sector, the Ministry of Energy of the Russian Federation, and Public Association All-Russian Electric Trade Union prepared and discussed the first professional standard in the electric

energy sector Thermal Power Plant Facili-The Partnership structure also includes ties Operator within the RaPE Association the Scientific-Technical Board comprised forum in 2013. It was recommended for apof renowned scientists and highly qualified energy experts, including academiproval by the Ministry of Labour and Social Protection of the Russian Federation on cians, corresponding members of the Russian Academy of Sciences, candidates and 25 March 2014, following a meeting of the Ministry's Expert Council on Professional doctors of sciences. At its meeting, the Standards. This professional standard pro-Scientific-Technical Board of NP STC UES vides a framework to develop training and reviews energy facility construction, reretraining programmes for shift superviequipment, and renovation projects; regusors at thermal power plants. Moreover, latory and technical documents; feasibility the RaPE Association will develop another studies on deployment of new technolo-17 professional standards covering heat gies, and other projects and work affecting Russia's united energy system, which generation. require highly qualified expertise and sup-Membership in Non-Profit Partnership port. Over the past decade, it addressed and developed recommendations for over Scientific-Technical Council of the Unified Energy System (NP STC UES) 500 important projects in the electric energy sector.

Although Gazprom Energoholding Group's generating companies are not members of NP STC UES as such, their interests there are represented by OAO Tsentrenergoholding, an affiliate of Gazprom Energoholding Group. NP STC UES unites sectoral organisations to analyse the most important projects and goals in the electric energy sector and develop related solutions. Activities of NP STC UES include all stages of development of the national energy sector, including war-

time and post-war recovery, hydropower development, DC and AC grid hydropower, establishment of the USSR united energy system, the post-war transition of thermal power generation to high and supercritical steam parameters, and, during the postwar years, implementation of modern gas turbine and steam and gas technologies, as well as many other matters.

Gazprom Energoholding Group's generating companies cooperate with the Partnership within innovative projects in the national energy sector, such as a project to develop a 520 MW and higher power CCGT and a project to modernise the GTE-160 turbines for the CCGT-450 unit.



Material changes in the organisation during the reporting period

During the reporting period (2012–2013), no changes in terms of locations, types of activities, opening or dissolution of enterprises took place at Gazprom Energoholding Group's generating companies.

However, the following material changes in the size, organisational structure, supply chains, business expansion, equity structure, locations of major suppliers, and terms of supply contracts occurred during the said period.

Generating capacity increase

In 2012, OAO OGK-2 commissioned a CCGT-800 unit at Kirishskaya GRES (tested

capacity is 775 MW, a 540 MW increase). On 1 February 2013, the Adlerskava TPP was certified and started supplying capacity under a capacity supply agreement (installed capacity is 351 MW). Moreover, renovation of Unit No. 7 at Novocherkasskaya GRES was completed in 2012, with its installed capacity up by 36 MW.

Since January 2012, Pervomayskaya CHP at OAO TGC-1 started to supply capacity from two CCGT-180 units to the wholesale market, driving a 180 MW capacity increase. Also in 2012, the construction of CCGT-450 was completed successfully at the Pravoberezhnaya CHP site (tested ca-



Fig. 14. Adlerskaya TPP

pacity is 463 MW). In 2013, OAO TGC-1 commissioned two hydroelectric generating sets at the Vuoksa HPP Cascade (total installed capacity is 60 MW, a 13.25 MW increase). After commissioning of Hydropower Unit No. 5 at the Lesogorskaya HPP, the complex renovation of the Vuoksa HPP Cascade was completed.

Organisational structure

On 29 February 2012, the Board of Directors of OAO Mosenergo approved memberships of the Company in a number of entities. It was resolved to set up four 100% subsidiaries of OAO Mosenergo: 000 GRES-3 Elektrogorsk, 000 TPP-6 Orekhovo-Zuyevo, 000 TPP-17 Stupino, and 000 TPP-29 Elektrostal

OAO OGK-2 introduced a standard structure for branches with effect from 1 April 2013 and a new structure for its executive bodies with effect from 1 May 2013.

No significant changes occurred in the organisational structure of OAO TGC-1.

Business expansion

Expansion of OAO Mosenergo's business in 2012-2013:

• To implement the project Construction of Unit No. 4 at Cherepovetskaya GRES Based on Steam and Gas Technology, Unit No. 4 (CCGT-420) of OAO Mosenergo purchased a 51% share in the authorised capital of 000 OGK - Invest Project (project investor) on 12 October 2012. Commissioning of Unit No. 4 at CCGT-420 of Cherepovetskaya GRES will increase the power plant's capacity and competitiveness in the electricity market, improve its performance by reducing its specific fuel consumption and increasing energy output, and will also diversify fuels used by the power plant. Later, OAO Mosenergo decided to increase its share in the authorised capital of 000 OGK -Invest Project to 95% (minutes of the meeting of the Board of Directors No. 8 dated 29 November 2012).

 On 30 October 2013, OAO Mosenergo acquired a 65% share in the authorised capital of OOO Teploenergoremont under a sale and purchase agreement.

• On 30 October 2013, OAO Mosenergo acguired a 72% share in the authorised capital of 000 Teploenergoremont Moscow under a sale and purchase agreement¹⁷.

In January 2013 OAO OGK-2 expanded its business by commissioning the Adlerskaya TPP that successfully supplied electricity and heat to the sports and tourist infrastructure facilities in Sochi. The commissioning of the Adlerskaya TPP increased electricity and heat generation by OAO OGK-2, resulting in expansion of its business. However, OAO OGK-2 is an operator (lessee), with 000 Gazprom Investproject being the owner (lessor) of the Adlerskava TPP.

No significant business expansion took place at OAO TGC-1 in 2012-2013.

About Our Companies





Fig. 15. Denis Fedorov, CEO of Gazprom Energoholding, takes part in the Olympic Torch Relay



G4-13

000 Gazprom Energoholding also contributed to the expansion of Gazprom Group's electric energy business in 2012–2013:

• In September 2013, 000 Gazprom Energoholding completed acquisition of 89.98% in OAO MOEK and the assets serving to the Moscow heat energy infrastructure and leased from the Government of Moscow by OAO MOEK. The tendered asset value was RUB 98.6 billion. Acquisition of shares and assets of OAO MOEK would give the Group synergies in reduction of fuel consumption by the Moscow heating system by redirecting loads from OAO MOEK's boilers to OAO Mosenergo's power plants and more efficient heating system management. OAO MOEK and OAO Mosenergo jointly account for 90% of heat energy generated and distributed in Moscow.



Fig. 16. TPP-21

Capital structure

To finance a large-scale investment programme, OAO OGK-2 arranged an additional issue of shares, completed on 26 April 2013. Within the additional issue, OAO OGK-2 placed 51.1 billion or 46.47% of additional shares, worth RUB 23 billion. As a result, the shares held by the shareholders in the authorised capital of OAO OGK-2 changed as follows:

- the share held by OOO Gazprom Energoholding (including through its subsidiary OAO Tsentrenergoholding) increased from 57.25% to 77.07%,

- the share held by ZAO Inter RAO Capital, decreased from 5.7% to 3.06%.

No significant changes occurred in the capital structure of OAO Mosenergo and OAO TGC-1.

Locations of major suppliers and terms of supply agreements

То streamline fuel sourcing. OAO Mosenergo entered into a natural gas supply agreement with OAO NOVATEK on 5 December 2012. The agreement provides for annual supply of 9,050 mmcm of gas to OAO Mosenergo's power plants in 2013-2015. The total amount to be supplied over three years will thus exceed 27 bcm. Under the agreement, the gas is priced according to an order by the Federal Tariff Service

of Russia that sets the minimum wholesale gas price for the region's industrial consumers. The estimated agreement price until 2015 does not exceed RUB 121 billion.

In 2013, Kirishskaya GRES, a branch of OAO OGK-2, acquired a valuable experience in maintaining CCGT-800 steam and gas equipment comprised of two SGT5-4000F gas turbines and two Sgen5-1000A generators. In March 2013, lengthy negotiations finally led to a long-term contract for maintenance of that equipment until 2025. It is an innovative unit comprising cutting-edge equipment including that of foreign manufacturers, which required

new flexible approaches to its maintenance and repair. The experience gained during contract execution and equipment maintenance provided a solid framework to make similar contracts at Cherepovetskaya GRES and Serovskaya GRES, branches of 0A0 0GK-2.

A key task in 2013 was to arrange maintenance of the Adlerskaya TPP, a cuttingedge steam and gas cycle power plant. The power plant is fitted with the most advanced equipment and consists of two autonomous CCGT-180 units, each comprising two gas turbines manufactured by Ansaldo Energia (Italy) and a steam turbine manufactured by OAO Kaluga Turbine Works (Russia).

About Our Companies

Timely executed maintenance agreements and a number of operating decisions enabled reliable and seamless operation of the Adlerskava TPP during the Winter Olympic and Paralympic Games and, thus, successful supply of electricity and heat to Sochi, sports and tourist facilities, and at the same time maintain warranties for the equipment at the Adlerskaya TPP.

No significant changes in terms of supply agreements or locations of major suppliers occurred at OAO TGC-1.





Fig. 17. Meeting during Gazprom Energoholding Investor and Analyst Day, Saint-Petersburg, May 2012

Sustainability of generating companies directly depends on the quality of stakeholder relations. We strive to maintain open dialogue with all stakeholders, as we believe that our companies have influence on are influenced by them to the same extent. We believe that that are most closely connected with busi-

responsibility, openness, and due respect for the interests of all stakeholders during the decision-making process are a prerequisite for efficient interaction between us.

We unite representatives of stakeholders

Stakeholder Relations Key stakeholder groups

nesses of our companies into the following groups:

• Investment community (shareholders, investors, and analysts),

• Capital suppliers (lenders and rating agencies),

• Local communities (local population, civil society organisations and local authorities),

• Customers (wholesale heat, electricity, and capacity buyers, including guaranteeing suppliers and major industrial consumers),

 Government of the Russian Federation and sectoral regulatory authorities and organisations, as well as ministries, agencies and regional executive authorities,

- Environmental organisations,
- Goods and service suppliers,
- Employees and trade unions.

Key principles we were guided by when determining these groups were:

• their shared interests and expectations from our companies,

• the nature of their impact on the achievement of our companies' strategic goals,

• tools that we use to interact with them.





Fig. 18. Meeting during Gazprom Power Generation Day, November 2012

Stakeholder Relations

G4-24 G4-25 G4-18



Ways of stakeholder interaction

Stakeholders and topics of interest	Forms of interaction	Frequency of in
investors) Topics of interest:	General shareholders meetings of OAO Mosenergo, OAO TGC-1 and OAO OGK-2, where all most important matters related to the companies' businesses are discussed.	Annual meetings of shareholders of OAO Mosenergo, C In addition, one extraordinary meeting of shareholders ings of shareholders of OAO TGC-1 were held in 2012–
 financial and performance indicators, investment programmes, dividend policy, shareholder value increase; production efficiency increase and cost 	The Boards of Directors and committees of the Boards of Directors of OAO Mosenergo, OAO TGC-1, and OAO OGK-2 as a forum for ongoing interaction with major represented shareholders in the form of consultations, search for compromises, and finding com- mon grounds for the most topical issues,	On a regular basis subject to the established corporate
reduction,business development strategy,	Task forces on individual matters related to the Group's strategic development (M&A), involving representatives of minority shareholders.	We have a practice of setting up ad hoc task forces inv on such matters (e.g. merger of OAO OGK-2 and OAO (
• M&A.	Regular IR campaigns, including meetings between the management of 000 Gazprom Energoholding, 0A0 Mosenergo, 0A0 TGC-1 and 0A0 0GK-2 and representatives of shareholders, investors and analysts.	• · · · · ·
	Regular conferences calls are held to discuss IFRS results of OAO Mosenergo, OAO OGK-2 and OAO TGC-1.	 In 2012–2013, the following activities were held: 7 conference calls to discuss the financial results of C 6 conference calls to discuss the financial results of C 5 conferences calls to discuss the financial results of
	One-off meetings, both one-on-one and in small groups, held with shareholders, analysts, and investors of OOO Gazprom Energoholding, OAO Mosenergo, OAO TGC-1 and OAO OGK-2 at events organised by investment funds and banks.	 In 2012, meetings were held: with 18 shareholders, analysts, and investors during the with 8 shareholders, analysts and investors during Mathematical strength of the with 23 shareholders, analysts, and investors during the line 2013, meetings were held: with 23 shareholders, analysts, and investors during the with 6 shareholders, analysts and investors during the with 6 shareholders, analysts and investors during the with 18 shareholders, analysts and investors during the 1–3 October 2013.
	Disclosures on the websites of OOO Gazprom Energoholding, OAO Mosenergo, OAO TGC-1, and OAO OGK-2 and personalized circulation of information in accordance with Russian laws, and submission of all information required by foreign laws to the depository banks of our companies.	sian laws, as they appear.
	Disclosures of presentations and information materials not subject to mandatory publi- cation under the laws but providing clarifications or reference on websites of OOO Gaz- prom Energoholding, OAO Mosenergo, OAO TGC-1, and OAO OGK-2 and personalized circulation for convenience of shareholders, analysts, and investors.	est to shareholders, analysts, and investors, are covere

Stakeholder Relations

interaction

, OAO TGC-1 and OAO OGK-2 are held once a year. rs of OAO Mosenergo and two extraordinary meet-2–2013.

te procedures.

nvolving minority shareholders to draft resolutions O OGK-6).

f OAO Mosenergo, f OAO TGC-1, of OAO OGK-2.

y the Russia Forum on 30 January–1 February 2012; Morgan Stanley Utility Trip on 22 March 2012, g Morgan Stanley Utility Trip on 22 March 2012;

g the Russia Forum on 16–17 April 2013, g the Renaissance Capital's 17th Annual Investor

the RUSSIA CALLING! VTB Investment Forum on

ct to mandatory disclosure in accordance with Rus-

s on a regular basis and upon request.

orporate events which we believe could be of interred on websites of our companies by publication of ress-releases.



G4-26 G4-DMA (ранее EU19)

Stakeholders and topics of interest	Forms of interaction	Frequency of in
	Calls, management meetings and disclosure of information.	Upon request of shareholders, analysts or investors – a week). Companies additionally interact with major shareholder of Directors or committees of the Board of Directors, cussion and submission of proposals by shareholders as well as nomination of candidates to the governing b
Capital suppliers (lenders and rating agencies) Topics of interest: • financial and performance indicators, • investment programmes,	Meetings between the management of OAO Mosenergo and OAO TGC-1 and represen- tatives of rating agencies, and disclosure of all requested information.	For OAO Mosenergo: annually, when ratings assigned changed or confirmed. For OAO TGC-1: one-off interaction during the reporting by RusRating were changed or confirmed. Since 27 M rating to OAO TGC-1.
debt indicators and debt portfolio struc- ture	Negotiations at offering bonds or making bank loans.	One-off basis.
ture, • borrowing policy, • business development strategy, • M&A.	Negotiations within Gazprom Group regarding intragroup loans.	One-off basis.
	Regular publication of reports on the Group companies' performance.	Reports published by OAO Mosenergo, OAO TGC-1, a include information on their financial condition, liabilit
	Involvement in expert consultations, meetings, and task forces on regional develop- ment, established by municipal authorities.	On a regular basis.
authorities) Topics of interest:	Regular information meetings with the public authorities in the regions where the Group companies are present.	On a regular basis.
 uninterrupted heat and electricity sup- ply, 	Public consultations.	At the inception of each construction of new industrial
 compliance with environmental norms and standards, energy saving and energy efficiency, compliance with safety standards and rules, new jobs and salary levels, taxes, charity, joint activities with public organisations and local authorities, 	Regular publication of reports on the Group companies' performance.	Reports published by OAO Mosenergo, OAO TGC- basis include information on the investment and se including projects aimed to promote development of located.
	 Cultural and awareness raising events to increase local awareness of: heat and electricity production, operations of our companies in relevant regions, ways to improve energy efficiency and safety, emergency procedures connected with operation of our facilities. 	Our generating companies, i.e. OAO Mosenergo, OAO region where it operates) such events on a monthly bauthorities and public organisations.
	Publication and circulation through the media of information affecting interests of the local population, other companies, and local authorities in the regions where the Group companies operate on websites of OOO Gazprom Energoholding, OAO Mosenergo, OAO TGC-1, and OAO OGK-2.	where the Group companies operate are covered by pu

Stakeholder Relations

interaction

- upon request of shareholders (up to several times

olders when preparing for the meetings of the Board rs, or General Shareholders Meeting, including disers to be introduced in the agenda of such meetings, ng bodies and their committees.

gned by Standard & Poor's and Fitch Ratings are

ting period (2012–2013) when the ratings assigned March 2014, RusRating no longer assigns its credit

, and OAO OGK-2 on an annual and quarterly basis ilities and potential risks.

rial facilities.

C-1 and OAO OGK-2 on an annual and quarterly I social projects implemented by our companies, t of the regions where our production facilities are

DAO TGC-1 and OAO OGK-2, organise (each in the ly basis and also participate in events held by local

n be of interest to local communities in the regions publication of information materials, including press



Stakeholders and topics of interest	Forms of interaction	Frequency of in
and capacity buyers, including guaran-	Interaction with wholesale buyers on matters related to connection, sale, and purchase of heat, electricity, and capacity under standard agreements or under free bilateral con- tracts through the intermediary Trading System Administrator and System Operator.	On a regular basis in accordance with the existing con
-	Participation in the meetings of the Government Commission on the Fuel and Energy Complex and the Conciliation Committee under the Ministry of Energy. Interaction with organisations that determine the rules of operation of the Russian heat and electricity market (Federal Antimonopoly Service, Federal Tariff Service, Ministry of Economic Development, etc.), as well as with the Trading System Administrator and System Operator. Cooperation with the Supervisory Board of NP Market Council and with the Supervi- sory Council of NCP Council of Power Producers.	the existing regulation and develop a deregulated elect In its relations with the Government of the Russian Fee ferent levels, Gazprom Group's management is guide
Environmental organisations Topics of interest:	Environmental management system (EMS) certification at the production sites of OAO Mosenergo, OAO TGC-1, and OAO OGK-2.	Extension of EMS standards (ISO 14001:2004) to all ge Several power plants pass certification every year.
• compliance with environmental norms and standards,	Public consultations involving environmental organisations.	At the inception of each construction of a new facility tions involving environmental organisations.
 mitigation/increase of all types of environmental impact, environmental programmes and campaigns, investment programmes, energy efficiency improvement, business development strategy. 	Environmental audits and publication of environmental reports.	Independent audit reports on compliance with the dards are published annually on the web-sites of OAO

Stakeholder Relations

interaction

ontracts.

bry authorities carry out ongoing work to streamline lectricity market.

Federation and sectoral regulatory authorities at difded by the commercial interests of the Group, and I conditions for our generating companies in terms

I generating capacities of our companies is ongoing.

ity at our company's sites we hold public consulta-

the international environmental management stan-AO Mosenergo, OAO TGC-1 and OAO OGK-2.



G4-15

Stakeholders and topics of interest	Forms of interaction	Frequency of ir
 Goods and service suppliers Topics of interest: creditworthiness, procurement regulations and transparency, environmental, technical, and other sourcing rules and standards, investment programmes, business development strategy. 	Disclosure of a complete set of information on procurement and the sourcing procedure simultaneously and equally for all potential suppliers.	Each time any of our companies holds a tender we post GazNeftetorg.ru trading system (http://www.gaznefteto company.
	Application of universal sourcing requirements and criteria in accordance with the rel- evant international standard, which ensures a fair selection process and equal opportu- nities for all potential suppliers.	
	Disclosure of information on the total number and value of contracts made through the procurement process.	All information about previous procurements of goods our companies' websites
Employees and trade unions Topics of interest: • uninterrupted heat and electricity supply, • compliance with environmental norms and standards, • compliance with safety standards and rules, • new jobs and salary levels, • social security and healthcare, • professional growth and development opportunities, • corporate culture, • business development,	collective bargaining agreements, employee incentive schemes, professional training and skill development, occupational safety, mandatory medical examinations, work place certification, on-the- job safety briefings, sporting and cultural events, Employee social security: voluntary medical insurance, recreation for employees and their family members, accident insurance, non-state pension schemes.	We are consistently interacting with trade unions, maprogrammes, and use all employee social security eng Sporting and cultural events are held from time to time Occupational safety activities are held in accordance w

to reinforce stakeholder relations, wheth- therefore, use all interaction tools which er internal or external for our companies, we believe to be relevant and efficient on specifically for the purposes of this Sus- a regular basis. tainability Report. We believe in consis-

We did not take any additional measures tent building of stakeholder relations and,

Stakeholder Relations

f interaction

ost invitations to bid at http://zakupki.gov.ru/ and in tetorg.ru/), as well as on the website of the relevant

assess reliability and good faith of potential sup-

ents in sensitive areas of business, the procurelved in the decision making process to select a

ds and services is stored in the relevant sections on

maintain employee training and skill development ngines.

ime to reinforce the Group's corporate culture. with Russian laws.

G4-15

G4-26



Organisation's approach to risk management

At our companies, risk management includes regular risk identification, analysis and prevention, as well as mitigation of possible negative consequences.

agement, activity planning or business development, we are guided by internationally recognised Principle 15 of the Rio Declaration on Environment and Development, In making decisions related to risk man- United Nations, 1992: "Where there are

threats of serious or irreversible damage, lack of full scientific certainty shall not be used as a reason for postponing cost-effective measures to prevent environmental degradation."

We understand that our generating similar exposures of key stakeholders companies are not only exposed to inwhich may arise out of operations of our ternal and external risks, but also may companies. expose our stakeholders. Therefore, we undertake similar steps with respect to

Risks	Affected stakeholders	Μ
	Risks related to the electricity and capacity market operation and heat sup	ply to consumers
Decreased electricity and heat demand due to a decline in pro- duction in Russia caused by the economic crisis and energy sav- ing measures.		Implementation of programmes to implementation of programmes to implementation of programmes to imply
Change in electricity prices in the unregulated market, accompa- nied by an uncertainty and heat tariff restrictions in connection with the dependence on the decisions of tariff regulation authori- ties.	 creditors and rating agencies, 	Long-term electricity and heat supply Active work within NP Market Council
Change in prices for energy carriers, services (including repair), materials and equipment.	 shareholders, investors, creditors and rating agencies, local population, wholesale heat, electricity, and capacity buyers, including guaranteeing suppliers and major industrial consumers, goods and service suppliers. 	Timely optimisation of fuel balance str Implementation of production cost re commissioning of CCGT units). Medium-term agreements with supplie Maintenance of reserve fuel stock (coa consumption, if necessary, and avoid Optimisation of repair & operation and Tender-based supplier selection.
Risk of non-payments for electricity and heat.	 shareholders, investors, creditors and rating agencies, local population, civil society organisations and local authorities, wholesale heat, electricity, and capacity buyers, including guaranteeing suppliers and major industrial consumers, sectoral regulatory authorities. 	Work in the Commission for Payments preparation of proposals on improver tricity and capacity market. For regular non-payers – heat supply Gazprom Energoholding may not be in tices and only with respect to facilities that can not be disconnected by virtue
	Specific production and technical risks	
Accidents due to wear and tear of fixed assets.	 shareholders, investors, local population, civil society organisations and local authorities, wholesale heat, electricity, and capacity buyers, including guaranteeing suppliers and major industrial consumers, sectoral regulatory authorities, environmental organisations, employees and trade unions. 	Timely repair and modernisation, upgr Implementation of an investment prog at the existing power plant sites. Gradual decommissioning of old facili

Stakeholder Relations

Measures taken

mprove operating efficiency; ly contracts.

ly contracts. cil and NP Trading System Administrator.

structure and proactive enabling measures. reduction and fuel saving programmes (including

pliers at fixed prices stated in business plans. oal and fuel oil) at power plants to support extra fuel id large-scale one-off purchases. and capital construction costs.

nts in the Wholesale Electricity and Capacity Market, ement of payment discipline in the wholesale elec-

bly limitations (it is possible only in retail markets; involved; it can be done only after a number of noes other than socially significant facilities or facilities ue of law).

ograding, and retrofitting. ogramme providing for construction of new facilities

ilities.



G4-27

G4-2

G4-14

EU27

Risks	Affected stakeholders	M	
Failure to meet contractual obligations by contractors and part- ners in terms of deliver periods and quality of raw materials and components or services.	 local population, civil society organisations and local authorities, wholesale heat, electricity, and capacity buyers, including guaranteeing suppliers and major industrial consumers, environmental organisations, employees and trade unions, 	Reinforcement of the preliminary cour Control of fulfilment of obligations by	
Risks of weather conditions, seasonal water content changes.	 shareholders, investors, and analysts, creditors, wholesale heat, electricity, and capacity buyers, goods and service suppliers, employees and trade unions. 	Our companies are not in full control during planning and strategic decision	
Competition with more efficient electricity producers, including those using innovative technologies, in the context of a liberalised market.	 shareholders, investors, creditors and rating agencies, wholesale heat, electricity, and capacity buyers, sectoral regulatory authorities, environmental organisations, goods and service suppliers, employees and trade unions. 	Implementation of programmes to im Timely repair and modernisation, upg Additional employee training and deve	
Increased future competition after all energy companies complete their investment programmes, including the risk of distribution grid expansion, which will make "locked" capacities of energy systems in the Murmansk Region (Kola Nuclear Power Plant) and Siberia accessible by a wider range of consumers in the first pric- ing zone.	 creditors and rating agencies, wholesale heat, electricity, and capacity buyers, sectoral regulatory authorities, 	Implementation of programmes to im Timely repair and modernisation, upg Long-term electricity and heat supply	
	Government regulation risks		
Decisions by the government authorities to freeze or limit elec- tricity and heat tariff growth or approve tariffs below the costs incurred by our companies.		Active interaction with the Federal Ta sions, and fuel and energy committee generating facilities, to ensure approv	
Amendments to regulations governing activities of energy sector players, including the rules governing the wholesale electricity and capacity market, as well as regulations on heat supply and utilities.		Involvement in drafting of regulations tions; development of a consolidated p to wholesale market rules within NCP of this position to the authors of draft	
Risks of changes in the requirements to licensing of our compa- nies' core activities or rights to use items with limited circulation (including natural resources).	 shareholders, investors, and analysts, creditors and rating agencies, local communities (local population, civil society organisations and local authorities), wholesale heat, electricity, and capacity buyers, including guaranteeing suppliers and major industrial consumers, Government of the Russian Federation and sectoral regulatory authorities, environmental organisations, goods and service suppliers, employees and trade unions 		

Stakeholder Relations

Measures taken ounterparty risk analysis system. by counterparties.

rol of this risk. Nevertheless, we take it into account sion making.

G4-EC2

improve operating efficiency. pgrading and retrofitting. evelopment.

improve operating efficiency. pgrading and retrofitting. oly agreements.

Tariff Service of Russia, regional energy commistees in regions and cities, where our companies have roval of reasonable tariffs

ns and regulatory impact assessment of draft regulaed position of generating companies on amendments CP Council of Power Producers, and communication raft regulations.

ase of changes in licensing requirements, OAO OGKaintain current or obtain new licenses and will also gn its activity with the new licensing requirements.



Risks	Affected stakeholders	Ν	
Risks of changes in Russian legislation, specifically in tax and civil laws.	 shareholders, investors, and analysts, creditors and rating agencies, local communities (local population, civil society organisations and local authorities), wholesale heat, electricity, and capacity buyers, including guaranteeing suppliers and major industrial consumers, Government of the Russian Federation and sectoral regulatory authorities, environmental organisations, goods and service suppliers, employees and trade unions. 	Timely review of changes in taxation porate procedures and processes.	
	Risks during implementation of investment projects		
 Risks of financial and reputational losses during investment project implementation: shortage of funds to ensure full project financing, project implementation delays and related sanctions imposed on the companies in accordance with the CSA terms and conditions, unexpected increase in costs and deterioration of the approved project parameters, compliance of the projects implemented with the standards and requirements of regulatory authorities. 	ers and major industrial consumers, • Government of the Russian Federation and sectoral regulators, • environmental organisations, • goods and service suppliers,	Selection of sources of finance for inv Improvement of organisation and sup ment project implementation. Tough penalties for a failure to me rated in agreements with suppliers an Detailed designing of technical sol	
	Risks related to financial markets		
Interest risk.	 shareholders, investors, creditors, goods and service suppliers. 	Raising of short- and long-term loar value. Issue of bonds subject to a favourable	
 Inflation: decreased real value of receivables in case of deferred or de- layed payments, increased interest payable, increased cost of goods and services purchased, decreased real value of funds raised to implement an investment programme. 	shareholders, investors,	Efforts to ensure approval of reasons ment limitations. Internal cost reduction.	
Foreign exchange risk.	creditors and rating agencies,goods and service suppliers.	Maintaining an open currency positio Revision of plans for purchasing impo	
Risk of outflow of foreign speculative capital in case of an un- stable political and economic situation, market downturns or eco- nomic development deceleration.		Our companies are not in full control increase shareholder value of our con	

Measures taken

on and legislation, and respective adjustment of cor-

investment programmes. supervision of work by everyone engaged in invest-

meet critical investment project milestones incorpoand contractors. solutions to be used.

pans subject to optimal loan portfolio structure and

able market situation. onable tariffs for the companies, subject to govern-

tion as minimized as possible. nported goods in foreign currencies.

rol of this risk. However, we take proactive steps to companies and ensure stable share prices.



Risks	Affected stakeholders	Μ
	Environmental risks	
Risk of environmental damage or pollution with subsequent civil liability and the need to take steps to rectify such damage.	 shareholders, investors, creditors and rating agencies, local communities (local population, civil society organisations and local authorities), sectoral regulatory authorities, environmental organisations. 	Control of activities to ensure complia standards. Employee training to respond to any age at generating facility sites, includi EMERCOM of Russia, ambulance serv Asset upgrading and retrofitting, and p mental impact during normal operatio Environmental liability insurance.
	Social risks	
Risk of terrorist attacks at our generating facilities.	 shareholders, investors, creditors, local communities (local population, civil society organisations and local authorities), Government of the Russian Federation, environmental organisations, employees and trade unions. 	Counter-terrorism activities in accorda Property and personnel insurance.
Risks connected with production failures and accidents caused by human error.	 shareholders, investors, and analysts, creditors and rating agencies, local communities (local population, civil society organisations and local authorities), customers (wholesale heat, electricity, and capacity buyers, including guaranteeing suppliers and major industrial consumers), Government of the Russian Federation and sectoral regulatory authorities, environmental organisations, employees and trade unions. 	Commercial insurance of property, civ hydraulic facilities, vehicles, etc. Careful personnel selection against the Personnel briefing, training, and devel Control of compliance with safety rule
Corruption risks and risks of conflict of interests.	 Goods and service suppliers, Employees and trade unions. 	Internal control to ensure no conflict ing, and recruitment. Implementation of the Code of Corpora roll-out across all companies of Gazpr Establishment and operation of the Energoholding.

Stakeholder Relations

Measures taken

liance with Russian and international environmental

ny emergency that can cause environmental damuding joint exercises with the Federal Fire Service of ervice, and special rescue teams.

d production process adjustment to reduce environtion.

rdance with Russian statutory requirements.

civil liability of owners of hazardous production and

the required set of qualifications. velopment (including special simulator training). ules and work discipline.

ct of interests arises during procurement, contract-

orate Ethics by OOO Gazprom Energoholding, and its zprom Energoholding Group. the Corporate Ethics Commission by OOO Gazprom



Economic Sustainability

Management's approach to ensure economic sustainability within the organisation and investment de

Since our generating companies are main heat Fconomic effect of cost ontimisation and financial performance improvement programmes on EBITDA of our generating companies and electricity suppliers to both households and industrial enterprises in the regions where they operate, their economic sustainability affects not only their shareholders, investors, creditors, suppliers and employees. Economic sustainability of our companies has an important social effect on all heat and electricity consumers.

To ensure economic sustainability of our generating companies, we implement programmes aimed at streamlining costs and improving financial performance:

- Lean Production programme,
- Personnel cost optimisation,
- Relatively fixed costs optimisation,
- Upgrading and retrofitting programme optimisation,
- Repair and capex programmes optimisation,
- Shareholder value increase programme.

Our key objectives include optimisation of all cost items (variable, relatively fixed, capex) and improvement of asset performance. The cumulative effect of such programmes on EBITDA of the generating companies totalled RUB 4.5 billion in 2012 and RUB 4.1 billion in 2013.

For the first time ever, we tested the globally recognized lean production scheme at OAO Mosenergo. To adapt foreign experience to the specifics of our companies and incorporate it locally, we developed the Lean Production programme in cooperation with McKinsey & Company 's consultants. The programme covered various aspects of the Company's operation, from the organisational structure of its production divisions and HR policy to procurement, and we continue its deployment and development. Currently, OAO TGC-1 is implementing such programme at its generating sites.

	EBITDA increase, RUB billion	The key effect was driven by the following activiti
		2012.
OAO Mosenergo	0.7	 Lean Production programme; Headcount optimisation; SAP deployment; Reduction of prices through tenders.
OAO TGC-1	1.3	 Shareholder value increase programme (cost optimisation, lean production, disposal of non-cole CSA investment programme optimisation; Automatic commercial electricity metering system; Retrofitting programme curtailment.
0A0 0GK-2	2.5	 Synergy through consolidation of OGK-2 and OGK-6; Cost reduction plan; Centralised coal procurement, service outsourcing; Headcount and transportation cost reduction.
		2013
OAO Mosenergo	1.5	 TPP-28 shut-down (savings on salaries, contributions to extra-budgetary funds, repair costs a load shift to TPP-21); Road transportation and vehicle-related cost optimisation; Reduction of costs related to materials, repair and operation, security, fire safety (abandonmer Activities to improve investment efficiency; Disposal of non-core assets.
OAO TGC-1	1.8	 Reduction of excessive downtime during overhaul, intermediate or current repair; Procurement system optimisation; Reduction of production costs connected with repair of equipment, buildings and structures, as wel Non-production cost reduction (travel expenses, subscription expenses, cleaning, IT services, Sales efficiency improvement; Inventory stock reduction at the warehouses of OAO TGC-1 and centralisation of warehousing Disposal of non-core assets.
0A0 0GK-2	0.8	 Organisational structure unification and headcount optimisation, variable salary reduction; Reduction of insurance contributions to extra-budgetary funds; Fuel balance optimisation and improvement of process fuel procurement efficiency; Savings during procurements; Non-production cost reduction (travel expenses, telephone expenses, IT services); Improvement of efficiency of sales and implementation of energy security enhancement plans justment, including lower limit reduction to 105 MW and upper limit increase to 220 MW for the Disposal of non-core assets.

Economic Sustainability

ecision-making	G4-DMA
ities	
-core assets);	
s and fuel consumption due to cost reduction after	

ent of fire stations), and insurance;

ell as expenses for water supply, consumables, etc., , rent, insurance, advertising and marketing);

g facilities at the structural divisions;

ns (inter alia, through controlling power range adhe power generating units of Pskovskaya GRES);



According to GRI 4.0 methodology, economic value distributed includes the following components:

• operating costs - amounts paid to counterparties for materials, product components, equipment and services, or as lease fees, license fees, commission, royalty or payments made to contract workers, etc;

 payroll and other payments and benefits – payroll, payments to the government authorities on behalf of employees (taxes, charges, contributions to the unemployment insurance fund), as well as pension and insurance contributions, employee healthcare costs, severance payments, and other forms of employee support;

 payments to providers of capital – dividends to shareholders of all classes and interest paid to creditors. Since our companies' shareholders include federal territories and municipalities, the amount payable to them was reflected in the "budget payments" item;

 budget payments – all taxes payable by the organisation, except for deferred taxes. Since our companies' shareholders include federal territories and municipalities, this amount also includes dividends payable to them;

 community investments – donations to charities and non-governmental organisations or research institutions, costs incurred to maintain public infrastructure, and direct financing of social programmes, cultural and awareness raising events.

companies is disclosed in the Sustainability on the official websites of our generating Report in accordance with the GRI 4.0 meth- companies: odology. All financials presented in this re- • OAO Mosenergo – http://www.mosenergo. port are based on the audited consolidated financial statements of OAO Mosenergo, OAO TGC-1 and OAO OGK-2 prepared in accordance with the International Financial Reporting Standards (IFRS). Our financial and

Financial performance of our generating accounting statements are further disclosed

- ru/catalog/281.aspx
- OAO TGC-1 http://www.tgc1.ru/ir/reports/
- OAO OGK-2 http://www.ogk2.ru/rus/si/ finances/

Financial and economic performance

RUB million	Mosenergo		TGC-1		OGK-2	
	2012	2013	2012	2013	2012	2013
Net sales	157,139	156,663	62,168	69,853	104,213	111,976
Income from financial investments	1,608	614	191	188	122	339
Income from asset disposals	1,249	554	672	10	13	22
Direct economic value generated	159,996	157,831	63,031	70,051	104,348	112,337

RUB million	Mosenergo		TGC-1		OGK-2	
	2012	2013	2012	2013	2012	2013
operating expenses	101,499	107,449	40,762	43,879	78,831	85,902
payroll and other pay- ments and benefits	8,594	9,902	6,544	6,794	7,012	7,371
payments to providers of capital	1,931	3,591	2,014	2,552	2,220	1,823
budget payments	3,668	2,609	992	1,042	3,311	3,079
community invest- ments	-	-	20	18	5	9
Economic value dis- tributed	115,692	123,551	50,332	54,285	91,379	98,184

RUB million	Mosenergo		TGC-1		OGK-2	
	2012	2013	2012	2013	2012	2013
Direct economic value generated	159,996	157,831	63,031	70,051	104,348	112,337
Economic value dis- tributed	115,692	123,551	50,332	54,285	91,379	98,184
Economic value re- tained	44,304	34,280	12,699	15,766	12,969	14,153

Economic Sustainability

G4-EC1

GRI According to 4.0 methodology, direct economic value generated includes the following components:

• net sales, i.e. gross sales less returns, discounts and write-offs;

 income from direct investments. i.e. proceeds in the form of interest on financial loans, dividends on shares, royalty or direct income from the use of organisation's assets (e.g., property lease);

• income from disposal of assets, i.e. proceeds from disposal of tangible or intangible assets.

G4-EC7

Based on GRI 4.0 methodology. economic value retained is calculated as the difference between direct economic value generated and economic value distributed.



In addition to external audit, the financial performance of our generating companies is also subject to internal controls of OAO

Gazprom. Internal controls are essential to protect the interests of shareholders and investors.



Fig. 19. Internal controls for financial performance of Gazprom Energoholding Group's generating companies

In their work, the employees of internal audit divisions at Gazprom Energoholding Group's companies are guided by the Code of Professional Ethics of the Internal Auditor. Although the internal audit rules and mechanisms used at our companies are rather efficient, we improve them continuously. New revisions of the core documents were developed in 2013, based on OAO Gazprom's

common internal control and audit standards, to improve efficiency of the internal audit departments at Gazprom Energoholding Group's companies.

Audit commissions were set up at Gazprom Energoholding Group's generating companies to oversee preparation of accurate financial and accounting statements.

Increased demand from private, commercial, institutional, and industrial consumers

The demand for electricity in Russia is driven by economic growth and development of regional energy saving programmes. Upon request of the System Operator, our generating companies can supply electricity and capacity to additional consumers within their operating real estate, and industrial facilities. Currently, capacity. new residential quarters are actively devel-The demand for heat mainly depends on oped in the regions where our generating weather conditions, efficiency of energy savfacilities operate. Subject to their installed caing measures, as well as on the scale of conpacity, our companies are also ready to satisfy struction of apartment buildings, commercial the demand for heat from such consumers.

OAO Mosenergo considers penetration to new markets in new cities being built close to Moscow and within the New Moscow area as a way to increase its heat sales.

In January 2013, an agreement was made to lease the heat supply infrastructure in the Khimki city district until 2038. This will make it possible to ensure uninterrupted heat supply to the city district consumers from Mosenergo's TPP-21 located in the north of the capital and increase heat output in the combined operation mode. Heat load of 405 Gcal/h in Khimki and 200 Gcal/h in Mytishchi is expected to be transferred to Mosenergo's TPP-21 and TPP-27 by 2025.

Medium- and low-capacity co-generation is to be launched in the New Moscow area. Facilities can be joined with power substations, thus creating unified energy supply facilities, the so-called "energy complexes" that will also be able to generate cold (trigeneration), if necessary. 10 energy complexes are expected to be developed with a total output of 1,446 MW of electricity and 2,318 Gcal/h of heat. These energy complexes are: Kommunarka, Vatutinki, Kokoshkino, Moskovsky, Mosrentgen, Novofedorovskoye, Pervomayskoye, Troitsk, Voronovo, and Rublevo-Arkhangelskoye.

Estimated total electricity demand in the unified energy system (UES) of Russia is expected to reach 1,151.0 billion kWh by 2019, which is 13.2% higher than electricity consumption in 2012 (absolute growth of 134.5 billion kWh), with average annual growth over the period of 1.79%. The highest electricity demand growth rates across the UES of Russia are expected in 2014-2017 driven by the planned extension and retrofitting of production facilities at the existing sites and expected commissioning of new production facilities at major processing enterprises. Lower electricity consumption growth rates after 2017 are due to the expected upgrade of industrial production, mostly energyintensive metallurgical industry, and due to accelerated development of energy-saving technology.

Master plan of electric energy facilities in the Russian Federation until 2030

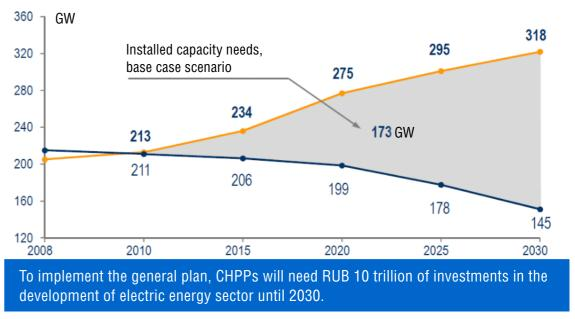


Fig. 20. Master plan of electric energy facilities location in the Russian Federation until 2030

Economic Sustainability



EU10 G4-DMA (ранее EU47)

In our assessment of the future structure, heat generation and consumption until 2030, we were guided by the Energy Strategy of Russia for the period up to 2030. It takes into account deurbanisation that has already started, including relocation of industrial production sites outside of cities and rapid development of detached houses (52-55% of all housing commissioned), where heat will be supplied mainly from autonomous sources. The main growth of heat generation in the

centralised heat supply systems at combined heat power plants can be achieved by shifting heat loads of boiler houses (generation by CHPs will increase from 44% to 49–50%). In addition, it will increase the use of waste-heat utilization plants and renewable heat sources using geothermal and solar energy, and biomass. As a result, the share of heat generated by some boiler houses in the centralised heat supply system will decrease from 49% to 40%.

In line with resolution of Gazprom's Board of Directors, in 2012-2013 we analysed European and Asian electricity markets. In cooperation with external advisers from Booz & Company and Boston Consulting Group we surveyed key countries in this region in terms of prospects of development of their electricity markets and their appeal for Gazprom Group. Detailed analysis captured European and Asian countries including the markets of China, Japan, South Korea, India, Vietnam, Indonesia, and Thailand. Based on the findings, four most promising countries in the Asian region were identified for further research by Gazprom Group: Japan, China, India and Vietnam.

Based on the study and modelling of the markets in the selected countries, conclusions were made that, notwithstanding currently low margins and lack of transparent mechanisms to encourage gas generation in the target countries, gasfuelled electricity generation has a huge potential in the future. Therefore, Gazprom Group will continue the ongoing monitoring of Asian electricity markets to find promising projects.

General analysis of all European electricity markets showed that a small growth of gas generation is expected over the next 20 years in a difficult market environment. Based on the study, four most promising countries were identified for consideration by Gazprom Group, including Germany, United Kingdom, Turkey and Serbia.

Based on that work, a conclusion can be made that additional monitoring of the situation around gas generation in Europe is needed to see whether conditions will arise to ensure payback of such projects. At the same time there are certain individual projects that may potentially be of interest for Gazprom Group to create additional synergy.

Decommissioning of inefficient facilities

Decommissioning of inefficient generation equipment, MW

Power plant	Equipment	Deco	ommissioned	
		2012	2013	
			Mosen	ergo
HPP-1	Turbine Generator (TG) of Unit No. 26, 27, 28, 29, 30, 31	-	-	76 MW
	TG of Unit No. 7F	_	-	10 MW
TPP-12	TG of Unit No. 1F	_	6 MW	_
	TG of Unit No. 2F	_	6 MW	_
TPP-16	TG of Unit No. 1, 2, 3, 4	_	-	130 MW
TPP-20	TG of Unit No. 1, 2, 3	_	-	90 MW
TPP-28	TG of Unit No. 1	_	25 MW	-
			TGC	-1
Dubrovskaya CHP	TG-1	50 MW		_
	TG-2	-	50 MW	_
Pervomayskaya CHP	TG-1, 2, 7	110 MW	-	-
	TG-3, 4, 5	_	-	164 MW
Avtovskaya CHP	TG-1, 2, 3, 4, 5	-	_	124 MW (provide replacement heat
Vyborgskaya CHP	TG-1	_	27.5 MW	
	TG-2	_	-	27.5 MW (provide
Apatitskaya CHP	TG-2, 5	-	57 MW	_
Tsentralnaya CHP	TG-1 of ES-2	_	-	20.5 MW
	TG-1 of ES-3	-	-	2 MW
	TG-2, 5 of ES-2	_	-	53 MW (provided th
			OGK	-2
Novocherkasskaya GRES	TG No. 8	264 MW	_	-
Troitskaya GRES	TG No. 9	_	485 MW	_
	TG No. 1, 2, 3.	-	_	255 MW (after re kaya GRES, from
	TG No. 7	-	-	278 MW (documen
Kirishskaya GRES	TG No. 6	-	40 MW Decom- missioned for mothballing	·
Serovskaya GRES	TG No. 1–8	-	_	538 MW (provid commissioned)
Krasnoyarskaya GRES-2	TG No. 5	-	-	50 MW (from 01

Economic Sustainability

To be decommissioned 2014-2017

G4-DMA (ранее EU9)

ed that the capacity delivery system is retrofitted and t generation capacity is commissioned)

led that 1st stage 35/6 kW substation is retrofitted)

hat replacement heat generation capacity is commissioned)

retrofitting of the thermal power facilities at Troitsn 01 January 2017) nts submitted for decommissioning from 01 January 2015)

ded that replacement heat generation capacity is

January 2016)





Fig. 21. TPP-16: Disassembly of Cooling Tower No. 2

Not all generation facilities that are inefficient in the owner's view can approved by the System Operator for decommissioning due to the risk of shortages in electricity or heat supply to retail consumers. The owner must file an application with the System Operator to decommission the facility under its dispatch control. The System Operator considers the application, decides whether to approve or reject it, notifies the applicant about its decision, and then submits its opinion to the Russian Ministry of Energy. Where the System Operator decides to reject a decommissioning application, the relevant generation facility should operate in the capacity market as a "forced generator" and should be treated on special terms in the **CCO** procedure.

Our generating companies implement a large-scale investment programme that provides for greenfield construction of new facilities and retrofitting or technical re-equipment of existing generation and auxiliary facilities. Our investment efforts primarily focus on increasing the shareholder value and enhancing the equity stories of Gazprom Energoholding's generating companies; ensuring reliable uninterrupted electricity and heat supply to consumers, and mitigating the adverse environmental impacts by our power plants. The investment programme of Gazprom Energoholding's generating companies provides for five core project categories:

• Mandatory investment projects (e.g. projects under Capacity Supply Agreements (CSA) that are mandatory for implementation according to statutory requirements or requirements of supervisory authorities;

• Other strategic projects: related to the overall business growth of generating companies, e.g. construction of new units (initiated by the company's top management and assessed based on a business plan).

• Efficiency enhancement projects: designed to additionally increase income or reduce operating expenses and unrelated to capacity

Infrastructure investment projects

additions (assessed against a business plan and technical criteria).

• Reliability enhancement projects: aimed at ensuring a smooth operating process by replacing worn-out equipment (triggered by the breakdown risk level and assessed against specific criteria depending on the equipment type).

• Social and administrative projects: unrelated to core operations (triggered by and assessed against qualitative criteria).

Investment projects for the construction of generation facilities under Capacity Supply Agreements (CSA) are implemented by Gazprom Group's generating companies pursuant to Instruction No. 1334-r On Approval of the List of Generating Facilities That Will Be Used to Supply Capacity under Capacity Supply Agreements of 11 August 2010. The responsibility for implementing these projects is assigned to the following generating companies of Gazprom Group: OAO OGK-2, OAO Mosenergo, OAO TGC-1.

On 01 January 2010, Gazprom Group's generating companies signed Agency Agreements that, on the one hand, guarantee payback from CSA investment projects, and, on the other, impose fines on the generating companies for delays in commissioning generating facilities (up to 25% of the investment project costs).



Fig. 22. TPP-16

The total commitment by Gazprom Energoholding's generating companies to commission generating facilities under their obligations to supply capacity to the wholesale market (the "CSA") between 2008 and 2017 is 8.9 GW, or 29.7% of the combined CSA commitments nation-wide. This implies that Gazprom Energoholding is the largest investor in the Russian electricity sector.

Economic Sustainability

G4-EC7 EU10

OOO Lukoil – Stavropolenergo, OAO E.ON –Russia and OAO Mosenergo made it to the top three generating companies of Q1 2012 in the quarterly rating by Nonprofit Partnership Market Council. The rating is built based on companies' achievements in financing their mandatory investment programmes under CSA. Apart from quarterly data, it also factors in targets through 2017.



Capacity commissioning in the wholesale electricity	and capacity market, MW (CSA capacity growth).
---	--

Damanalant	En innert	Commi	ssioned	To be decommissioned
Power plant	Equipment	2012	2013	2014-2017
	Mosenergo			
TPP-9	GTE-65 of Unit No. 1	_	_	64.8
TPP-12	CCGT-220 of Unit No. 1	-	-	220
TPP-16	CCGT-420 of Unit No. 8	-	-	420
TPP-20	CCGT-420 of Unit No. 11	_	_	420
	TGC-1			
Pervomayskaya CHP	Unit No. 2	180	_	-
Svetogorskaya HPP of the Vuoksa HPP Cascade	Unit No. 4	30.5	-	-
	Unit No. 2	-	30.5	-
Pravoberezhnaya CHP		-	463	-
Lesogorskaya HPP of the Vuoksa HPP Cascade	Unit No. 3	_	29.5	-
Tsentralnaya CHP	Facility No. 13, 14 (GTU–CHP, ES–1	_	_	100
	OGK-2			
Kirishskaya GRES	CCGT-800	540	_	-
Adlerskaya TPP	2*CCGT-180	360	_	-
Troitskaya GRES	STU-660	_	-	660
Serovskaya GRES	2*CCGT-420	_	-	840
Novocherkasskaya GRES	STU-330	_	_	330
	Retrofitting of Unit No. 7	36	_	-
Ryazanskaya GRES	CCGT-330	_	-	60
Cherepovetskaya GRES	CCGT-420	_	_	420




Fig. 23. Concreting of a cooling tower building at Troitskaya GRES

Most generating facilities are built using Combined Cycle Gas Turbine (CCGT) technology solutions. CCGT units offer a higher efficiency ratio (c. 58% on average) as compared to gas turbine units (c. 35% on average), resulting in lower specific operating expenses. CCGT is one of the greenest technologies to date. This is mostly due to a higher efficiency ratio, which reduces emissions, and to the use of natural gas as fuel, 70% financed;

which results in fewer emissions than fuel oil • For OAO TGC-1: RUB 71,625.1 million or or coal.

The total cost to implement all CSA projects of Gazprom Energoholding Group's generating companies is c. RUB 405 billion, including RUB 314,734.6 million (or 78% of the total cost of the facilities including VAT) already used as of 31 December 2013, including:

• For OAO OGK-2: RUB 131,148.0 million or

85% financed; and

• For OAO Mosenergo: RUB 111,961.43 million or 84% financed.

The budgeted allocations to finance Gazprom Group's investment programme for 2014–2016 amount to RUB 150.5 billion. For the above period, capex is expected to reach RUB 142 billion.

We are closely following the situation in regional energy markets across Russia. After we meet our obligations under the mandatory investment programme, we intend to continue the construction of new facilities, primarily in regions with low electricity supply. For us, the key criterion for making a decision to launch an investment project will be achieving returns at the level not lower than our returns on CSA projects. In particular, one of such projects is a boiler facility to be commissioned in Saint Petersburg as outdated facilities at Pervomayskaya CHP are shut down. The internal rate of return for the project is expected to be 24%.

Economic Sustainability



Facility upgrade projects are another promising investment area for us. We see these projects as a good alternative to greenfield projects in terms of both cost and efficiency. On average, generation upgrade projects, including advanced upgrade tation, however, requires incentives from projects where power plants switch from surface condensers to CCGT units, lead to ity similar to CSA.

an increase in capacity comparable to that offered by greenfield construction, while offering 30% to 80% lower costs and 1.5-2 times shorter timelines, depending on the upgrade level. Their large-scale implementhe Government, e.g. introduction of a facil-

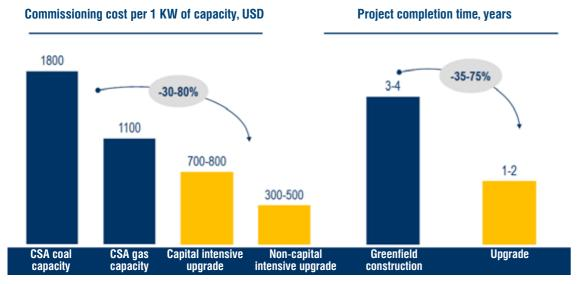


Fig. 24. Comparative cost of implementation of investment projects in the electricity sector

In addition to construction projects and advanced upgrades to its facilities, Gazprom Energoholding pays much attention to maintaining the quality and technologies of facili-

ties it operates at advanced level. Our generating companies carry out repair, technical re-equipment and upgrade projects for their facilities on a regular basis



Fig. 25. Installation of Hydropower Unit No. 3 at Lesogorskaya HPP

When assessing the condition of equipment or making decisions to launch or prioritise certain activities, we are guided by such principles as safety, reliability and achievability of technical and efficiency performance targets. Despite the programmes run by our companies to achieve overall cost reduction, the total amount of funds allocated annually by our generating companies for repair, technical re-equipment and upgrade projects stays unchanged. We seek to increase the efficiency of these investments by redistributing the funds towards the projects that offer the greatest benefits in terms of efficiency and technology at the lowest cost.



Fig. 26. Installation of a rotor of a Hydropower Unit at Lesogorskaya HPP

Economic Sustainability



Repairs are carried out at our power plants in line with the Equipment Repair Schedule that is subject to sign-off by the System Operator and annual approvals. Technical re-equipment and retrofitting are carried according to the Rules for Implementation of the Programme for Technical Re-equipment and Retrofitting.

OGK-2 Mosenergo and operate an automated system for management, monitoring and control of the technical condition of facilities, and of all activities related to the implementation of greenfield construction, technical re-equipment, retrofitting or repair projects using a SAP-based EIMSGC¹⁸ system. This system operates from three specialised modules: Investment Management (IM), Project System (PS) and Plant Maintenance (PM)¹⁹. The modules use a monthly updated corporate data warehouse and allow our generating companies to track and analyse progress in the implementation of greenfield construction investment projects (IM and PS), and plant maintenance projects (PM). The system facilitates prompt on-line management decision making.

The electricity sector is a hi-tech intensive, rapidly growing industry. To stay competitive we, like other major players in the electricity sector, need to constantly enhance our operating efficiency and introduce innovative equipment.

Our innovation policy is aligned with the national policy on innovations that seeks to accelerate the transition of the Russian economy to innovation-driven development. We are also guided by the standards and requirements set out in the following documents:

• The General Location Scheme of Electric Utility Facilities in Russia until 2020 including outlook until 2030 (approved by the Government of the Russian Federation, Minutes of Meeting of the Government of the Russia No. 24 of 03 June 2010).

ment Council (RSC). Today, it operates as • Power Engineering Development Strategy of the Russian Federation for 2010–2020 ina deliberative body seeking to increase the cluding outlook until 2030 (draft). efficiency of research, development and Russia's Energy Strategy to 2030. operating activities of the Company and Key Provisions (Concept) of the Technical energy assets of Gazprom Energoholding's Policy in the Electricity Sector of Russia until generating companies.

2030 (RAO UES of Russia, 2008).

In July 2009, 000 Gazprom Energoholding set up a Research and Develop-



Fig. 27. Process equipment TPP-26

potential areas in R&D and innovation policies of Gazprom Energoholding's generating companies to increase their operating efficiency and upgrade their process capacities. Key functions of the RSC are as follows:

• review strategic decisions on technical and innovative development before they are taken;

• prepare a list of developed solutions recommended for roll-out across generating companies of Gazprom Energoholding;

The RSC determines priority and high • evaluate research and development (R&D) projects, plans and programmes and the results of their implementation in generating companies of Gazprom Energoholding;

> • examine invitations to participate in federal, intergovernmental and sectoral R&D programmes;

Development of Gazprom Energoholding's Generating Companies serves as the high performance equipment; key guidance for drafting and implementing R&D policies by our companies. The

optimising the operating and process capa- and bilities of our power plants. To achieve this following areas:

 minimise specific fuel consumption for tion costs. The Concept of Technical Policy and electricity and heat generation by implementing leading-edge technologies and advanced

> • streamline plant repair and maintenance at power plants;

18 Enterprise Information Management System for Generating Companies

Economic Sustainability

R&D for more reliable energy supply and sustainable business growth





document sets out the key objective of our • ensure compliance with environmental technical policy, i.e. make our companies requirements in line with the internationmore competitive in the energy market by al commitments and national standards;

 increase the level of electricity and goal, our R&D efforts are focused on the heat generation automation to reduce process management costs and produc-



G4-DMA (ранее EU8)

These activities in Gazprom Energoholding's generating companies are led by the Technical Expert Council (TEC), a specialised coordinating and deliberative body. We closely cooperate on innovative technologies in the electricity sector and production of advanced energy equipment with National Research University Moscow Power Engineering Institute, Bauman Moscow State Technical University, Lomonosov Moscow State University Urals Turbine Works and All-Russia Thermal Engineering Institute (VTI).

at Kirishskaya GRES based on CCGT-800 technology is one example of large-scale innovation projects that we have implemented. Though still unique, this project can be rolled out as a ready-made solution across all Russian power plants. Apart from the large scale of CCGT-800 unit at Kirishskaya GRES (800 MW, the largest heat generation plant commissioned in Russia over 30 years), this investment project is also unique from the process perspective. In fact, it was a brownfield project for an upgrade of Generation Unit No. 6 commissioned back in 1975. Two stateof-the-art gas turbines were added to the existing steam turbine to boost the unit's efficiency ratio from 38% to 55%. This project was also the first to use unique three-circuit waste-heat boilers with reheating and natural circulation functions. Another important element of the project is that the legacy equipment used in the steam turbine unit as well as the existing power plant operation system and infrastructure were kept for cost efficiency reasons, which considerably cut costs as no innovative CCGT unit was needed. Such a large-scale upgrade of a generation unit was the first in the history of the Russian electricity sector, with many unique engineering solutions employed. Their analysis will allow us to develop unified requirements and standards for similar units.

The project for the construction of the CCGT-800 unit at Kirishskaya GRES was assigned the status of "innovative" by a joint meeting of the Scientific and Technical Board of Nonprofit Partnership Scientific and Technical Council of the Unified Energy System and the Scientific Council of the Russian Academy of Sciences for Reliability and Safety of Large Energy Systems. This The project for an upgrade of K-300 unit status implies further testing of engineering solutions designed to improve the cycle arrangement and operating conditions of the generation unit, with relevant preferences granted by Nonprofit Partnership Trading System Administrator and Nonprofit Partnership Market Council for the operation in the Wholesale Electricity and Capacity Market. The Scientific and Technical Council of the Unified Energy System and the Scientific Council of the Russian Academy of Sciences for Reliability and Safety of Large Energy Systems recommended that the Russian Ministry of Energy, Ministry of Industry and Trade, and the Ministry of Economic Development include the construction of the 800 MW CCGT based on the existing K-300 gas turbine at Kirishskaya GRES, a branch of OAO OGK-2, in the list of innovative projects with government support.

> Another example of an innovative solution successfully implemented at our power plants is the construction of Russia's first 330 MW carbon block with a circulating fluidized-bed (CFB) at Novocherkasskaya GRES. The project at Novocherkasskaya GRES is the most powerful unit in Russia that uses this technology.

We also consider as innovative the project for an upgrade of electric grid equipment and construction of new CCGT units with a combined capacity of 100 MW at Tsentralnava CHP in Saint Petersburg. This project is unique in that this Russia's oldest power plant will be upgraded without interrupting its operation, since it is critical for uninterrupted energy supply to central districts of Saint Petersburg. The implementation of this project is further complicated not only by Tsentralnaya CHP being surrounded by historical buildings, but also by the fact that it marked its 115th anniversary in 2012, and, accordingly, required restoration as part of the upgrade project.

In pursuing our innovation policy, we are constantly facing a number of challenges and obstacles that are beyond our control. In particular, Russia does not produce enough gas turbine equipment to meet the needs of our companies in building new and upgrading existing facilities. Moreover, Russia-made equipment is significantly inferior to the best foreign equipment in its class in terms of energy efficiency and reliability. On the other hand, where foreign equipment is used, its certification to outdated Russian standards takes much time and significantly impedes the process.

Introduction and adaptation of innovative technologies and equipment at power plants requires thorough preparation and carries considerable inherent risks. The initial operation period of the first newly commissioned commercial equipment units reveals design errors and structural drawbacks. We have repeatedly encountered such situations. As a rule, we ensure prompt resolution of discovered problems. In some cases, however, the outcome of



Fig. 28. Kirishskaya GRES



Fig. 29. CCGT-800 at Kirishskaya GRES

innovations may fall short of our expe tations. For example, in 2010, we add a GTE-110 (110 MW) gas turbine at F azanskaya GRES to an existing 310 M generation unit operating on a waste heat recovery basis. In this project, we were unable to offset all upgrade costs with the ca-

Economic Sustainability

ec-	pacity tariff. The situation was aggravated
ded	by frequent failures of the new equipment
Ry-	(58 shutdowns in 2010) and a marginal de-
ММ	crease in fuel rate – by just 1.6%.
o o t	



Government support received by the Company over the reporting period

The government directly holds a stake in the share capital of each generating company of Gazprom Energoholding (including via federal and municipal entities).

Government's direct interest in the company's share capital, %

	2012	2013
Mosenergo	26.45	26.45
TGC-1	0.0036664371	0.0036664371
OGK-2	0.006148	0.00330220

The total amount of government support received by our companies over the reporting period (2012–2013) in millions of roubles was as follows:

	2012	2013
Mosenergo	644	614
TGC-1 (subsidies to OAO Murmanskaya CHP)	316	437

0GK-2

OAO OGK-2 did not receive any government support in 2012–2013.

Government support to OAO Mosenergo mostly includes subsidies resulting from reimbursement for the difference in tariffs for the heat supplied to the city's residents. The Government of Moscow pays OAO Mosenergo to cover the difference between the tariff for heat consumption by the city's residents and the company's tariffs. Thus,

in fact, this subsidy is redistributed government support to Moscow residents rather
 than to OAO Mosenergo.
 OAO TGC-2 does not receive any government subsidies. Subsidies, however, are
 Murmansk Region of 11 December 2007, OAO Murmanskaya CHP receives subsidies from the budget of the Murmansk Region to compensate for lost income due to supply of heat at tariffs that do not cover costs.

OAO TGC-2 does not receive any government subsidies. Subsidies, however, are granted to its subsidiary, OAO Murmanskaya CHP. Under Murmansk Region Law No. 919-01 On the Budgeting Process in the



Fig. 30. TPP-27

Economic Sustainability

- OAO OGK-2 does not receive any govern*w* ment subsidies.



G4-EC4

Environmental Sustainability

Management's approach to environmental aspects of the Company's activities

Year 2013 was officially announced the Environment Year in Russia.

As the largest holding company combining Russian generating companies, Gazprom Energoholding fully understands its environmental responsibility towards present and future generations and views environmental sustainability and measures minimising the environmental impacts of its power plants as its top priority.

The main impacts of our generation facilities that can affect the environment and health of our employees and local residents living in the immediate vicinity include:

- emissions of greenhouse gases (GHG) and located. other pollutants,
- water discharge into water bodies, including bottom ash,
- waste disposal,
- use of natural resources (fuel, water and land resources).
- acoustic noise, and
- vibration.

Both in making all strategic decisions and in our day-to-day operations we are guided by Russian environmental laws and regulations. In fact, we go beyond simply maintaining our environmental performance within the requirements of the limits prescribed by a healthy environment, environmental authorities. We constantly • prioritise environmental safety as an eleseek to reduce the man-made impact on the environment caused by the operation of our • assume responsibility for environmental

that by using natural resources as sustainably as possible and by implementing energy saving technologies we greatly contribute to our • using natural and energy resources in a operating efficiency and competitiveness in the energy sector, and in the longer run these factors may become essential for dynamic and sustainable development of our companies.

While developing and improving measures to protect the environment against the negative impacts of our operations, we proactively cooperate with environmental regulators, with research and educational institutions working on environmental safety, and with specialised NGOs and local communities in the areas where our power plants are

The environmental policy of Gazprom by government authorities, Energoholding's generating companies is in line with OAO Gazprom's environmental policy and the concept of its technical policy and was approved by the Board of Directors of each generating company. Our environmental policy is a priority for us and is communicated to every employee across our generating companies. The key principles of the environmental policy of Gazprom Energoholding's generating companies are as follows:

- recognise the constitutional human right to of our generating companies, and
- ment of national security,

generating companies. We are also confident protection in developing electric utilities in the regions where our companies' generating facilities operate,

> sustainable way in generating and transmitting electricity and heat.

- support research on environmental protection in the electricity sector,
- implement only science-based measures and prioritise the best existing technologies to minimise environmental impacts of our generation facilities,
- factor in potential environmental risks when taking strategic, management or investment decisions.
- operate in the territories and water bodies of high environmental importance only in exceptional cases subject to specific decisions
- minimise waste and comply with environmental standards for storage and disposal,
- prioritising preventive measures over response to adverse environmental impact,
- maintain open access to environmental information and in case of emergencies immediately inform all stakeholders on their environmental implications and response.
- provide open access to the results of environmental monitoring of operating branches
- improve the system of environmental stewardship in line with the best international practices and standards.
 - The Environmental Management System



Fig. 31. Pravoberezhnaya CHP

(ESM) compliant with ISO 14001:2004 (as of OAO Mosenergo and OAO TGC-1, and in certificated by independent specialised audifive branches of OAO OGK-2: Stavropolstor firms) is the key mechanism used by our kaya GRES, Serovskaya GRES, Pskovskaya generating companies to manage environ- GRES, Surgutskaya GRES, and Troitskaya mental risks. All business units of our com-GRES. panies have been consistently implementing it since 2007.

In the reporting period (2012–2013), we completed the certification of the last business units of OAO TGC-1: Kolsky Branch in 2012, and Karelsky in 2013. The ISO 14001:2004 Environmental Management System has been put in place in all units

Environmental Sustainability

G4-DMA G4-DMA (ранее EU21)





Fig. 32. Serovskaya GRES

We prioritise projects that address several issues at a time. E.g. 660 MW coal dust generation unit No. 10 (STU-660) is being constructed at Troitskaya GRES, a branch of OAO OGK-2. Unlike other generation units, it will use higher quality Kuzbass coal as process fuel, rather than coal from the Ekibastuz coal basin in the Republic of Kazakhstan. This will cut emissions, while at same time reducing the amount of bottom ash waste intended for disposal and the specific water consumption by the branch. Moreover, this unit provides for potential dry ash (fly ash) screening, which will enable additional reduction of disposed waste by reclassifying some ash from "waste" into "product". Additionally, Generation Unit No. 10 will desulphurise emissions, which will considerably reduce the amount of sulphur in emissions.

Supervisory audits in 2013 confirmed OAO Mosenergo's compliance with ISO 14001:2004; the company was approved for certificate renewal. All branches of OAO TGC-1 have in place valid certificates and are planning to renew them later. In 2013, OAO OGK-2 suspended the implementation of the environmental management system in its branches and did not run any audit. We will maintain and expand the environmental management system in branches of OAO OGK-2 going forward, but are planning to abandon the formal certification of the system due to its high financial costs and the absence of regulatory requirements from regulatory authorities.

Our companies consistently take targeted • retrofitting of heat grids using new heat inenvironmental measures in a number of arsulation materials that more than halve heat losses to minimise thermal pollution of the eas: • construction and commissioning of high environment and ensure sustainable use of performance CCGT generation units with energy resources;

advanced low emission gas turbine combus- construction of new and retrofitting of existing treatment facilities to prevent distion chambers to reduce specific emissions of pollutants (nitrogen oxides, carbon dioxcharge of polluted waste water into surface ide, solid particles, sulphur oxide and greenwaters; safe treatment of operating waste and rehouse gases);

• retrofitting and upgrades of hydro turbine equipment using environmentally friendly and materials and construction of run-around • installation of fish protection system at systems for process water supply at power water withdrawal facilities to prevent damage plants to reduce chemical and thermal polluto fauna. tion of water bodies:



Fig. 33. Construction of a new coal dust generation unit at Troitskaya GRES

duction of waste from solid fuel combustion;



We also believe that a responsible approach to environmental issues implies that we should be as open as possible and should actively engage all stakeholders. To this end, we provide regular coverage of all issues related to the environmental impacts of our companies and measures taken by them in relevant sections of our corporate websites and work on the following issues on an ongoing basis:

• train and enhance environmental skills and awareness of employees,

• interact with federal and municipal authorities, regulating and non-governmental organisations, and with other stakeholders on environmental issues.

• inform suppliers and contractors of our environmental requirements and standards and follow up on their implementation.

prevent emergency situations with environmental implications, and

• allocate and distribute financial resources to implement our environmental policy.

In our opinion, the most notable achievements by our companies in the reporting period (2012–2013) in terms of stakeholder engagement on the environment are as follows:

OAO Mosenergo: active media coverage of environmental aspects of the company's operations, including reports by TVC TV channel on the upgrade and environmen-

tal activities in such branches as TPP-20, TPP-26, TPP-9, and TPP-27 and on energy safety measures at TPP-21; participation in the environmental award organised by the Government of Moscow in 2013 in the Best Completed Project Using Green and Energy Saving Technologies (OAO Mosenergo presented its project Implementation and Initial Operation of CCGT-420 Unit at TPP-26, a Branch of OAO Mosenergo.

OAO TGC-1: successful interaction with the Finnish and Norwegian sides on adjusting the water level and preserving the ecosystem in Lake Inari; maximum disclosure, including production of a special film, on the resumed operation of Matkozhnenskaya HPP; and an address to children and teenagers on energy, energy saving and environmental issues via the myenergy.ru web-site.

OAO OGK-2: maximum disclosure via local mass media and direct contacts with local communities on the environmental situation at Troitskaya GRES; signing of an Agreement for Environmental Cooperation with the Government of the Sverdlovsk Region.

Each generating company also drafts and implements an annual Environmental Plan to reduce the adverse environmental impacts in the areas where power plants operate and to ensure sustainable use of natural resources.

As part of the Year of Ecology announced by OAO Gazprom, OAO Mosenergo held a children's drawings competition Mosenergo Cares about the Environment, and a photo competition, Sun, Air and Water. Children who participated in the drawings competition were invited to a tour of TPP-20 and were presented with souvenirs.

Fuel use and energy efficiency

Our heat and electricity generation process predetermines our use of various fuels (gas, fuel oil and coal) as the core feedstock and our considerable water consumption for process and auxiliary purposes. All feedstock and materials used by us meet the existing national standards and do not contain polychlorinated biphenyls (PCB) or similar substances.

Energy consumption and energy efin Part 1 of Article 16 of Federal Law No. 261-FZ (for organisations that produce or ficiency management in our generating companies is in line with the requirements transport water, natural gas, heat energy, of Federal Law No. 261-FZ On Energy Savelectricity, natural gas, oil, coal, or oil proding and Enhanced Energy Efficiency as Well ucts, process natural gas or oil, or transport as Amendments to Certain Legislative Acts oil or oil products) and run energy audits of of the Russian Federation of 23 November their facilities. All our generating companies 2009. All our generating companies are in were issued energy certificates based on the compliance with the requirements set out results of the energy audits.

	Issued by	Certificate No.	Issue date
Mosenergo	000 Intekhenergo-engineering	SR0-092-2012.12-07	December 2012
TGC-1	ZAO ECM-Service	338-GPE/12	December 2011
Murmanskaya CHP	OAO A1-Energo	338-GPE/12	December 2011
OGK-2	ZAO ECM-Service	251-GPE/12	December 2011

As their principal fuel, OAO Mosenergo's power plants use gas, which counts among the most environmentally friendly fossil fuels. As compared to other fuels, gas, when burnt, generates much less air pollutants. Apart from gas, two thermal power plants in the Moscow Region (TPP-17 and TPP-22) can use solid fuels as their principal and backup fuels. Before 2005,

oil as their backup fuel. The only excepincluded both peat and coal as solid fuels, tion is Dubrovskaya CHP in the Leningrad and only coal onwards. Most power plants Region that uses coal as its backup fuel. of OAO Mosenergo use fuel oil as emer-Apatitskaya CHP also uses coal as its pringency and backup fuel. cipal fuel. OAO TGC-1 also stands apart in All CHPs of OAO TGC-1 located in Saint that its output (unlike OAO Mosenergo and Petersburg and in the Leningrad Region, OAO OGK-2) features a significant share of as well as Petrozavodskaya CHP in Karehydro generation:

the fuel mix for the Moscow Region had lia use gas as their principal fuel, and fuel

		2012		2013		
	HPP output, thou- sand MWh	Total output, thousand MWh	HPP share in output	HPP output, thou- sand MWh	Total output, thousand MWh	HPP share in output
TGC-1	13,499	30,389	44.4%	11,990	29,303	40.9%

Environmental Sustainability



G4-EN1 G4-EN3




Fig. 34. Rajakoski HPP



Fig. 35. Krasnoyarskaya GRES-2

45

The fuel mix of OAO OGK-2 includes both gas and coal. In particular, Surgutskaya GRES-1, the 2nd stage of Ryazanskaya GRES, Stavropolskaya GRES, Kirishskaya GRES, Pskovskaya GRES and Adlerskaya TPP use gas as their principal and backup fuel. Coal is the principal fuel for the 1st stage of Ryazanskaya GRES, Troitskaya GRES, and vocherkasskaya GRES, Serovskaya GRES,

Krasnoyarskaya GRES-2. Novocherkasskaya Troitskaya GRES, Krasnoyarskaya GRES-2, GRES, Cherepovetskaya GRES and Serovskaand Cherepovetskaya GRES) also can use ya GRES can use both gas and coal for heat small amounts of fuel oil as priming and and electricity generation, enabling adjuststartup fuel, and four of its stations (Ryazanments of the fuel mix to fluctuations in prices skaya GRES, Stavropolskaya GRES, Kirishsfor these fuels. kaya GRES, and Pskovskaya GRES) also use Five power plants of OAO OGK-2 (Nofuel oil as reserve fuel.

Fuel consumption:	2012	2013
	Mosenergo	
Gas, mmcm	21,514	20,555
Fuel oil, thousand tonnes	213	11
Coal, thousand tonnes	322	565
	TGC-1	
Gas, mmcm	6,398	6,307
Fuel oil, thousand tonnes	335	262
including Murmanskaya CHP	265	260
Coal, thousand tonnes	366	378
	OGK-2	
Gas, mmcm	14,673	14,118
Fuel oil, thousand tonnes	169	45
Coal, thousand tonnes	14,967	13,109

as a key driver of their sustainable development. For this reason, we enter into up sufficient stocks of backup fuels in line

We view fuel supply to our companies long-term agreements for the supply of with the orders and guidance of the Ruskey fuels in the requires amounts and build sian Ministry of Energy.

Environmental Sustainability



Fuel rate²¹:

	20	012	20)13
	Fuel rate for electricity output, g. o. e. / kWh	Fuel rate for heat output, kg / Gcal	Fuel rate for electricity output, g. o. e. / kWh	Fuel rate for heat output, kg / Gcal
Mosenergo	247.9	166.0	240.9	165.5
Gas	247.9	166.0	240.9	165.5
TGC-1	284.1	139.8	275.6	138.8
Gas	283.3	139.6	274.6	138.4
Coal	321.0	143.6	325.9	145.9
Fuel oil (OAO Murmanskaya CHP)	_	174.2	_	174.6
OGK-2	352.7	153.5	345.1	152.9
Gas	325.3	144.2	316.9	144.4
Coal	417.7	172.8	418.8	173.5
Combined fuels (gas + coal) ²²	384.8	185.7	382.5	187.2

Our generating companies fully cover their heat and electricity consumption by their own output.

Heat and electricity consumption for auxiliary purposes:

	20	12	2013			
	Electricity consumption for auxiliary purposes, billion kWh	Heat consumption for auxiliary purposes, billion Gcal	Electricity consumption for auxiliary purposes, billion kWh	Heat consumption for auxiliary purposes, billion Gcal		
Mosenergo	4.7	0.491	4.6	0.362		
TGC-1	0.92	0.832	0.92	0.888		
including Murmanskaya CHP	0.02	0.20	0.02	0.20		
0GK-2	4.4	0.156	4.1	0.204		

Energy losses during heat and electricity transmission are another important aspect that describes the companies' energy effi- its balance sheet. At the same time, we have ciency performance. OAO Mosenergo has no overhead or underground transmission or distribution electric grids on its balance sheet, but it has heating grids leased to OAO MOEK on a paid basis. As of 31 December 2013, their

combined length was 552 km. OAO TGC-1 has no electricity or heat transmission grids on data on the actual heat losses of grids owned by subsidiaries of OAO TGC-1. OAO TGC-1 has no heat or electricity grids on its balance sheet, but we have data on the actual losses in grids owned by subsidiaries of OAO TGC-1.

OAO OGC-2 has no overhead or underground electric grids on its balance sheet, but it has heating grids operated by the company's branches (Novocherkasskaya GRES, Pskovskaya GRES, Ryazanskaya GRES, Serovskaya GRES, Stavropolskaya GRES, Surgutskaya GRES, Cherepovetskaya GRES) with their combined length exceeding 116 km.

We consider the fuel rate to be the key in the recent years. We attribute this deenergy efficiency metric for generating cline to the growing generation share of companies. We are also happy to highlight new and upgraded units with lower spethat our companies have seen their fuel cific costs. rate for electricity output steadily decline

Under Russia's Energy Strategy to 2030, energy saving initiatives in the Russian heat supply industry will be pursued in the following areas:

- units.
- retrofitting heating grids,
- heat consumed.

These initiatives will have at least halved specific heat losses (from 19% to 8-10% by the end of the third stage of Russia's Energy Strategy to 2030), which will result in fuel savings of at least 40 mm t. o. e. in Russia by 2030.

Heat losses in grids on the balance sheet of our generating companies and their subsidiaries, millions Gcal:

	2012	2013	
Heating grids of OAO Mosenergo (leased to OAO MOEK)	Not available	0.052	
Heating grids of 000 TSK Mosenergo (100% subsidiary of 0A0 Mosenergo)	0.100	0.192	-
000 St. Petersburg Heating Grid (75% subsidiary of OAO TGC-1)	1.584	1.514	-
OAO Murmanskaya CHP	0.079704	0.083166	-
Heating grids of OAO OGK-2	Not available	0.106534	

21 We calculate fuel rate only for the principal fuel for each of our power plants; fuel oil, which is used in small amounts as backup, startup and emergency fuel is not factored in to the fuel rate calculations.

22 In the reporting period (2012–2013), Novocherkasskaya GRES, Cherepovetskaya GRES and Serovskaya GRES of OAO OGK-2 used both gas and coal for heat and electricity generation to adjust their fuel mixes to fluctuations in prices for these fuels.

Δ

Environmental Sustainability

G4-EN5 EU11

• in heat generation: increasing the efficiency ratio of boilers and generation

in heat transmission systems: reducing heat and heat transfer medium losses by

• in heat consumption systems: metering the quantity and controlling the quality of



J12

OAO Mosenergo has drafted and ap- ments to Regional and Municipal Proproved a specialised Energy Saving Programme for 2010–2015 as part of the Lean Efficiency Enhancement of 31 December Production programme and pursuant to 2009 and No. 340 On the Procedure for Federal Law No. 261-FZ of 23 November Establishing Requirements to Energy Sav-2009, Resolutions No. 1225 On Require- ing and Energy Efficiency Enhancement for

grammes on Energy Saving and Energy

Energy efficiency enhancement

Regulated Organisations of 15 May 2010 by the Russian Government. In the reporting period (2012–2013), OAO Mosenergo took the following energy saving measures as part of this programme:

and Energy Efficiency Enhancement Pro-Following the successful pilot, the Company decided to roll out the programme gramme for 2013–2015 pursuant to Federal across all CHP of Nevsky Branch, starting Law No. 261-FZ of 23 November 2009 and from Q1 2012. In 2012, OAO TGC-1 also ad-Resolutions No. 1225 of 31 December 2009 opted and approved its own Energy Saving and No. 340 of 15 May 2010.

Ener	gy saving measures under ap-				Savings	achieved				
proved programmes of OAO Mosen- ergo			20)12			20	2013		
		thou. t. o. e.	mm kWh	thou. Gcal	RUB mm	thou. t. o. e.	mm kWh	thou. Gcal	RUB mm	
	0	AO Mosene	ergo's Energy	Saving Prog	ramme for 2	010-2015				
1.	Strategic measures (commis- sioning CCGT-based equipment; developing district heating, etc.)	531.78	167.39	-	2,006.49	633.62	140.92	_	2,456.66	
1.1.	Use of CCGT units at TPP-21, 26 and 27	397.54	167.39	-	1,536.65	401.54	140.92	_	1,602.61	
1.2.	Transfer of heat loads from Heat Distribution Networks and Dis- trict Heating Plants of OAO MOEK at TPPs of OAO Mosenergo	134.24	_	-	469.84	232.08	_	_	854.05	
2.	Measures to reduce specific losses and auxiliary consump-tion	-	78.20	-	67.85	-	108.06	-	95.79	
3.	Maintenance	8.40	22.90	22.27	60.68	7.57	19.76	10.64	18.76	
	nomic effect from energy efficiency sures	540.18	268.48	22.27	2,135.02	641.19	268.74	10.64	2,571.21	

Fuel savings by Severnaya CHPP

In 2011, we decided to replicate the successful experience of OAO Mosenergo at TGC-1. Severnaya CHP was selected for a pilot under the Lean Production programme in OAO TGC-1. In 2011 alone, the programme allowed Severnaya CHP not only eliminate excessive fuel consumption but even capture fuel savings:

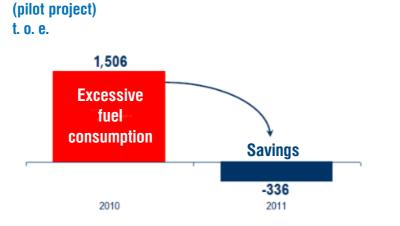




Fig. 36. Severnaya CHP

Environmental Sustainability

HIIII



					Savings	achieved			
	·		20)12			20)13	
Ener	gy saving measures under approved programmes of OAO TGC-1	thou. tonnes of reference fuel	mm kWh	thou. Gcal	RUB mm	thou. tonnes of reference fuel	mm kWh	thou. Gcal	RUB mm
	Lea	n Production (programme						
1.	Replacement of a standard Main Oil Pump OMN (NPS65-35-500) for an Eco Vizor EX-156 displacement pump at Vasileostrovskaya CHP.	_	-	-	_	-	0.28	_	0.29
	Energy Saving and Energy Ef	ficiency Enha	ncement Pro	gramme for a	2013-2015				
1.	Deployment of new high-tech equipment	195.00	3.31	-	661.90	_	1.66	_	1.64
1.1.	Deployment CCGT BL-2 at Pervomayskaya CHP, CCGT BL-2 at Pravoberezh- naya CHP, Hydropower Unit GA-3 at Lesogorskaya HPP. Hydropower Unit GA-2 at Svetogorskaya HPP, and Hydropower Unit GA-4 at Lesogorskaya HPP	195.00	3.31	-	661.90	-	1.66		1.64
2.	Technical re-equipment and retrofitting of existing core generation and aux- iliary equipment	0.66	0.11	-	2.33	1.05	0.15	_	2.80
2.1.	Upgrade of Turbine Unit No. 7, including replacement of medium-pressure rotors and installation of honeycomb seals, and technical re-equipment of Peak Water Boiler PTVM-100 of Unit No. 3 at Avtovskaya CHP	0.66	-	-	2.24	_	-	-	_
2.2.	Technical re-equipment of Peak Water Boiler PTVM-100 of Unit No. 4 at Avtovskaya CHP (new equipment purchased)	_	-	_	_	-	-	_	_
2.3.	Retrofitting of district heating unit and cooling tower BG-1600 No. 2 at Petrozavodskaya CHP	-	_	_	-	0.63	_	-	2.15
2.4.	Retrofitting and introduction of frequency control for heating grid and boiler condensate pumps (BCP) 5, 6, 7, 8, and 14 and Network Pump No. 8 and replacement of the heating grid pipeline using PP foam pipes at Apatitskaya CHP	-	_	-	_	0.42	_	-	0.41
2.5.	Replacement of overhead high-voltage circuit breakers for four SF6 circuit breakers, installation of energy saving security perimeter lighting at Apatits-kaya CHP and Niva HPP-1	-	0.10	-	0.07	-	-	-	_
2.6.	Installation of frequency converters at delivery pumps in the boiler turbine department and at network pumps of Pump Stations Nos. 8 and 9 in OAO Murmanskaya CHP	_	0.01	_	0.02	_	0.15	-	0.24
3.	Measures taken as part of the repair programme and other organisational and technical measures	16.97	1.87	0.06	42.32	10.58	1.32	0.32	37.68
3.1.	In Nevsky Branch (45 improvements)	16.40	0.90	_	39.66	10.52	1.12	-	36.72
3.2.	In Karelsky Branch	0.38	0.01	-	1.28	-	-	-	_
3.3.	In Kolsky Branch	0.18	0.93	-	1.18	-	-	-	-
3.4.	In OAO Murmanskaya CHP	0.01	0.03	0.06	0.20	0.06	0.20	0.32	0.96
Ecor	omic effect from energy efficiency measures	212.63	5.29	0.06	706.55	11.63	3.41	0.32	42.41

Environmental Sustainability

OAO OGK-2 established a business unit, Quality Management System and Business Solution Assessment Project Centre, responsible for enhancing the company's operating efficiency. In particular, every year starting from 2013, the Centre has been preparing a list of measures to enhance energy efficiency of core and auxiliary equipment in its operating branches. In line with the approved procedures, every energy saving initiative is to be systemised and a relevant certificate must be drafted and entered into the register. Then the register is submitted to the Steering Committee for approval, and a source of financing is determined for every cost project. The overall assessment of the resulting effect is made at the year end.

Cherepovetskaya GRES, a branch of OAO OGK-2, is constructing the fourth 420 MW generation unit of its CCGT-420 with a cooling tower. The specific reference fuel consumption by the new CCGT unit will be 30% lower than in standard thermal power units.



рыоросы парников	DIA I COUD VI VIA JA							
	20)12	20	013				
	tonnes	CO ₂ equivalent	tonnes	CO, equivalent				
		Mosenergo						
CO ₂	41,496,429.2	41,496,429.2	40,513,210.8	40,513,210.8				
CH ₄	32.4	681.2	13.3	279.6				
N ₂ O	88.2	27,326.8	69.7	21,610.1				
SF ₆	0.3	6,099.0	0.3	7,024.2				
Total	41,496,550.1	41,530,536.2	40,513,294.1	40,542,124.7				
TGC-1								
CO ₂	12,868,475.8	12,868,475.8	13,569,326.2	13,569,326.2				
CH ₄	6.9	144.1	1.2	25.0				
N ₂ O	20.8	6,455.8	18.9	5,857.5				
SF ₆	19.7	469,874.0	62.8	1,501,589.2 ²³				
Total	12,868,523.2	13,344,949.7	13,569,409.1	15,076,797.9				
	N	lurmanskaya CHP)					
CO,	821,848.8	821,848.8	782,017.2	782,017.2				
CH ₄	31.69309	665.55	30.15705	633.298108				
N ₂ O	6.33817	1,964.97	6.03141	1,869.737271				
SF ₆	_	_	_	_				
Total	821,886.83	824,479.33	782,053.39	784,520.24				
Total TGC-1 + Murmanskaya CHP	13,690,410.03	14,169,429.03	14,351,462.49	15,861,318.14				
		OGK-2						
CO ₂	53,283,669.2	53,283,669.2	48,650,116.1	48,650,116.1				
CH ₄	1,080.2	22,685.1	927.2	9,470.3				
N ₂ O	540.5	167,546.6	341.9	106,002.6				

53,473,900.9

48,651,385.2

Выбросы парниковых газов и их эквивалентов:

53.285.289.9

Total

Pollutant and GHG emissions

Air pollutants are harmful for the environment if their content gets above the natural levels and beyond regulatory limits. Therefore, we believe it important to monitor the environmental impacts of our business and consistently take measures to cut emissions.

Power plants of our generating companies have automated systems to monitor quality and quantities of pollutant emissions. The data gathered by the system are used both for internal control and informed decisionmaking on management, and fed to specialised supervisory and regulatory authorities responsible for management of natural resources and environmental protection.

In the event of meteorological conditions conducive to dangerous air pollution levels, our power plants take emergency measures to reduce pollutant emissions.

Apart from emergency pollutant emission cuts, our power plants are also installing low-toxicity burners, flue gas recirculation circuits, two-stage combustion circuits and other high performance devices in their power generation and water boilers.

In addition to the automated pollutant emission monitoring system, the power plants regularly monitor the content and quantities of pollutant emissions in line with the schedule (approved by supervisory authorities) of monitoring compliance with regulatory target emission rates for each source of emissions. Accredited environmental laboratories monitor the air condition in the areas covered by power plants, on a regular basis, both at emission sources and at selected points within relevant localities.

mate Change (UNFCCC) held in Doha in De-Our generating companies analyse the data on intensity and composition of pollutcember 2012, Russia withdrew its commitant emissions, the condition of devices and ment to cut GHG emissions. In the reporting equipment, and the range of measures taken, period (2012–2013), our companies did not and study the best existing solutions to inbuy or sell any carbon quotas as the country form planning of air protection measures. has no domestic carbon quota market and All fuels used by our companies are fossil Russian companies have no access to the international quota trading market.

fuels. For this reason, we do not separately discuss emissions from generation using All types of pollutant emissions by our these fuels. We also do not assess our GHG power plants are limited by the Target Emisemissions as a part of the country's quotas sion Rates (TER) indicated in special authoriunder the Kyoto Protocol, as at the 18th sessations issued for stationary pollution sourcsion of the Conference of the Parties to the es under Paragraph 1 of Article 14 of Federal United Nations Framework Convention on Cli-Law No. 96-FZ On Protection of Ambient Air.



Fig. 37. Cherepovetskaya GRES

23 The considerable year-on-year increase in emissions of SF₆ in CO₂ equivalent in 2013 was due to new SF⁶ equipment commissioned in 2013 (the total amount of SF₆ equipment increased by 33%, while the total amount of SF_c in the equipment grew by 20 times). **4q**

48,775,589.0

Environmental Sustainability



G4-EN15 G4-EN18

The amount of pollutant emissions and their intensity per unit of output by all generation capacities of the Company:

	20	012	20	013		20)12	20)13
	Total, tonnes	Per total output unit, tonnes / thou- sand MWh	Total, tonnes	Per total output unit, tonnes / thou- sand MWh		Total, tonnes	Per total output unit, tonnes / thou- sand MWh	Total, tonnes	Per total output unit, tonnes / thou- sand MWh
	Mosenergo					Murmanskaya Cl	łP		
solid	871.42	0.01	3,214.46	0.05	solid	70.414	0.03	83.586	0.03
gaseous and liquid	54,103.59	0.88	48,998.67	0.84	gaseous and liquid	14,901.68	5.59	12,518.91	4.94
Including:					Including:				
nitrogen oxides (in NO_2)	40,749.66	0.66	40,072.01	0.68	nitrogen oxides (in NO ₂)	1,648.84	0.62	1,626.75	0.64
carbon oxide	1,803.65	0.03	888.04	0.02	carbon oxide	64.779	0.02	61.86	0.024
sulphur dioxide	11,527.27	0.19	8,017.74	0.14	sulphur dioxide	13,184.15	4.95	10,819.59	4.28
hydrocarbons (net of volatile organic compounds)	4.14	-	4.00	_	hydrocarbons (net of volatile organic compounds)	-	_	-	_
volatile organic compounds	17.87	_	16.51	_	volatile organic compounds	3.89	_	10.68	_
benzapyrene	0.02	_	0.02	_	benzapyrene	_	_	_	_
other gaseous and liquid	1.01	_	0.38	_	other gaseous and liquid	0.014	_	0.04	_
Total	54,975.01	0.89	52,213.13	0.89	Total	14,972.09	5.62	12,602.49	4.97
	TGC-1				Total TGC-1 + Murmanskaya CHP	54,548.42	6.92	45,788.64	6.10
solid	2,386.58	0.08	2,473.61	0.08		OGK-2			
gaseous and liquid	37,189.75	1.22	30,712.53	1.05	solid	98,685.07	1.31	80,034.47	1.13
Including:					gaseous and liquid	294,745.41	3.92	267,139.61	3.78
nitrogen oxides (in NO ₂)	21,900.41	0.72	18,912.78	0.65	Including:				
carbon oxide	3,330.00	0.11	5,489.24	0.19	nitrogen oxides (in NO ₂)	90,670.79	1.21	70,409.36	1.00
sulphur dioxide	11,504.33	0.38	6,262.54	0.21	carbon oxide	39,385.25	0.52	32,779.57	0.46
hydrocarbons (net of volatile organic compounds)	0.68	-	0.16	-	sulphur dioxide hydrocarbons (net of volatile organic	163,179.41 0.45	2.17	162,775.00 4.04	2.30
volatile organic compounds	16.35	_	15.25	_	compounds)	0.40	_	4.04	-
benzapyrene	_	_	_	_	volatile organic compounds	323.84	_	192.75	_
other gaseous and liquid	57.56	_	32.70	_	benzapyrene	0.02	_	0.02	_
Total	39,576.33	1.30	33,186.14	1.13	other gaseous and liquid	1,185.67	0.02	978.89	0.01
	,				Total	393,430.48	5.23	347,174.08	4.91

Environmental Sustainability



and OAO TGC-2 generate electricity and heat by firing hydrocarbon fuel, while in OAO TGC-1

is provided by hydro generation. For this reason, we discuss pollutant emissions per unit only for OAO TGC-1.

All generating capacities of OAO Mosenergo a considerable share in OAO TGC-1's output of output by hydrocarbon-fired electricity and heat generation capacities (CHP) separately

Emissions of major pollutants and their intensity per unit of output by hydrocarbon-fired electricity and heat generating capacities (CHP) for OAO TGC-1 (net of OAO Murmanskaya CHP).

		2012		2013
	Total, tonnes	Per total output unit, tonnes / thousand MWh	Total, tonnes	Per total output unit, tonnes / thousand MWh
	TC	GC-1		
solid	2,386.58	0.14	2,473.61	0.14
gaseous and liquid	37,189.75	2.20	30,712.53	1.77
Including:				
nitrogen oxides (in NO ₂)	21,900.41	1.30	18,912.78	1.09
carbon oxide	3,330.00	0.20	5,489.24	0.32
sulphur dioxide	11,504.33	0.68	6,262.54	0.36
hydrocarbons (net of volatile organic compounds)	0.68	-	0.16	-
volatile organic compounds	16.35	_	15.25	_
benzapyrene	_	-	-	_
other gaseous and liquid	57.56	_	32.70	_
Total	39,575.33	2.34	33,186.14	1.91

Ryazanskaya GRES, a branch of OAO OGK-2, is completing retrofitting its coal dust generation unit No. 2, with a capacity increase to 330 MW (STU-330). SRFC for the generation unit after retrofitting will be 328 g/kWh. Before retrofitting, its marginal refeience fuel consumption was 389 g/kWh. As a result, specific pollutant emissions will be reduced by 15.7%.

We are committed to reducing greater house and pollutant gas emissions by generating facilities. In the reporting per (2012-2013), our efforts included varie activities such as:

 maintenance, set-up and adjustment operating conditions for fuel combust equipment;

 retrofitting and upgrade of gas recirculation tion systems; and

> With generation boilers of OAO Mosenergo's power plants being equipped with an automated environmental monitoring system, we are able to track the content of pollutants in flue gases on-line and where necessary promptly take standard measures to reduce emissions. As a result, in the reporting period boiler emission ratios were never exceeded for any specific ingredient.

In response to ever growing consumer demand, we are implementing ambitious investment projects on an annual basis by launching new high performance generation capacity and decommissioning outdated and low performance facilities. As a consequence,

our generation becomes more environmentally friendly and fuel efficient on average. For this reason, we are considering further changes in the total emissions per output unit. Each of our generating companies runs regular environmental campaigns to reduce

pollutant and greenhouse gas emissions by old facilities. To measure our progress in this area we seprately track changes in emissions from base year (2008) for capacity that had been owned by the Company in the base year and is still owned today.

Novocherkasskava GRES of OAO OG is currently completing the construction a 330 MW (STU-330) with a circulating idised-bed (CFB) boiler. This project is unio in that, apart from using a cooling tower reduce water consumption, it provides for

Environmental Sustainability

een-	• deployment of environmental emission
our	monitoring and gas analysis systems.
riod	We are also implementing research proj-
ious	ects and deploying new engineering solu-
	tions to make the ambient air cleaner. Among
t of	other things, in 2013 OAO Mosenergo and
stion	JSC SRI Atmosphere developed a Method
	for Assessing Gross Pollutant Emissions
ula-	by Boilers of Thermal Power Plants. RD
	34.02.305-98.

iK-2	coal firing technology that is an optimal tool
n of	to ensure compliance with the existing en-
flu-	vironmental standards and applicable Euro-
ique	pean standards for pollutant emissions. This
er to	was the first case when this technology was
or a	introduced in Russia.



	2012	2013
Mosenergo	19,737	14,399
TGC-1	294,934	183,856
OGK-2	90,926	80,023

In 2012, OAO Mosenergo purchased and commissioned a mobile environmental laboratory to monitor the condition of ambient air within the areas covered by power plants. This is a special vehicle with equipment to measure pollutant concentration in the atmosphere, take air samples and monitor changes in meteorological parameters. In 2013 alone, we took and analysed 12,660 samples of atmospheric air in the area covered by power plants of OAO Mosenergo for nitrogen oxide, carbon oxide, nitrogen dioxide, sulphur dioxide and dust content.



Fig. 38. Kumskaya HPP

Since the demand for electricity and heat closely correlates with both seasonal temperature fluctuations and instability of current weather conditions, any material

Climate change climate change in the regions where we operate would immediately have a notice-



Fig. 39. Cascade operation scheme with Vuoksa HPP Cascade as an example

Considering that material climate changes are unlikely in the short and medium term and are hard to accurately forecast in the longer term, we do not assess their potential financial implications for

our companies. Nevertheless, we do not this reason, we take pro-active steps to imrule out this risk and are aware of the fact prove the economic, financial and process that climate change can both be harmful to sustainability of our business to make sure our business and become a source of exwe are ready for any possible scenario. tra demand and higher profits for us. For



Fig. 40. Hydro turbine operation scheme with Lesogorskaya HPP as an example

Total cost of emission reduction measures, RUB thousand

Environmental Sustainability

facilities owned by OAO TGC-1 are also exposed to risks related to water level able impact on the income of our generfluctuations.

ating companies. Our hydro generation



G4-EC2

guided by the requirements of Russian and international laws and seek to minimise the impact the operations of our generat- is consumed by cooling systems of coming companies have on water resources. All our operating processes are compliant with the following approved regulations aimed to reduce water consumption, water disposal and effluent discharges:

14 July 2008; and

to 2020 of 27 August 2009.

The process of heat and electricity generation is associated with heavy water con-

In managing water resources, we are sumption and discharge of waste water containing various pollutants.

In our companies, most service water bined heat and power plants where water is used to condense steam. Steam power plants obtain high-pressure water steam from desalinated water by burning fuel. Steam energy is transformed into me-• Water Code of the Russian Federation of chanical energy by rotating the turbine rotor which is then transformed into elec-• Water Strategy of the Russian Federation tricity via an electric generator. The steam exiting from the turbine is condensed by cooling water.

Water management

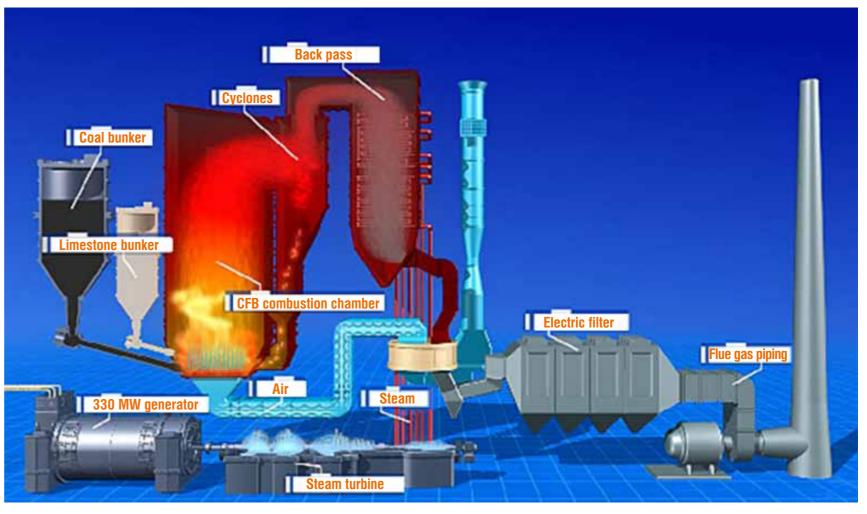


Fig. 43. Flowchart of a coal-fired generation unit at a State District Power Plant (GRES)



Fig. 41. *The cooling system in a steam power Fig.* 42. *The cooling tower of TPP-26* plant (TPP-26)

Service water is also needed to cool down auxiliary equipment. Once processed in water treatment facilities, service water is used to compensate for steam losses in the principal cycle of the power plant and the heat supply system. Water is also used



to wash heating surfaces of boilers and clean equipment (mainly boilers) of deposits. Coal-fired power plants use water to remove ash and slag from generating facilities to ash dump sites.

Environmental Sustainability



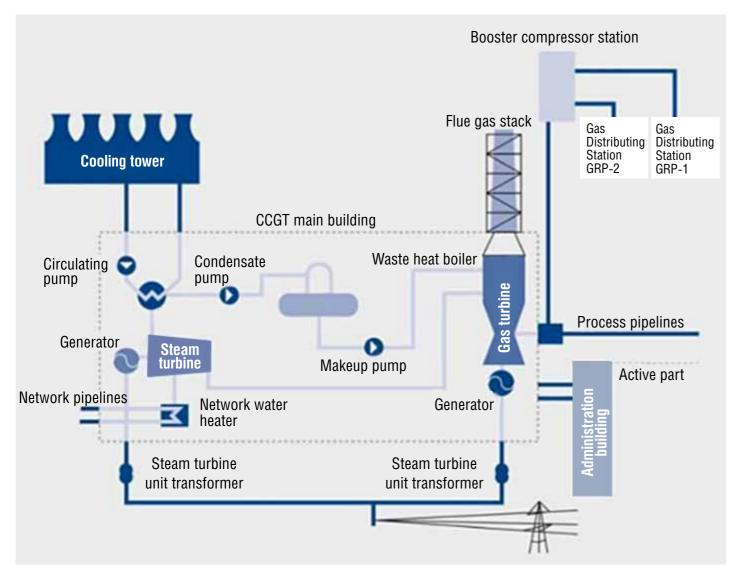


Fig. 44. Flowchart of a gas-fired generation unit at a CHPP

Most combined heat and power plants draw service water from surface water bodies, while some power plants use industrial waste water. Water from municipal water pipelines is used for sanitary purposes.

Amount and source		IWII Walti, II		c metres					
	Mose	nergo		TGC-	1		OGK-2		
			Total		including Murmanskaya CHP				
	2012	2013	2012	2013	2012	2013	2012	2013	
		Water v	vithdrawal, tl	nousand cub	ic metres				
from surface sources	476,183	472,445	371,926	328,347	_	_	4,158,481	3,781,462	
from under- ground sources	1,976	1,785	2	2	-	_	1,990	1,849	
from public water supply systems	7,048	7,154	121,851	120,030	1,138	1,207	7,039	7,381	
from other water supply systems	49,655	46,525	4,871	5,020	_	_	1,236	1,325	
Total	534,862	527,909	498,650	453,399	1,138	1,207	4,168,746	3,792,017	
		Wate	r reused, tho	usand cubic	metres				
Total	27,666	27,129	3,243	2,264	460	159	133,056	133,821	



Fig. 45. Monitoring of environmental performance by generating companies of Gazprom Energoholding Group

Environmental Sustainability

Waste water is discharged via special water outlets into surface water bodies and sewerage networks. Chemical laboratories of power plants check the quality of waste water on a regular basis. Clean-to-standard waste water includes waste water from cooling systems, while treated-to-standard waste water is water that was purified by treatment facilities. To obtain treated-tostandard waste water, we use mechanical, physical / chemical and biological treatment methods.



	Mose	nergo		TG	iC-1		OG	K-2	
			То	ital	including Murmanskaya CHP				
	2012	2013	2012	2013	2012	2013	2012	2013	
polluted and untreated	-	-	136,193	126,059	-	-	1,878	1,957	
polluted and insufficiently treated	22,284	22,598	2,283	2,090	125	131	3,110	3,677	
clean-to-standard (untreated)	356,782	301,925	205,092	180,599	-	-	4,079,365	3,647,107	
treated-to-standard	14,625	15,911	2	5	_	_	6,154	5,866	
Total	393,691	340,434	343,570	308,753	125	131	4,090,507	3,658,607	

Waste water disposed by the Company and its level of treatment, thousand cubic metres

Waste water discharged by our generating companies does not contain polychlorinated biphenyls (PCB) or similar substances and is not transferred to other organisations for reuse.

Waste water discharged by our companies is very warm. Although we do not run any targeted assessment of impact by this thermal pollution on ecosystems of rel-

evant water bodies, we are committed to limit this impact.

Heat discharge by power plants (discharge of cooling water into adjacent water bodies and thermal pollution of water bodies): total amount and share in the total waste water discharge:

	Mose	energo		TG	C-1		OGK-2		
			Nevsky, Kolsky and Karelsky Branches		Murmanskaya CHP				
	2012	2013	2012	2013	2012	2013	2012	2013	
Total heat discharge, thou- sand cubic metres	In 2012–2013, OAO Mosenergo did not		205,092.2	180,484.4	In 2012–2013, OAO Murmanskaya CHP did not collect data on thermal pollution of water bodies		4,079,365.4	3,739,772.7	
The share of heat discharge in the total waste water disposal, %	pollution	collect data on thermal pollution of water bodies		58.5			99.8	99.7	

well as share information on safe opera-We are actively working to minimise tion and monitoring of waterworks. Their joint efforts are primarily focused on bringing changes in water levels in Inari close to natural changes and preserve its flora and fauna by recreating the conditions for fish spawning and conservation of fish resources. The parties cooperate under the tripartite treaty On Regulation of the Water Level of Lake Inari using Kaitakoski Hydro In 2013, the Ecological Service and op-Power Plant signed by the Governments of the USSR, Norway and Finland in 1959. The treaty provides for the monitoring of the water level in Lake Inari, located in Finland, and the Paz River, which flows out of Inari and runs across Finland, Russia and Norway. Seven hydro power plants are installed on the river, including five plants that are combined into the Paz HPP Cascade of OAO TGC-1 and two plants that are part of the Norwegian energy system. Kaitakoski HPP is the balancing power plant of the hydro system. The HPP is the first power plant of the Paz HPP Cascade that directly affects the level of water and determines the operating mode of downstream OAO TGC-1 and Norwegian and Finnplants. The joint efforts of energy and environmental experts of the three countries over more than half a century are an example of stable and mutually beneficial relations between neighbouring nations in natural resources management.

water consumption and water discharge by all our power plants, as well as effluent in waste water. To this end, all our power plants are constructing or retrofitting special waste water treatment and neutralisation equipment and facilities. In monitoring the effluent we pay specific attention to oil products as an essential environmental aspect. erating branches of OAO Mosenergo jointly analysed the company's water consumption and water disposal costs and drafted a list of cost cutting measures. Out of the 63 measures proposed, they selected 29 least expensive (below RUB 1m) and fastest payback initiatives. The selected measures are now being implemented by the company. Some of them are organisational; some provide for repairs; and some require investment in the replacement and upgrade of existing equipment and infrastructure. The total cost of these initiatives will be RUB 27 mm, while their annual economic effect is estimated at RUB 26 mm. ish environmental and energy professionals jointly work on preserving the natural parameters of Lake Inari. The parties update their forecasts of the hydrological situation on a regular basis and use them to agree water release from Lake Inari, as

Environmental Sustainability



Water Management Efficiency Improvement cooling is clean-to-standard, so thermal pol-Programme. Its key goal is to improve water lution is their key negative impact on natural management efficiency by cutting withdrawal water bodies. To reduce this impact all new losses of drinking quality water and reducing waste water discharge into sewerage sys- and constructed using only the water recirtems.

staged transition to the water recirculation structed units of Novocherkasskaya GRES, model. A considerable part of water drawn by Cherepovetskaya GRES, Serovskaya GRES the company is used to cool process equip- and Troitskaya GRES.

OAO TGC-1 has in place a specialised ment. Water discharged after equipment generation units of OAO OGK-2 are designed culation model for water supply and cooling OAO OGK-2 pursues a programme for towers. This model is used in all newly con-

In 2013, Ryazanskaya GRES, a branch of OAO OGK-2 successfully stocked the Novomichurinskoye Reservoir with fish. This project was implemented as part of a programme developed by the Federal State Budgetary Establishment Central Department of Fisheries Examination and Review and Protection and Acclimatisation Standards (FSBE TsUREN). A total of 9.5 tonnes of fish was purchased and released into the reservoir: 6 tonnes of grass and black carps; 2 tonnes of common carps, 1 tonne of silver carps, and 0.5 tonnes of sterlet sturgeon. Over the recent years, a total of 38 tonnes of fry has been stocked by Ryazanskaya GRES into the Novomichurinskoye Reservoir.

The fish stocking of the Novomichurinskove Reservoir is carried out to ensure the normal electricity generation process cycle at the power plant as small crustaceans and algae harmful to the waterworks equipment serve as food for the fish. This is also a natural way of improving the environmental condition of the reservoir, which affects the environmental well-being of the entire region.



Fig. 46. The meeting with environmental experts from Norway and Finland



Fig. 47. Lake Inari

Environmental Sustainability



Fig. 48. Ryazanskaya GRES at Novomichurinskove Reservoir



Business and administrative operations of our generating companies result in industrial and consumer waste. The level of adverse environmental impacts of our generating companies' operations, primarily the intensity of pollutant emissions, and the amount of waste are closely linked to the electricity generation rate, the configuration and condition of process equipment at the power plants, as well as to the fuel mix used.

The following measures are taken by the 4 wastes. companies to collect, use, neutralise, transport and dispose of Hazard Class 1, 2, 3 and 4 wastes:

 OAO Mosenergo: under unlimited licence No. 077 018 of 09 July 2013 to neutralise and dispose of Hazard Class 1 to 4 wastes;

 OAO TGC-1: under licence No. 7800091 of 25 August 2011, valid until 22 June 2015, to collect, use, neutralise, transport and dispose of Hazard Class 1 to 4 wastes; and

• OAO OGK-2: under unlimited licence No. D 26 00003 of 11 January 2013 to neutralise and dispose of Hazard Class 1 to

Draft waste generation targets (DWGT) and waste disposal limits have been developed and agreed with supervisory authorities

Industrial waste generation

for each branch of our generating companies. These documents also list the waste neutralisation and waste disposal sites used by the Company. The waste is transferred to other entities to be processed for neutralisation, recycling or disposal at municipal solid waste (MSW) landfills.

Even a one-off unauthorised disposal of industrial waste might cause a genuine environmental problem. For this reason, all business units of our companies strictly monitor their waste treatment. Each type of industrial waste is collected into special containers or on special temporary waste storage sites. Waste is taken out by prop-

erly licensed third-party entities in line with intensity of the ore deposit mining and the environmental requirements. Then Hazard impacts on land surface at waste storage Class 1, 2 and 3 wastes and some Hazard sites, as well as the overall environmental Class 4 wastes are disposed of or recycled impact. by specialised companies. The bulk of Haz-Most waste from our operations is represented by Hazard Classes 4 and 5. They ard Class 4 and 5 wastes is taken to municipal solid waste landfills. All our waste include bottom ash from coal combustion. disposal destinations have been agreed with Bottom ash is placed at our own specially lithe Russian Federal Service for Supervision censed ash dumps. Out of all the waste we of Natural Resources. generate only used-up fluorescent lamps are of Hazard Class 1. They are carefully collect-In some cases, waste can be recycled for re-use. For instance, OAO Mosenergo's ed and delivered to specialised entities for disposal (neutralisation). power plants send their ferrous and nonferrous metal waste resulting from repairs

to recycling. Metal recycling reduces the

Waste generation, tonnes

	Mose	nergo		TGC	-1		OGK-2		
			To	tal		ıding kaya CHP			
	2012	2013	2012	2013	2012	2013	2012	2013	
Hazard Class 1	11.2	10.7	12.0	8.6	0.36	0.558	11.8	10.9	
Hazard Class 2	0.4	1.8	5.4	8.8	_	_	1.0	1.0	
Hazard Class 3	683.8	660.6	3,761.6	1,623.0	426.35	303.7	1,074.4	931.4	
Hazard Class 4	9,676.4	8,946.2	9,135.7	9,273.8	511.6	603.7	212,297.6	183,019.7	
Hazard Class 5	108,562.8	161,507.3	74,793.4	86,016.3	546.8	502.7	3,341,106.6	2,909,990.7	
Total	118,934.6	171,126.6	87,708.1	96,930.5	1,485.1	1,410.6	3,554,491.4	3,093,953.7	
Including:									
oil slime	278.9	164.6	3,086.7	1,117.8	14.00	11.04	24.2	52.8	
bottom ash	79,725.0	139,519.3	67,984.5	75,624.6	396.0	281.7	3,431,511.0	2,961,568.5	



Fig. 49. TPP-11



Waste disposal, tonnes

		2012			2013				2012	
	Total	Incl	uding	Total	Incl	uding		Total	Incl	luding
		Oil slime	Bottom ash		Oil slime	Bottom ash			Oil slime	Botto
		Mosene	ergo						Murmanska	aya CHP
Taken to our own landfills	31,684.5	_	-	93,905.6	_	-	Taken to our own landfills	-	_	
Recycled by the Company	239.3	0.9	_	174.8	41.0	-	Recycled by the Company	3.759	-	
Neutralised by the Company	_	_	_	_	_	-	Neutralised by the Company	_	-	
Delivered to third parties	87,454.5	278.0	49,603.1	77,274.7	123.6	47,622.4	Delivered to third parties	1,481.34	14.00	39
Including for:							Including for			
recycling	56,420.2	_	49,603.1	52,776.7	_	47,622.4	recycling	274.4	14.00	
neutralisation	549.0	278.0	_	378.9	123.6	_	neutralisation	184.268	_	
storage	_	_	_	_	_	_	storage	_	_	-
disposal	30,485.3	_	_	24,119.2	_	_	disposal	1,022.67	-	39
		TGC-	1						OGK-	-2
Taken to our own landfills	3,816.6	_	_	3,241.2	_	_	Taken to our own landfills	3,384,489.2	-	
Recycled by the Company	3.5	_	_	1.5	_	_	Recycled by the Company	87,086.4	23.7	
Neutralised by the Company	_	_	_	_	_	_	Neutralised by the Company	2.1	-	
Delivered to third parties	80,842.7	3,086.7	64,612.0	91,926.3	1,117.8	72,914.0	Delivered to third parties	100,709.4	-	72,8
Including for:							Including for:			
recycling	3,814.4	258.6	_	6,068.7	_	-	recycling	85,286.9	_	72,8
neutralisation	604.3	520.3	_	387.6	221.4	-	neutralisation	593.2	511.6	
storage	_	_	_	_	_	_	storage	0.3	_	
disposal	74,983.2	2,307.8	64,615.4	82,396.0	896.4	72,924.6	disposal	14,829.0	_	

we continued improving our waste dis- a Procedure for In-process Control over Inposal practices and corporate documents dustrial and Consumer Waste Disposal and applicable in our companies. As a result, in a memo on establishing an environmental business units. In 2012, OAO OGK-2 also

In the reporting period (2012–2013), 2012, OAO Mosenergo additionally drafted

management system, while its branches drafted and put into effect a Procedure for divided responsibilities for maintaining In-process Control over Waste Disposal by areas orderly and clean state among their OAO OGK-2

Environmental Sustainability

		2013	
ding	Total	Incl	uding
Bottom ash		Oil slime	Bottom ash
a CHP			
-	-	-	_
_	3.643	-	_
_	_	_	_
396.0	1,406.975	11.04	281.7
_	205.44	11.04	-
_	229.183	_	_
_	_	_	_
396.0	972.352	_	281.7
_	2,941,997.4	_	_
_	104,158.1	50.8	_
_	2.0	_	_
72,817.7	71,796.5	_	45,628.5
72,817.7	59,370.2	_	45,700.7
_	768.1	466.4	_
_	0.2	_	_
_	11,658.0	_	_



In 2012, to raise the environmental awareness of the personnel at its power plants, OAO Mosenergo made warning plates showing the rules for separate collection of municipal solid waste.

A considerable part of OAO OGK-2's • maintenance of fences and separation capacities are coal-fired, which makes the issue of bottom ash disposal particularly important for our Company. To reduce its • assessment of the technical condition of amount and maintain the useful capacity of existing ash dumps, coal-fired branches of Sections 2 and 3; of OAO OGK-2 (such as Novocherkasskaya GRES, Cherepovetskaya GRES and Troitskaya GRES) take measures to dispose of bottom ash waste from ash dumps and remove dry ash directly from under electric and 2; filters. At present, we are considering storing bottom ash waste from Krasnovarskava GRES in the mined-out area of the Borodin- zakhstan); sky coal basin.

Bottom ash from Troitskaya GRES of OAO OGK-2 is taken to an ash dump at the salt lake of Shubarkol. Since it is located in the Kostanay Region of Kazakhstan, Russia's neighbour, all relevant environmental measures are taken in accordance with the Environmental Code of the Republic of Kazakhstan. In particular, we monitor emissions at the ash dump on a regular basis, out according to the Plan of Measures by as well as run operating and environmental monitoring of environmental impacts of the ash dump, pulp pipeline and water duct of Troitskaya GRES, which are also located in in 2013–2014, agreed with the Ministry of the Republic of Kazakhstan. The following measures were taken at the ash dump in Upon its expiry, we will adopt a similar plan 2012-2013:

• dust suppression at ash storage areas by planting perennial grasses;

dams of the ash dump;

monitoring at the ash dump;

dams and measurement of the free capacity

- replacement of a section of the ash disposal pipeline and the clarified water pipeline:
- reclamation of the ash dump's Sections 1
- ash dump zoning;
- preparation of draft TER (Republic of Ka-
- construction of a water stop at the clarified water channel of Section 3;
- drafting of environmental control programmes;

 development of a project for reclamation of lands disturbed by the construction and operation of the ash dump alongside the right bank of the Kairak River.

Currently, all these measures are carried Troitskava GRES, a Branch of OAO OGK-2, to Reduce the Adverse Environmental Impact of the Ash Dump at Lake Shubarkol Environment of the Republic of Kazakhstan. for 2015–2016 (and so on until we finish using and shut down the ash dump).

By setting up an ash dump at the salt lake of Shubarkol, we noticeably changed the local environment. Some of these changes are negative, but some are positive for the local flora and fauna. E.g. meltwater from the eastern water withdrawal area of the dump was obstructed by the dam, which resulted in a new water reservoir, Vostochny. It proved to lie on the path of seasonal bird migrations. Currently, the new lake hosts ducks, herons, cranes, coots, and swans, with many of the species featured in the Russian Red List of endangered species. An increase in the fowl population led to higher numbers of birds of prey (kites, golden eagles, falcons and snowy owls) and carnivorous animals (foxes, corsacs, and ferrets). Once fresh, the surface waters in the ash dump vicinities created favourable living and spawning conditions for carps. Gudgeons, which also appeared in the lake, are also a sign that the water is relatively clean. Moreover, grain crops on the land around the dump have increased, while the area of saline soils has shrunk, creating more agricultural lands.

Fines and non-financial penalties imposed on the Company for violation of environmental laws

	Mose	nergo			
			Total		
-	2012	2013	2012	2013	
Number of non-financial penalties imposed	5	3	17	12	
Total amount of fines imposed, RUB thou- sand	110.0	-	357.0	2,702	

The largest fine imposed on OAO OGK- GRES in the Republic of Kazakhstan. Since edied, in 2013, the company's fine costs 2 in 2012 was related to the company's all violations of Kazakhstan's environmenreduced dramatically. operation of the ash dump of Troitskaya tal laws that had been identified were rem-

	2012	2013
	OGK-2	
Amount of fines imposed in the Russian Federation, RUB thousand	135.0	140.0
Amount of fines imposed in the Republic of Kazakhstan, RUB thousand	21,139.1	1,471.8
Total amount of fines imposed, RUB thousand	21,274.1	1,611.8

Environmental Sustainability

TGC-1 OGK-2 including Murmanskaya CHP 3 2012 2013 2013 2012 4 3 4 _ 105.0 2.7 90.0 21,326.1 1,635.0



Environmental costs and investments

Environmental costs and investments, RUB thousand

	Mos	senergo		TGC	-1		OG	K-2		Mos	senergo		TGC-	.1		OGK-2	
			Тс	otal	Murma	iding anskaya HP						То	otal	inclu Murma Cł	nskaya		
	2012	2013	2012	2013	2012	2013	2012	2013		2012	2013	2012	2013	2012	2013	2012	2013
Preparation and approval of permits	25,142	20,135	5,260	10,502	887	252	6,980	10,660	 protection of the environment against noise, vibration and other 	1,904	656	543	569	-	-	-	337
In-process environmental control	18,861	26,505	11,762	12,641	284	459	19,752	25,029	physical impacts								
and monitoring									 preservation of biodiversity and protection of nature areas 	-	-	-	-	-	-	772	424
Compensation for adverse envi- ronmental impact, including fines	25,433	26,832	136,561	172,669	7,950	5,458	324,082	361,799	– research and developmen	85	_	_	_	_	_	_	_
and recovery costs									– other			2,075	19,149			2,486	2,131
Equity investments to improve environmental performance, including	85,725	51,943	176,830	53,637	_	4,258	357,805	56,678	Fees for environmental services, including	628,511	594,921	265,109	354,515	2,777	2,600	171,700	157,423
– water protection	47,664	2,616	176,830	50,736	_	4,258			– ambient air protection and	9,465	13,139	5,421	2,690	818	197	8,457	12,119
- ambient air protection	37,361	34,834	-	2,901		-,200	13,159	49,166	climate change prevention		= 1 0 000						
· · · · · · · · · · · · · · · · · · ·	,	34,034		2,901	_	-	,	· ·	 waste water collection and treatment 	546,424	512,808	163,320	227,823	1,192	1,541	3,997	3,850
– land protection	-	-	_	_	_	_	344,646	3,299	– waste treatment	66,913	65,018	92,741	106,699	767	862	29,746	31,535
fish protection and reproduction	700	14,493	_	_	-	_	-	4,213	– protection and remediation of	681	493	2,387	17,004	101	002	79,291	11,501
 disposal, neutralisation and burial of toxic waste 	_	_	_	-	-	-	307,264	184,941	land, surface and ground waters	001	495	2,307	17,004	_	-	19,291	11,501
Current (operating) environmen- tal costs, including	50,420	27,950	264,423	187,019	6,176	6,793	307,263	184,940	 protection of the environment against noise, vibration and other 	1,448	3,463	296	299	_	_	6	6
 ambient air protection and climate change prevention 	19,302	10,043	19,337	14,267	1,407	1,523	77,251	48,997	physical impacts – preservation of biodiversity and	_	_	944	_	_	-	1,190	3,298
– waste water collection and	17,906	9,301	134,419	57,368	4,769	5,270	111,235	101,039	protection of nature areas								
treatment									 – radiation safety of environment 	-	_	_	_	-	-	2	8
– waste treatment	10,625	7,850	107,620	95,315	-	-	103,497	16,253	 research and development 	857	_	-	-	-	-	_	-
 protection and remediation of land, surface and ground waters 	598	100	429	351	-	-	12,022	15,759	– other	2,723	_	_	_	_	-	_	-

Environmental Sustainability



Environmental complaints received by the companies in 2012-2013

	Mos	senergo	TC	GC-1 ²⁴	0	GK-2
	2012	2013	2012	2013	2012	2013
total number of envi- ronmental complaints received by the Com- pany from the public in the reporting period	4	6	2	1	1	6
the share of complaints that we started to ad- dress in the reporting period, number / %	4 / 100%	6 / 100%	2 / 100%	1 / 100%	1 / 100%	6 / 100%
the share of com- plaints resolved over the reporting period, number / %	4 / 100%	6 / 100%	1 / 50%	1 / 100%	1 / 100%	6 / 100%



Environmental awards

On 19 December 2011, OAO Mosenergo won the second prize for the Best Completed Project Using Green and Energy Saving Technologies, awarded by the Government of Moscow for designing and organising the implementation of advanced high performance environmental technologies at the company's power plants.

In addition, the Government of Moscow recognised the environmental performance of OAO Mosenergo by awarding the company a diploma For Important Contribution to the Environmental Protection of Moscow.

OAO Mosenergo intends to keep improving its performance. In 2011, Swedish SWECO ran an audit of the company's power plants, the results of which are currently used to implement a number of efficient environmental measures.

In 2012, OAO TGC-1 won the Crystal Drop, an award by GUP Vodokanal of St. Petersburg, as the Best User. The Crystal Drop award was first run in 2012. Winners and runners-up were selected by a special panel of experts set up by GUP Vodokanal of St. Petersburg. They nominees were evaluated against special criteria, with the major criterion being timely and full discharge of contractual obligations and the implementation of environmental and water protection measures by the user. Winners were selected in several categories. OAO TGC-1 became No. 1 among Saint Petersburg heat and electricity suppliers.



ment of Moscow in 2011



Fig. 52. Diploma issued to OAO TGC-1 as the winner of the Crystal Drop, an award launched by SUE Vodokanal of St. Petersburg

Fig. 50. TPP-21

Environmental Sustainability

Fig. 51. Environmental diploma awarded to OAO Mosenergo by the Govern-



Labour Sustainability

Management's approach to HR policy and occupational health and safety

The HR policy and the personnel management system of Gazprom Energoholding's generating companies are aligned with the • efficient investments in the personnel, strategic goal of OAO Gazprom: "become a leader among global energy companies" and are aimed at building a team of professionals capable of delivering their objectives in an efficient way. We believe that our HR policy must primarily focus on achieving and maintaining a stable status of a "preferred employer" that attracts committed and highly is the underlying document for personnel efficient people.

We are aware that the compliance with labour law requirements and competitive remuneration are the necessary, but not sufficient conditions for retaining highly skilled professionals and recruiting new Federation. talent. For this reason, we strongly focus on creating safe and comfortable working conditions and providing our employees with opportunities for career enhancement and professional development as well as to holding skills contests for employees, sports, recreational and other events and programmes. We also care about social security of our employees. We believe that all this combined provides an incentive for long and efficient employment experience with our companies and makes our employees aware of their value to the Company and of the importance of their contribution to the overall success. The key principles of the HR policies of our generating companies are as follows:

- transparency and openness,
- aspirations for sectoral leadership,
- ongoing improvements, and
- organisational discipline.

The Human Resources Management Policy of OAO Gazprom, its Subsidiaries and Entities for 2011–2015 (approved by Resolution No. 49 of OAO Gazprom's Management Committee of 07 November 2009) management in Gazprom Energoholding's generating companies. Corporate documents of our companies were drafted in strict compliance with the above document and statutory requirements of the Russian

Occupational health and safety is a key industrial safety priority in our companies and is governed by the requirements of applicable regulations on industrial safety, including:

• Federal Law No. 116-FZ On Industrial Safety of Hazardous Operating Facilities (HOF) of 21 July 1997, and

• the Rules for In-Process Control over Compliance with Industrial Safety Requirements at Hazardous Operating Facilities as approved by Resolution No. 263 of the Russian Government of 10 March 1999.

Our companies have in place a specialised Occupational Health Management System (OHMS) that is driven by:

• a process-based approach,

 compliance with the statutory occupational health rules and standards.

• systemised training of operating personnel in safe work methods and techniques, supported with regular refresher trainings,

• regular follow-up and appraisal of occupational health efforts,

• the interest of employees in safe working conditions.

• full logistical support for occupational safety events, and

• responsibility of each employee for safety at his or her workplace.

We work towards building a common governance and management framework across in Gazprom Energoholding's generating companies. These efforts will result in the unification of articles of association, organisational structures, core business processes, and corporate statistical and analytical reporting

forms.



Fig. 53. Employee of TPP-26

Labour Sustainability

G4-10 G4-DMA

Corporate human resources

As of 31 December 2013, the headcount employees, down 3.9% year-on-year, or by of Gazprom Energoholding's generating 998 employees. By 31 December 2013, the companies (including persons employed share of women stayed flat year-on-year at under civil law agreements) was 24,272 31%.



The total headcount including persons employed under commercial contracts and part-time employees (by region and by gender)

In recruiting employees and selecting nominees for management positions, we fowithout regard for any social status or keepbation are given a job assignment for the proing relevant statistics. Each new employee bation period, on expiry of which we assess their performance.

Region of operation	201	2	201	3
	Female	Male	Female	Male
	Mosenergo			
Moscow and Moscow Region	2,144	5,412	2,148	5,436
Total for Mosenergo	2,144	5,412	2,148	5,436
	7,55	56	7,58	34
	TGC-1			
Saint Petersburg	1,231	2,432	1,140	2,344
Leningrad Region	272	751	277	711
Republic of Karelia	228	722	228	734
Murmansk Region	597	1,624	588	1,626
including Murmanskaya CHP	168	509	170	528
	2,328	5,529	2,233	5,415
Total for TGC-1	7,85	57	7,64	18
	OGK-2			
Tyumen Region	323	708	296	678
Ryazan Region	447	880	396	796
Stavropol Territory	298	601	263	537
Leningrad Region	298	538	302	516
Chelyabinsk Region	483	1,007	419	848
Rostov Region	514	739	421	701
Krasnoyarsk Territory	314	696	235	658
Vologda Region	242	322	245	335
Sverdlovsk Region	201	350	179	343
Pskov Region	167	227	149	206
Krasnodar Territory	59	110	67	121
T + 1 (3,544	6,313	3,167	5,873
Total for OGK-2 ²⁵	9,85	57	9,04	10
Total for Gazprom Energoholding's	25,2	70	24,2	72

generating companies

cus exclusively on their professional skills, receives job orientation. Employees on pro-

Headcount of corporate governance / management bodies by gender and age

		Below 30				From 3	30 to 50		Above 50			
	20	12	201	13	20	12	2013		20	12	2013	
	Female	Male	Female	Male	Female	Male	Female	Male	Female	Male	Female	Male
Mosenergo	96	200	104	212	314	831	328	878	188	807	213	784
TGC-1	34	146	20	144	223	681	231	686	144	538	150	524
including Murmanskaya CHP	1	7	1	6	7	54	7	51	5	29	6	29
OGK-2	16	39	16	38	307	717	312	727	154	360	141	329

Total headcount by staff and non-staff employee, by type of employment contract and gender

		Staff									Non-staff				
	Emp	2	contract v mployee	with	Employment contract with a part-time employee				Commercial contract						
	20	2012 2013		20 ⁻	12	20	13	20	12	20 ⁻	13				
	Female	Male	Female	Male	Female	Male	Female	Male	Female	Male	Female	Male			
Mosenergo	2,119	5,367	2,113	5,366	9	13	11	11	12	36	24	59			
TGC-1	2,299	5,462	2,217	5,365	7	42	5	21	22	25	11	29			
including Murmanskaya CHP	158	505	165	521	2	3	2	4	8	1	3	3			
OGK-2	3,543	6,309	3,167	5,870	1	1	-	-	-	3	-	3			

Staff headcount by type of employment and gender

		Full	-time		Part-time				
	20	12	20	20	12	20	13		
	Female	Male	Female	Male	Female	Male	Female	Male	
Mosenergo	2,119	5,367	2,114	5,365	9	13	11	11	
TGC-1 ²⁶	2,283	5,454	2,205	5,356	16	8	12	9	
including Murmanskaya CHP	158	505	165	521	-	_	_	_	
OGK-2	3,544	6,310	3,167	5,870	_	_	_	_	

25 Including employees of the Company's headquarters in Moscow.

26 Information on staff employees (net of part-time) 63

Labour Sustainability



Staff turnover

(ratio of the number of employees dismissed for cause and the average number of employees on the payroll in the reporting period) in • competitive remuneration (above average Gazprom Energoholding's generating com- across regions in which we operate),

contribute to our recruitment and retention of skilled personnel:

In 2012–2013, the average staff turnover panies was 8–10%. The following factors • a number of benefits and compensations payable to employees under corporate documents, and

> • personnel development programmes (training, career opportunities).

		Be	low 30			From 3	30 to 50		Above 50			
	20	12	20)13	20	12	20	2013		12	20	13
	Female	Male	Female	Male	Female	Male	Female	Male	Female	Male	Female	Male
			E	mployees	hired in 2	012-201	13					
Mosenergo	89	284	83	301	78	160	83	209	31	64	65	54
TGC-1	82	315	52	272	78	183	81	143	31	46	22	55
including Murmanskaya CHP	1	14	6	18	7	10	12	17	_	1	-	5
OGK-2	28	66	24	56	23	56	18	42	6	17	8	18
		Employees dismissed in 2012–2013										
Mosenergo	63	134	48	157	105	172	108	134	85	166	98	254
TGC-1	55	209	51	209	89	176	79	145	106	204	102	218
including Murmanskaya CHP	1	3	2	4	2	2	5	8	7	12	4	12
OGK-2	23	55	12	29	55	131	20	49	45	107	36	86
	Average e	mployme	nt time ir	n our com	panies for	employ	ees dismis	sed in 2	012–2013			
Mosenergo	4 y	4 y	3 у	2 у	12 y	13 y	11 y	11 y	23 у	23 y	22 у	23 y
TGC-1	2 y and 4 m	2 y and 3 m	2 y and 5 m	1 y and 11 m	10 y and 2 m	8 y and 4 m	9 y and 9 m	6 y and 5 m	21 y and 8 m	20 y and 4 m	20 y and 10 m	24 y
including Murmanskaya CHP	2 y and 1 m	2 y and 4 m	2 y and 4 m	2 y and 4 m	23 y and 5 m	3 у	12 y and 6 m	6 y and 5 m	26 y and 4 m	21 y and 3 m	15 y and 6 m	21 y
0GK-2	0A0 00		•					time for	employees 1 OAO OGK	s dismiss	sed in 2012	2–2013

The remuneration system existing in and other factors that are used to assess the fixed part of remuneration. OAO TGC-1 Gazprom Energoholding's generating comand OAO OGK-2 assess their fixed remupanies contains a fixed part and a variable part of remuneration. The fixed part conneration using a wage rate system (or a sists of fixed remuneration payable to emwage rate scale) that reflects the differployees and compensation payments deences among employees depending on the pending on their work conditions and the complexity of their job duties and achievement of work targets. nature of job. The variable part includes increments and incentive payments, includ-Pursuant to Russian laws, the regions ing bonuses that are assessed on expiry where our generating companies operate employ the unified minimum wage rate of the reporting period (month, quarter, or (MWR), which is the same for all employyear) subject to achievement of Key Performance Indicators (KPI), which serve as ees regardless of their gender. The wage a tool to appraise employees' performance rate for employees at the lowest positions and motivation. with our companies is above the MWR ap-The remuneration framework of plicable in relevant regions and does not OAO Mosenergo provides for a system of depend on the gender or age of the emgrades (job positions) that reflect the difployee. The average wage rate in our comferences among employees depending on panies is also maintained at a level above their scope of job, level of responsibility the average regional.



Fig. 54. Employee of TPP-20

Labour Sustainability

Staff remuneration



Minimum wage (including compensation and incentive payments) to MWR ratio in the regions of operation

Men's average salary to women's average salary ratio by employee category and region of employment

		2012	2013
	Mosenergo ²	7	
Moscow		2.47	2.79
	TGC-1		
Saint Petersburg		1.75	1.72
Leningrad Region		1.93	2.02
Republic of Karelia		2.52	2.51
Murmonok Dogion	Kolsky Branch	1.93	1.94
Murmansk Region	Murmanskaya CHP	2.10	1.88
	OGK-2		
Tyumen Region		1.82	7.84
Ryazan Region		1.45	3.19
Stavropol Territory		1.82	3.51
Leningrad Region		1.98	3.57
Chelyabinsk Region		1.82	3.96
Rostov Region		1.82	3.45
Krasnoyarsk Territory		1.65	5.81
Vologda Region		1.82	3.98
Sverdlovsk Region		1.82	3.96
Pskov Region		1.82	3.45
Krasnodar Territory		1.84	3.42

	_	Man	agement	W
		2012	2013	2012
			Mosenergo	
Moscow and Mosco	w Region	1.12	1.13	1.18
			TGC-1	
Saint Petersburg		1.02	1.04	1.15
Leningrad Region		1.13	1.15	1.22
Republic of Karelia		1.09	1.09	1.12
Muumaala Daaiaa	Kolsky Branch	1.15	1.19	1.11
Murmansk Region	Murmanskaya CHP	0.9	0.84	1.15
			OGK-2	
Tyumen Region		1.26	1.15	1.27
Ryazan Region		1.11	1.12	1.24
Stavropol Territory		1.35	1.24	1.23
Leningrad Region		1.28	1.30	1.32
Chelyabinsk Region		1.19	1.16	1.24
Rostov Region		1.21	1.17	1.22
Krasnoyarsk Territor	У	1.28	1.26	1.20
Vologda Region		1.19	1.21	1.17
Sverdlovsk Region		1.33	1.26	1.10
Pskov Region		1.50	1.61	1.29
Krasnodar Territory		1.27	1.43	1.13

27 OAO Mosenergo calculates this rate for all employees based on Moscow's MWR (as the company is legally registered in Moscow and is subject to the unified wage rate scale), although four power plants of the company are physically located in the Moscow Region.

65

Labour Sustainability

Nhite collar Blue collar 2013 2012 2013 1.21 1.26 1.24 1.32 1.08 1.31 1.20 1.28 1.28 1.13 1.13 1.10 1.13 1.16 1.16 1.18 1.17 1.19 1.27 1.39 1.39 1.20 1.34 1.44 1.25 1.29 1.29 1.33 1.67 1.57 1.20 1.26 1.28 1.20 1.42 1.34 1.24 1.30 1.29 1.25 1.10 1.28 1.18 1.20 1.11 1.22 1.50 1.48 1.19 1.38 1.42 G4-EC5 G4-LA13



In 2012–2013, our generating companies continued implementing a new approach to centralised personnel cost planning and improving the system of financial incentives for senior executives. For this purpose, we have developed the Sustainable Growth Support Model for Correlation between Strategic Corporate Development Plans and Personnel Costs. These efforts resulted in additional improvements in the cost management performance of generating companies and a new tool to monitor management decisions on motivation, personnel remuneration and organisational planning. Over the last three years, by applying these tools, Gazprom Energoholding's generating companies achieved an optimal income to cost ratio of personnel, despite even a worsening environment (introduction of tariff caps).

In particular, Gazprom Energoholding's generating companies analyse the growth rates of specific revenue (per MW of installed capacity) and remuneration, i.e. the company's income to cost ratio of personnel, as part of centralised personnel cost planning. We also factor in the increase in generation capacity due to greenfield construction, upgrade and retrofitting projects.

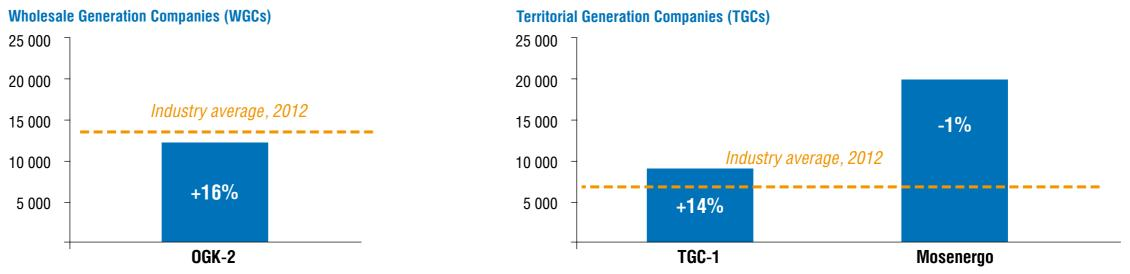


Fig. 55. Year-on-year changes in the revenue / headcount ratio, a measure of labour efficiency, in 2013 (RUB thousand / employee)

The positive trends in the revenue / headcount ratio are as follows: OAO OGK-2 significantly reduced the gap between its performance and the industry-average rate (from 34% to 15%), while OAO TGC increased its lead over the industry average (from 19% to 36%). OAO Mosenergo maintained its lead over the industry average (193%), which is a neutral trend.

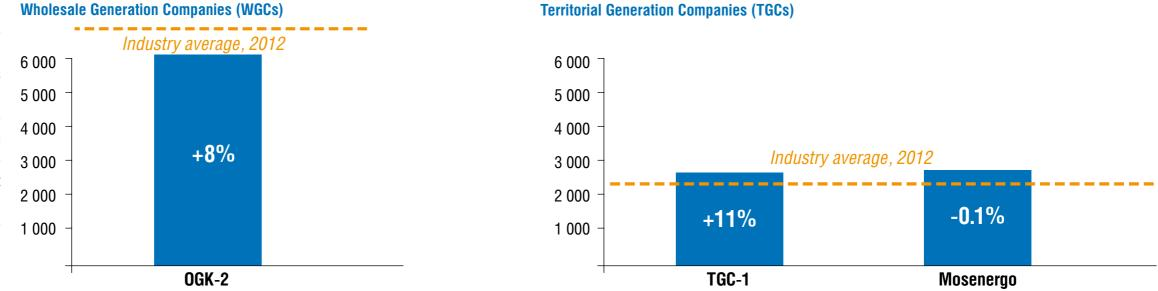


Fig. 56. Year-on-year changes in the revenue /installed capacity²⁸ ratio, a measure of the growth in the return on assets used to calculate KPIs for top managers in 2013 (RUB thousand / MW)

The positive trends in the revenue / installed capacity are as follows: OAO OGK-2 significantly reduced the gap between its performance and the industry-average rate (from 13% to 4.5%), while OAO TGC-1 increased its lead over the industry average (from 17% to 31%). OAO Mosenergo maintained its lead over the industry average (35%), which is a neutral trend.

This method enabled HR functions to control personnel costs in correlation with the increase /decrease in income of our

generating companies and taking into ac-Research and Development Council of 000 Gazprom Energoholding has praised count the economy of scale effect and the implementation of new technologies, which the results of the Sustainable Growth Support Model's implementation and nomihave a significant impact on both the cost nated the project for OAO Gazprom's 2014 structure and efficiency and overall operating and management performance. The Science and Engineering Award.



Protection of employees' interests and rights: collective bargaining

Protection of the interests and rights of employees; social security

Social security of our employees is a key priority of our HR policy. The concept of social partnership that underlies our policy provides for various social payments, personal insurance, healthcare and supplementary pensions offered to employees. In this regard our social policy provides for the following social benefits and payments:

 Voluntary medical insurance (VMI) of employees. Upon the expiry of a probation period, every employee gets access to healthcare services provided under Voluntary Medical Insurance programmes. VMI offers a wide choice of healthcare institutions.

To provide our employees with long-term access to healthcare services, in 2013, we signed agreements with OAO SOGAZ INSURANCE for voluntary medical insurance of employees until 2016.

• Accident insurance. Our employees are insured against occupational accidents. Benefits payable under the insurance policy are intended to provide support and ensure adaptation following an insured occurrence.

• Recreation for employees and/or their children. Gazprom Energoholding's generating companies offer their employees and/or their children recreation or resort treatment opportunities during the summer season.

- Non-government pension plans. Gazprom Energoholding's generating companies offer Non-Government Employee Pension Plans to their employees.
- Support to war and homefront veterans of World War II (retired employees of Gazprom Energoholding's generating companies). As part of our social policy, our generating companies provide annual charitable support to war and homefront veterans of World War II.

We highly value feedback from our personnel and seek to use all available channels for communication with our employees. They include focus groups, sessions and workshops, surveys and polls (via circulated e-mails), meetings of management of various levels with employees, dedicated hotlines, etc. These activities mainly focus on: assessing personnel satisfaction; adjusting the system of corporate values; improving utility services available to employees; planning medical examinations, etc.

Relations with trade unions and collective bargaining

Relations with trade unions are an important tool to safeguard the interests of employees in our generating companies and maintain a social partnership between the management and the personnel. Shopfloor trade unions in branches of OAO TGC-1 and OAO OGK-2 act as a part of All-Russian Electric Trade Union. Shop-floor trade unions in branches of OAO Mosenergo are part of Moscow City Trade Union Elektroprofsoyuz. Although the main objective of trade unions consists in safeguarding professional, labour, and social and economic rights of employees against violations by the employer, we believe that their benefit to the employer should not be underestimated. For employers, they serve as a "telltale indicator" of the general sentiment in the team, while the trade union's support facilitates the implementation of social initiatives, as well as identification and resolution of issues in the team on the whole and for each employee in particular. Trade unions also represent the interests of our employees in their relations with other organisations that may be important in addressing their needs. The involvement of trade unions of our companies in the activities of the Russian Trilateral Commission on the Regulation of Social and Labour Relations serves as an example of their contribution to upholding and protecting such interests.

Collective bargaining is another key aspect of the relations between generating companies and trade unions. Our collective bargaining procedure is based on the Rus-• benefits, guarantees and compensations: sian Labour Code and best industry practicdisability payments; financial and similar aid es. In developing contractual relations beto employees (for events such as vacation, tween social partnership stakeholders, we marriage, the birth of a child, etc.); recreation seek to secure social and economic rights / medical treatment for employees and their and guarantees of employees, increase lafamily members; awards; benefits payable to bour efficiency and productivity, improve retirees. work guality, comply with the labour and Relations of our companies with selfprocess discipline, occupational health employed businessmen and contractors and safety, and workplace hygiene require-(legal entities) engaged to perform specific jobs are governed by special agreements ments. At OAO Mosenergo, OAO TGC-1 and entered into between our generating com-OAO OGK-2, collective agreements cover panies and such self-employed business-100% staff employees of branches. All men or contractors.

stakeholders are involved in monitoring The minimum period of notice to be given compliance with collective agreements via to employees on material changes in all generperiodical (quarterly / half-yearly / yearly) reating companies of Gazprom Energoholding is ports and conferences. The companies have two months, which is in line with the Russian collective bodies in place to discuss matters Labour Code's requirements. In our generrelated to collective agreements, which comating companies, collective agreements prise representatives of employers, employalso provide for prior notice to be given to ees (trade unions) and in some cases repretrade unions on any forthcoming reorganisentatives of 000 Gazprom Energoholding. sation, and for information to be provided to Collective agreements with employees of our them on reorganisation decisions adopted generating companies include the following by the meeting of shareholders, within 20 key elements: days from the date of relevant decisions.

• work and leisure time rates; work week, principal and extra leave durations;

 minimum monthly pay rates for Grade 1 operators: determined taking account of the CPI for past periods based on the company's balance sheet capabilities;

 occupational health: employer's commitments on safety, medical examinations, work clothes / footwear. accident insurance. etc.:

Labour Sustainability

G4-11

G4-LA4



Measures taken by our generating companies on occupational health and safety are fully compliant with the requirements of applicable laws. However, relevant commitments of our companies are additionally set out in Collec-

tive Agreements of the generating companies. In particular, the Occupational Health section of Collective Agreements contains occupational health provisions aimed at protecting the lives and health of employees at work.

Our companies take consistent efforts to ensure protection of their employees' lives and health and reduce the occupational injury rates, focusing on the following areas:

Occupational health and safety at workplace

Focus areas	Measures
Administrative and financial support	 supporting the operation of specialised services responsible for occupational health and fire safety; financing occupational health measures taken under applicable laws;
Monitoring of the medical condition of employees	 mandatory preliminary, periodical, pre-shift, and pre-trip medical examinations / inspections of employ- ees of relevant categories at the expense of the employer; preventing the involvement in any work for employees who failed to timely pass a mandatory medical examination; preventing the involvement of employees, including with their consent, in any work that is counter-indicative for them for health reasons; recording and analysing occupational diseases of employees; developing and implementing relevant preventive measures.
Healthy and safe work environment	 creating healthy and safe working conditions at every workplace with subsequent workplace assessment based on parameter measurements; provision of certified protective clothing, footwear and other personal protective equipment, milk and other equivalent food, detergents and disinfectants (soaps, creams) to employees operating in harmful or hazardous working conditions, or in extreme temperatures or climatic conditions, or in a polluted environment in line with the existing standards.
Personnel trainings and briefings	• organising occupational safety trainings, briefings and knowledge tests for employees in line with the established procedure;
Occupational health and safety control and audit	 organising and exercising in-process control in line with the procedure set out in applicable laws; running a supplementary cross-audit of occupational health and safety at operating facilities.
Accident investigation, registra- tion and prevention	• running unbiased investigation and registration of accidents, analysing their causes and preparing tar- geted measures to prevent similar accidents in future.

In the reporting period (2012–2013), our and Social Development of 26 April 2011, in 2012–2013, Gazprom Energoholding's companies implemented the following measures as part of the existing OHMS: generating companies ran assessments • Mandatory preliminary, periodical and of workplaces for quality of working conunscheduled medical examinations (inspecditions. The results of these workplace tions): assessments included consolidated data sheets; measurement reports and work-In line with the procedure in place at our companies, in 2012–2013, mandatory preliminary examinations were carried out for new hires, and periodical examinations, based on name lists of employees that were subject to periodical examinations. These lists were submitted to territorial authorities of the Federal Service for the Oversight of Consumer Protection and Welfare

place assessment cards, and recommendations on reducing the impact of harmful operating factors to improve the overall working conditions for employees. The companies also drafted action plans for coming years to ensure better and healthier working conditions. Employees operating in harmful and/or hazardous working (Rospotrebnadzor). Employees who comconditions were paid compensations. plained about health problems were direct-• Supply of personal protective equipment (PPE), special clothing and footwear to emed to unscheduled medical examinations. Medical examination services for employployees: ees of Gazprom Energoholding's generating In line with the Standard Norms for Supcompanies were provided by OOO SOGAZply of Special Work Clothes, Footwear and Medservice under existing agreements. As Other PPE under the Inter-sectoral Rules for part of these efforts, we also held aware-Supply of Special Work Clothes, Footwear and Other PPE to Employees (Order No. ness raising meetings, handed out booklets on preventing viral diseases and materials 290n by the Russian Ministry of Healthcare promoting blood donation and healthy lifeand Social Development of 01 June 2009), styles, and organised vaccination of emin 2012–2013, all employees of our compaployees. nies operating in harmful and/or hazardous Workplace assessments for quality of working conditions or in extreme temperaworking conditions: ture conditions, or in a polluted environment, Pursuant to Order No. 342n On Apwere issued relevant PPE free of charge. All proval of the Procedure for Assessment of PPE issued had been purchased from leading Workplaces for Quality of Working Condi-Russian manufacturers and had certificates tions by the Russian Ministry of Healthcare of conformity.

Labour Sustainability





Fig. 57. In line with the requirements of Russian laws, we provide our employees with special protective clothing, footwear and other personal protective equipment

• Training in safe occupational practices; briefings (kick-off, primary, refresher, unscheduled):

225 of the Russian Labour Code, Resolution No. 1/29 On Approval of the Procedure for Occupational Safety Training and Testing of Employees' Knowledge of Occupational Safety Requirements by the Russian Ministry of Labour and Ministry of Education of 13 January 2003, GOST 12.0.004-90, Occupational Safety Standards System. 2013.

General Rules, and Order No. 49 Rules for Personnel Relations in Companies of the Russian Electric Utility Sector by the Rus-In line with the requirements of Article sian Ministry of Fuel and Energy of 19 February 2000, in 2012–2013, our companies briefed their employees on occupational health safety and safety under the existing programmes. All briefings were recorded in briefing logs. A total of 2,840 and 2,961 employees, respectively, were trained in occupational safety in the Group in 2012-

OAO Mosenergo has in place an awareness framework to communicate to every employee information related to occupational health and injury rate:

• a safety calendar, Green Cross, is now available to employees as a new visual tool to communicate information concerning the situation with occupational health and injury rate across the company and by branch,

 a weekly Occupational Health and Safety Leaflet is circulated via e-mail, providing information on new regulations, recent accidents, results of occupational health audits, etc.,

 identified breaches of occupational health requirements and critical occupational health issues are discussed in each branch during the weekly Safety Hour.

Monitoring of occupational health aspects and safe working conditions

In 2012–2013, a mobile team of the Occupational Health Service ran periodical (unscheduled) audits to identify breaches of applicable regulatory technical documents, provide occupational health recommendations to branches, and follow up on corrective measures. Meetings were also held on a regular basis to discuss regulatory changes in occupational health.

 Providing employees with protective food, milk or other equivalent nutrition

In 2012–2013, our employees were issued free milk or other equivalent food when they were actually working in harmful conditions. These measures are taken pursuant to Article 222 of the Russian Labour Code and Order No.

45n On Approval of Standards and Conditions for Providing Employees Working in Harmful Conditions with Milk or Other Equivalent Food Products Free of Charge, the Procedure for Payment of Compensation in the Amount Equivalent to the Cost of Milk or Other Equivalent Food Products, and the List of Harmful Workplace Factors That Require Preventive Consumption of Milk or Other Equivalent Food Products by the Russian Ministry of Healthcare and Social Development of 16 February 2009.

Work-related injuries suffered by employees of the Group's generating companies, 2012-2013

Injuries by severity

	Fatal		N	Major		Minor	
	2012	2013	2012	2013	2012	2013	
Mosenergo	_	_	_	_	4	3	
TGC-1 29	1 ³⁰	_	_	4	2	1	
OGK-2	_	_	_	_	1	1	

Injuries by gender

	Male		Fen	nale
	2012	2013	2012	2013
Mosenergo	2	1	2	2
Mosenergo TGC-1	3	4	_	1
0GK-2	1	1	_	_

29 In 2012–2013, no work-related injuries were reported by OAO Murmanskaya CHP. 30 Traffic accidents otherwise than through the employer's fault.

Labour Sustainability

OAO Mosenergo is currently implementing the Safe Behaviour Culture project to fully eliminate occupational injuries by deploying a framework of behavioural safety audits and comprehensive personnel training under a certificated programme, Safety in the Workplace.



Injuries by region

	2012	2013				
Mosenergo						
Moscow Metropolitan Area	4	3				
TGC-1						
Saint Petersburg	1	3				
Leningrad Region	2	-				
Republic of Karelia	-	1				
Murmansk Region	_	1				
	OGK-2					
Moscow	-	-				
Tyumen Region	1	-				
Ryazan Region	-	-				
Stavropol Territory	-	-				
Leningrad Region	-	_				
Chelyabinsk Region	_	_				
Rostov Region	_	_				
Krasnoyarsk Territory	_	_				
Vologda Region	-	_				
Sverdlovsk Region	_	1				
Pskov Region	_	_				
Krasnodar Territory	_	_				

Our generating companies investigate accidents resulting in workplace injuries in line with the requirements of Articles 227 to 231 of the Russian Labour Code and Resolution No. 73 On the Approval of Forms of Documents Required for Investigation and 2002.

Registration of Workplace Accidents and the Regulations on Specific Requirements to Investigation of Workplace Accidents in Certain Sectors and Organisations by the Russian Ministry of Labour of 24 October

Compliance with international occupational health standards

Despite a relatively low injury rate among our employees, we take pro-active steps to improve the existing Labour Protection Management System (LPMS). As of 01 February 2014, Gazprom Energoholding's generating companies completed the project to bring their existing LPMS into compliance with national regulatory occupational health requirements, i.e. GOST R 12.0.007-2009 Occupational Safety Standard Systems. Labour Protection Management System in Organisation. General Requirements on Development, Implementation, Audit and Improvement. We

tradition of our generating companies. We are currently working to bring it into compliance with OHSAS 18001 international stanare confident that sports not only support dard. human health but also develop in our em-In 2008, Kirishskaya GRES, a branch ployees qualities like winner's attitude, team of OAO OGK-2, was certificated to OHSAS spirit, solidarity and mutual support. These 18001. We plan to run a similar certification qualities in their turn help improve perforin branches of OAO Mosenergo in 2015. We mance in their jobs.

are currently training managers of all branches of the Company in methods of behavioural audit of safe behaviour (with more than 500 employees trained to date).

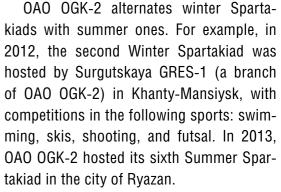
Sports and fitness

Winter and summer athletic competitions (Spartakiads) are a long-standing corporate



Fig. 58. The team of Novocherkasskaya GRES: the winner of the Summer Spartakiad held in Ryazan

Over 1,400 employees took part in annual Spartakiads of OAO Mosenergo in 2012–2013. The competitions included: skiing, kettlebells, streetball, swimming, crosscountry running, football, futsal, table tennis, and shooting.



Spartakiads held by our generating companies fully involve both novices and experienced athletes, including those who participated in Spartakiads held by 000 Gazprom Energoholding or OAO Gazprom.



We offer our employees extensive opportunities to unlock their personal potential and achieve career growth. Our key focus areas:

• induction programme for new recruits and mentoring scheme,

• building a unified management system in all our generating companies and implementing a unified personnel appraisal system,

• maintaining a talent pool and transparent principles of talent promotion,

 holding corporate skills and innovative projects contests (in 2012-2013, 5,004 employees of our generating companies took part in annual skills contests, with 241 employees participating in innovative project contests), and

• maintaining a further vocational education framework.

We believe that personnel's vocational training, retraining and career enhancement are essential to achieving the goals and objectives and ensuring future development of our companies. The Regulations on the System of Further Corporate Vocational Education is the underlying document governing the relations between 000 Gazprom Energoholding and its generating companies in education and development of personnel across the Group's companies, along with standards for organising vocational training, retraining and career enhancement for the personnel.

In addition to this document, our companies also have in place specialised pro-

Raising the quality of human resources

grammes for their management, talent pools and high-potential employees, providing training in developing effective management tools, improving personal efficiency and business communication skills, and motivating subordinates to improve their professional level and qualifications. They include the Comprehensive Programme for the Management of Human Resources of OAO Gazprom Energoholding, Its Subsidiaries and Affiliates and the Supplementary Training Programme School of Management.

A Corporate Education Portal was launched in January 2011 to develop the further vocational training system. The Portal helps employees improve their knowledge and skills using advanced distance learning solutions. Additionally, over 4,000 workers

are covered by our companies. For these Gazprom Energoholding's generating purposes, we sign student agreements with employees. In 2012–2013, the total amount of financing for personnel training and development was c. RUB 307 mm. This amount includes RUB 5.9 mm spent on advanced courses for executives and specialists of Gazprom Energoholding in 2013. In line with Russian laws, long-term training programmes provide for job-guaranteed study leaves. In making decisions on sending executives and specialists to training courses, we take account of the training's scheduled duration, current and future development plans in their companies, and the annual consolidated personnel development More than 90% of the costs related to plan in Gazprom Energoholding's generat-

were trained by corporate training centres. companies collaborate with leading educational institutions of Russia, including National Research University Moscow Power Engineering Institute (MPEI), Bauman Moscow State Technical University, Gazprom Corporate Institute, Corporate Energy University (CEU), and Moscow University of Economics and Energy (MUEE). We also maintain relations with regional educational institutions in the areas where our generating companies operate. Training is provided in the form of career enhancement, vocational retraining, short-term workshops and training courses.

enrollment in personnel training courses

The average annual number of training hours per employee broken down by personnel category³¹

Companies	Management		White collar	Blue collar		
	2012	2013	2012	2013	2012	2013
Mosenergo	78	66	74	66	52	59
TGC-1	42	40	72	80	132	125
Murmanskaya CHP	27	14	17	16	57	73
OGK-2	69	74	70	76	54	56



Fig. 59. Contest for the operating personnel of our power plants

Labour Sustainability

ing companies.



G4-LA10 G4-DMA (ранее EU14)

We hold skills contest for our personnel on an annual basis. 5,004 employees took part in such competitions in 2012–2013. The key objectives of these contests are to improve

the operating personnel's professional competencies in ensuring the energy grid reliability; share best corporate practices in organising and running day-to-day management of thermal power plant equipment; improve the forms and methods of activities ensuring high quality and reliable equipment maintenance.



Fig. 60. Winners of the first corporate contests for the personnel of unit-based thermal power plants of Gazprom Energoholding's generating companies



Fig. 61. Participant of interregional contests for specialists of OAO TGC-1's thermal power plants



Fig. 62. Contest for the operating personnel of Gazprom Energoholding's power plants



Fig. 63. The opening ceremony of a contest held for the operating staff of unit-based thermal power plants at the Personnel Training Centre of OAO Mosenergo

The team of Novocherkasskaya GRES (OAO OGK-2) won the first prize, while the team of TPP-25 (OAO Mosenergo) came third in the All-Russian Competition held for the operating personnel of 150–300 MW unit power plants, hosted at Zheleznovodsk, the Stavropol Territory, and closed on 21 September 2012. Teams that took part in the competition: OAO Norilsk-Taimyr Energy Company, ZAO Nizhnevartovskaya GRES, 000 Siberian Generating Company, 0A0 Far-Eastern Generating Company. Each team consisted of operators who provide twenty-four-hour control of their power plant's power equipment. Over the five days of the event, the participants had to pass through nine rounds of competitions ranging from tests for knowledge of regulatory technical documents and qualifications required from the operating personnel to first medical aid to the injured.

Recruitment and development of young talent We regularly hold our Contest of Young Talents and Innovators to encourage and support Our HR policy aims at maintaining an optimal age mix and ensuring the succession of the most gifted and active young specialists. employee generations as a strategic objec-The Contest provides for a multi-tier selection tive. Below are the key tools we use to attract scheme that can be accessed by employees young talent to our companies: of all units and levels. We also regularly hold conferences and contests within individual • regular contacts with educational instifunctions (Operations, Personnel Managetutions to attract and recruit high-potential graduates, ment, Capital Construction, etc.).

Although the share of our employees who • traineeships and internships for students of relevant higher and specialised education will retire in the coming five to ten years is institutions. low, we care about ensuring professional • participation in Career Fairs and publicacontinuity and succession so that these emtion of information on career opportunities ployees could successfully pass their experifor graduates on stands in higher education ence on to recent graduates.

institutions, and in social networks and mass media. and

• targeted induction and development programmes for young talent.

The induction programme for all new employees of our companies, including young specialists, comprises a specialised digital course and additional induction trainings.

We pay specific attention to the professional and career growth of our young talent.

Labour Sustainability

In 2012-2013, more than 900 students underwent internships at operating facilities of our generating companies and over 170 young specialists advanced in their careers by being promoted.



Gazprom Energoholding was awarded a diploma and a letter of commendation by the Council on the HR Policy in Energy of the Russian Ministry of Energy for achievements in developing human resources of the energy sector and launching innovative energy awareness resources for students. In particular, the Council praised the My Energy project to promote creative initiatives, professional ambitions and career motivation among young employees.



Fig. 64. School students at an event held as part of the My Energy educa- Fig. 65. Students of Russian State Geological Prospecting Univertional project



sity during a tour of HPP-1

Although no corrupt practices involving employees of Gazprom Energoholding's generating companies were identified in the reporting period (2012–2013), we take active of Gazprom Energoholding, including our preventive measures.

On 15 November 2013, 000 Gazprom OAO TGC-1 and OAO OGK-2). Energoholding approved its Code of Corporate Ethics that serves as the basis for building a framework to prevent corruption in our generating companies. The document sets out our corporate values and discusses such issues as conflict of interests. nepotism, gifts, relations with competitors over a hotline. and counterparties, combating corruption,

and other critical rules of business conduct. The provisions of the Code of Corporate Ethics are fundamental for all companies generating companies (OAO Mosenergo,

In early 2014, we set up a specialised Corporate Ethics Commission, which is responsible for ensuring compliance with the requirements and provisions of the Code of Corporate Ethics of 000 Gazprom Energoholding. The Commission can be contacted by e-mail or

In the reporting period (2012-2013), the anti-corruption policies in our generating companies were governed by the following documents:

Preventing corruption among the Company's employees

	Date of adoption
Mosenergo	
Regulations on the Internal Audit Service	03 July 2008
Business Ethics Code	29 September 2011
Regulations on the Procurement Committee	20 December 2011
Regulations on Procurement of Goods, Works, and Services	15 July 2013
TGC-1	
Regulations on the Procurement Committee	09 November 2011
Regulations on the Internal Audit Service	11 February 2013
Regulations on Procurement of Goods, Works, and Services	18 July 2013
Murmanskaya CHP	
Regulations on the Procurement Committee	26 December 2011
Regulations on Procurement of Goods, Works, and Services	23 August 2013
OGK-2	
Corporate Governance Code	26 September 2006
Regulations on the Procurement Committee	19 December 2011
Code of Business Ethics	26 April 2012
Regulations on Procurement	28 June 2013
Regulations on Internal Audit	05 July 2013

Labour Sustainability

In October 2013, Kirishskaya GRES launched Your Chance, a project which helped 15 graduates of Kirishsky District's schools selected for their physics test results enrol onto training courses held by leading Saint Petersburg universities for the Unified State Examination free of charge and apply for engineering degrees in higher education institutions in 2014.

Experiencing a lack of engineers and technicians, we hope that some of these young people will come back to Kirishi after graduation. So, as a potential employer, we are keen that they should be trained up to the highest standards.

In 2012-2013, 21 employees of OAO Mosenergo were trained in corruption response plans, and 418 employees attended a specialised anti-corruption briefing on behaviour.



Management's approach to corporate projects that have an impact on society; availability of grievance mechanisms

We pay attention not only to our financial and operating performance but also to sponsorship and charitable initiatives on a the social dimension of our sustainability performance. We actively engage municipal authorities, not-for-profit organisations and local communities, take their interests into account when making our decisions.

Our generating companies participate in regular basis but we only finance projects that have positive social or humanitarian impacts. We do not engage in any political activities and do not finance political parties or organisations.

To pursue its key charitable and sponsorship activities and assist decision making on involvement in social projects OAO OGK-2 established a Commission on Charity and Sponsorship, which considers all applications submitted to the company and requesting charitable support. Subject to financial capabilities of the company, the Commission approves the charitable and sponsorship support programme on an annual basis. For example, the company allocated RUB 8,845.5 thousand in 2012 and RUB 9,615 thousand in 2013 for charitable purposes.

We do not restrict involvement of our employees in social or political activities unless such activities take work time and require the use of our corporate resources.

Our power plants are large industrial facilities and their operations inevitably have an impact on the environment and the social life in the regions where they operate, despite of all preventive measures. The con-

struction of our infrastructure investment projects quite obviously causes inconvenience to local communities. For this reason, every time we start a new construction project at production facilities of our companies, we hold public hearings involving representatives of the general public, regulators, federal and municipal authorities and environmental groups.

Social sustainability

Ensuring reliable energy supply in the short and longer terms

Reliable electricity supply is in our view an essential aspect of social sustainability in the regions where we operate out power plants. Due to the nature of business in our generating companies, most of our large investment projects, while being commercial, focus on developing social infrastructure in the regions where our companies operate, i.e. utility infrastructure that supplies heat and electricity to local households and industrial customers. By constructing and upgrading our power plants, we contribute to higher reliability and stability of energy supply and partially take the load off facilities that are less efficient in terms of fuel costs and have bigger environmental footprint.

Since energy supply reliability is directly linked to the technical condition of our generating capacity and our performance, we constantly focus on the following areas:

• constructing new and upgrading existing fixed assets (decommissioning inefficient facilities and building new generation units),

• implementing new green high-performance technologies with high efficiency ratios (e.g. CCGT),

• running regular periodic inspections of the technical condition of equipment subject to its hazard class (once every three years) and before the high-hazard periods (fire hazard, lightning hazard, spring flood hazard and the cold season), and

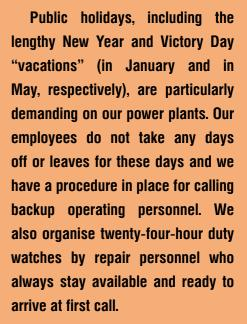
• carrying out preventive maintenance and repairs to ensure viability, reliable performance, safety and controllability of electric systems.

These efforts minimise the incidence of electricity or heat supply failures and, if they do occur, help us restore normal energy supply in the shortest time possible.



Fig. 66. Main control room at Svetogorskaya HPP

Social sustainability



G4-DMA G4-S06 G4-DMA (ранее EU6)





In the reporting period (2012–2013), OAO Mosenergo, OAO TGC-1 and OAO OGK-2 did not record any problems with electricity or heat supply to their consumers.

On 08 August 2012, heavy rainfalls aggravated the flood situation in the Belomorsky District of the Republic of Karelia, which led to a shutdown of Matkozhnenskaya HPP of the Vyg HPP Cascade. However, the load was promptly redistributed and the emergency situation was contained. As a result, the incident did not affect energy supplies to consumers and did not lead to any notice-

able damage to the local environment. In an effort comparable in scale to a new construction project, the power plant was reconstructed within a very short period of time. Representatives of Gazprom Energoholding and the Federal Environmental, Industrial and Nuclear Supervision Service of Russia (Rostechnadzor) jointly held a thorough investigation, inspected similar local power plants of the Group's companies, and drafted technical recommendations on improvements to avoid similar situations in future.



Fig. 67. At TPP-21



for OAO Mosenerao

Employees of Matkozhnenskaya HPP and the Vyg HPP Cascade were awarded honorary certificates by the Regional Crisis Management Centre of EMERCOM of Russia for Karelia for their participation in the response to the disaster. After the equipment was successfully tested and Hydropower Unit No. 1 of Matkozhnenskaya HPP resumed its operation, the head of the Republic of Karelia issued a letter of gratitude to OAO TGC-1 for active involvement in the response to the disaster in the Belomorsky District.

In 2012–2013, heat networks connecting CHPs of OAO TGC-1 to consumers and owned by its subsidiary, JSC St. Petersburg Heating Grid, identified c. 50 emergency situations due to heating mains bursts. In take place as a result of decisions taken all emergency situations, consumers were on the spot to prevent potential accidents promptly connected to backup heating mains. On average, repairs took up to two days.


Maintaining and improving the reliability and efficiency of electricity and heat supply requires regular preventive repairs.

75

In some cases, this implies temporary suspension of operation by our generating facilities. Some of such suspensions occur as part of a pre-approved plan, and some or other emergencies. This, however, does not affect heat and electricity supply to consumers as we promptly redistribute the load across different generating capacities of the Company, including backup facilities.

Что это там Нагревается? Завтрашняя неполадка.

Fig. 69. A series of occupational safety posters designed by Art. Lebedev Studio for OAO Mosenerao



HPP

Social sustainability

Fig. 68. A series of occupational safety posters designed by Art. Lebedev Studio



We use the electric capacity utilization as a wide measure to show the utilisation rate at our power plants subject to scheduled or unscheduled generation suspensions for various reasons.

Electric capacity utilization, % (by primary energy source)

	Mose	energo		TG	C-1		OG	K-2
			and K	/, Kolsky arelsky nches		anskaya HP	-	
	2012	2013	2012	2013	2012	2013	2012	2013
Gas-fired CHP	56.8	54.6	50.5	47.6	-	-	-	-
Coal-fired CHP	_	_	13.7	15.7	_	_	_	_
Fuel oil-fired CHP	_	-	-	-	16.1	15.5	-	-
Gas-fired GRES	_	-	-	-	_	_	43.8	41.4
Coal-fired GRES	_	_	_	_	_	_	29.6	22.6
Combined fuel GRES	_	-	_	-	-	-	86.2	43.2

In 2013, Kirishskaya GRES (a branch of OAO OGK-2) won a quality award of the Leningrad Region Government. A diploma for the first prize in the Large Business subcategory of the Industrial Business category and the award's symbol were awarded to Yu. Andreyev, Director of Kirishskaya GRES, by A. Drozdenko, the Governor of the Leningrad Region. To take part in the contest the management of Kirishskaya GRES ran a self-audit of its operations against applicable quality criteria and drafted a special report.

The annual Quality Award of the Leningrad Region Government is an annual competition for excellence in production and marketing of high quality and competitive goods or services, and an important contribution to the development and implementation of advanced quality assurance and management systems. This year the award was held for the 16th time, with 30 contestants.

Although we put various safeguards into place to prevent accidents and emergencies at our power plants, we also run regular drills to practise emergency scenarios and procedures. All relevant efforts in the Group's generating companies are supervised by the

Cooperation with local communities on safety

Emergency and Fire Safety Commission of OOO Gazprom Energoholding, which meets four times a year. Our drills involve not only employees of our generating companies but also representatives of EMERCOM of Russia, various emergency services in



Fig. 71. Drill at Narvskaya HPP

In particular, on 04 October 2013, the day of the 81st anniversary of Civil Defence, CHP-21 (OAO Mosenergo) took part in large-scale hands-on drills involving advanced machinery of EMERCOM of Russia. The drill scenario involved commando teams infiltrating CHP-21, blowing up a gas pipeline that supplies the power plant, setting fire to a loaded oil tank car, and destroying the structural elements of a turbine building, with electricity



Fig. 72. Drill at TPP-21 held as part of the All-Russian Civil Defence Drill

and heat supply to part of the city interrupted cal aid. A medical team also promptly arrived as a result. Units of the Federal Fire Service at the emergency scene by helicopter to take of the Regional Crisis Management Centre of the victims to a hospital as soon as possible. EMERCOM of Russia promptly arrived at the The power plant quickly "switched" consumscene of the "fire". To fight the fire, they used, ers left without heat supply to adjacent heatamong other things, a fire-fighting train and ing sources. An emergency of this scale was a fire helicopter equipped with a horizontal successfully handled due to well-coordinated efforts by employees of OAO Mosenergo and fire-fighting system. The EMERCOM rescuers retrieved the "victims" from under the executive authorities and other organisations collapsed building and rendered first mediof Moscow.

Social sustainability

G4-S01 G4-DMA (ранее EU21) EU30





Fig. 73. EMERCOM's advanced machinery used at a drill at TPP-21

On 6 November 2013, Vyborgskaya CHP (OAO TGC-1) hosted a drill to practise interaction between the power plant's operating personnel, district forces of EMERCOM of Russia, the Administration of the Kalininsky District, 000 SMARP and the emergency crew of OAO St. Petersburg Heating Grid. The drill scenario involved a man-made emergency taking place in low outdoor temperatures and threatening to disrupt heat and electricity supply to consumers: a fire breakout covering 100 square metres and destroying the transformer's cooling radiator, with an employee suffering second degree burns when fighting the fire. The parties practised for three hours to coordinate their actions in handling an emergency. The emergency crew of the power plant and rescue crews took joint steps to address the consequences of the emergency by cleaning contaminated surfaces and equipment and taking oil-contaminated soil out to a disposal site. The drill confirmed that the existing emergency prevention and response

and switch equipment, interrupting power supply to four 110 kW substations, disconnecting c. 300 transformer substations, As part of preparations for the cold and overloading two 110 kV cable lines. The emergency resulted in a disruption of heat and electricity supply to consumers in the Southern and Southwestern Administrative Areas of Moscow. Under the drill scenario, c. 150,000 residents of the Russian capital, social consumers, healthcare institutions, and industrial, transportation, communications, and public utility facilities were left without electricity supply. During the drill, the participants got training in the procedure for alerting and mobilising staff of emergency response centres; hands-on skills of their dispatch, operating and duty personnel were improved and readiness for emergency prevention and response was assessed. The results confirmed that the personnel of electricity sector facilities in the Moscow Metropolitan Area are ready to sustain operations in a challenging environment of the cold season.

plan for CHP is realistic and fully meets the current safety requirements applicable to an energy company. season of 2012–2013, a joint emergency management drill was held in Moscow to practise response to interruptions of energy supply to consumers at low outdoor temperatures. The drill involved dispatchers of a branch of SO UPS, OAO, Regional Dispatching Office for the Power System of Moscow and the Moscow Region (Moscow RDO), the operating personnel of Moscow Main Power Transmission Lines Company (a branch of OAO FGC UES), OAO MOEK, duty personnel of the Regional Crisis Management Centre of EMERCOM of Russia for Moscow, government officials and members of local selfgovernment of Moscow, employees of the city's administration services and municipal entities responsible for handling interruptions of energy supply to consumers in low outdoor temperatures. The drill scenario involved damage to a current transformer



Fig. 74. Emergency response and fire safety drill of the operating personnel at TPP-26





With considerable shares of the energy supply markets in the regions where we operate, we are committed to enhancing energy efficiency not only across our companies but also across regional energy systems. As part of this effort, we actively pursue initiatives to raise awareness among local communities of the issues related to energy saving and engage them on energy efficiency.

In 2013, 000 Gazprom Energoholding was awarded a Diploma by the Russian Ministry of Energy for achievements in developing human resources of the energy sector and launching innovative energy awareness resources for students.



Fig. 75. Educational game app for iPad targeting schoolchildren aged 7-10 years



Fig. 76. Standalone on-line platform of the interactive course Safe and Efficient Power Consumption developed by employees of OAO TGC-1 and included in the school curriculum within Life Safety Fundamentals

In particular, the Russian Ministry of Enerelement of the project. In 2004, the course gy specifically praised My Energy, an awarewas included in the school curriculum on ness raising initiative by OAO TGC-1 to teach Life Safety Fundamentals, and one year later heat and electricity consumers about lean a group of questions based on the course energy consumption. The project includes materials was included in the programme a range of activities: contacts with schools of school competitions on Life Safety Funand individual teachers; tours of CHPs and damentals. In 2010, the course became in-HPPs operated by OAO TGC-1; contests for teractive and moved to a standalone on-line children; and open classes for school stuplatform. In 2013, we launched an educadents at experimental platforms hosted by tional game app for iPad targeting schoolinteractive science museums and children's children aged seven to ten years. My Energy, centres. An educational course Safe and Efa game app based on the Safe and Efficient ficient Power Consumption, developed by Power Consumption course was success-TGC-1's employees as a joint project with fully tested as a supplement to Environthe Academy of Postgraduate Education and ment and Life Safety Fundamentals subjects targeting students and teachers is the core taught in Russian schools.



Fig. 77. Yuzhnaya CHP

Social sustainability



In autumn 2013, OAO TGC-1, together with OAO St. Petersburg Heating Grid and the Government of Saint Petersburg, cosponsored a children's drawing competition, Say No to Waste of Money - Save centres and art studios not only from Saint Heat and Electricity! The Organising Com-

mittee received 850 drawings on energy saving. Ideas on efficient heat and electricity consumption were shared by pupils and students of childcare centres, community Petersburg and the Leningrad Region, but

also from Petrozavodsk, Sortavala, the Murmansk Region, Novorossiysk and Kaliningrad. The competition award ceremony was held on 22 December 2013, the Day of the Energy Industry.

Cooperation with local communities on the environment

As part of the Year of Ecology announced competition, The Sun, Air and Water. Chilby OAO Gazprom, OAO Mosenergo held a dren who participated in the drawing comchildren's drawing competition, Mosenergo petition were taken on a tour of TPP-20 and Cares about the Environment, and a photo were given keepsake gifts.





Fig. 79. Participants in the children's drawing competition, Mosenergo Cares about the Environment, during a tour of TPP-20



Fig. 78. Winners of the children's drawing competition, Say No to Waste of Money – Save Heat and Electricity!, and their drawings

its stand on energy efficiency, energy sav- 14th exhibition The Energy Sector of Karelia.

In October 2013, OAO TGC-1 presented ing and environmental safety initiatives at the





Fig. 80. A drawing by Ivan Khomenko (8 years) submitted to the children's drawing competition, Mosenergo Cares about the Environment

Social sustainability



In May 2013, Petrozavodskaya CHP (OAO TGC-1) held Saturday Community Clean-Up Day, a major event contributing to the general clean-up and urban greening effort at Petrozavodsk, to the benefit of all stakeholders. The CHP's employees cleaned up and made improvements not

only within the territory of the power plant, but also in the adjacent streets, roadsides and wastelands, and planted saplings of viburnum, spiraea, larch, and lilac. Previously, in 2012, the power plant's personnel had planted several dozens of tree and bush saplings.



Fig. 81. Employees of Petrozavodskaya CHP planting a tree

On 27 May 2011, OAO TGC-1, together with Karelenergo, a branch of IDGC of North-West³², Karelia Main Power Transmission Lines Company (a branch of FGC UES), and the regional unit of All-Russian Electric Trade Union, opened the Alley of Energy Engineers on the Lake Onega Embankment near the monument of Peter the Great. The Alley is dedicated to the 80th anniversary of Karelia's energy system. This joint initiative was a milestone event for Karelia's leading industry. It symbolised the unity of energy engineers working for the benefit of

local communities. In May 2012, the energy companies continued improving the site by planting several hundreds of bush saplings to make a hedge along the alley. A part of the hedge goes around a metal stele that symbolises the Sun and energy in general. The stele was designed by TGC-1 and forged by Petrozavodsk smiths. The new plantings nicely complemented the previously planted lindens, maples, birches and spherical crack willows. The Alley of Energy Engineers will not fail to become a 'green' symbol of Petrozavodsk.

Not-for-profit infrastructure projects run by the Company on a pro bono basis

Our generating companies are major employers and taxpayers in the regions where they operate. So it is safe to say that our companies mainly have a positive impact on local communities and the regional economy.

In an extra effort to support local communities, our generating companies also invest in small social infrastructure projects on a pro bono basis. These investments are too minor to be onerous on the balance sheets of our companies and cannot significantly affect the financial stability of our business. At the same time, they have a great social impact, both enhancing the guality of life for local communities and boosting the image of our companies.

They include, among others, a new free gion. However, on 08 June 1997, the building was destroyed by a fire. Only the walls survived. In 2011, a quadripartite agreement was signed between the Government of the Murmansk Region, the Administration of the village of Murmashi, Kolenergo (a branch of IDGC of the Northwest) and OAO TGC-1 to restore the Cultural Centre. Under the agreement, OAO TGC-1 purchased equipment for the assembly hall of the Cultural Centre. The rebuilding project started in 2011, with a Another example is the opening of the Enpermit to commission the building obtained in February 2013. We expect the life in the village to become much richer now in exciting events and activities.

ice rink in the Gubernsky Park of Petrozavodsk, constructed by OAO TGC-1. The ice rink was launched on 23 January 2014, but its construction started immediately after low temperatures set in autumn 2013. Ice quality checks, maintenance and ground cleaning were performed throughout the winter. We hope that the new ice rink has contributed to the revival of athletic traditions of Petrozavodsk. ergetik Cultural Centre in the village of Murmashi on 17 May 2013. The Cultural Centre was built in 1936 and was the hub of social life not only for Murmashi but also for the entire Kolsky District of the Murmansk Re-



Region



Social sustainability



G4-EC7

Our generating companies are fully involved in the cultural life of local communities in the areas where they operate.

• The Group's generating companies sponsor and organise cultural and sports events.

In winter 2012–2013, as it did in previous years, OAO TGC-1 co-organised Saint Petersburg Christmas Fair, held on the Ostrovsky Square. Using Pushkin's verse, Ships of All Flags Will Come to Us! as its slogan, the Fair took place from 21 December 2012 to 14 January 2013 with the support from the Government of Saint Petersburg,

foreign consulates and major Russian and foreign businesses. OAO TGC-1 sponsored provision of an ice rink. The Fair highlighted national festive traditions of 18 countries including Russia, Belarus, Ukraine, Turkmenistan, Armenia, Belgium, the Great Britain, Germany, Italy, Spain, the Czech Republic, Switzerland, Sweden, Lithuania, Slovakia, the United States, China and India. The organisers offered the city's residents an action-packed entertainment programme with music and dance shows, contests and folk games.



Fig. 84. An ice rink at the Fair held under the slogan Ships of Flags Will Come to Us!

In December 2013, OAO TGC-1 and Komsomolskaya Pravda newspaper jointly held Open Classes for the Day of the Energy Industry at the International Lyceum in Murmansk and at School No. 9 in Kandalaksha. Students learned about 17 hydropower plants located beyond the Arctic Circle, about the trade of an energy engineer, the training opportunities offered by educational institutions of the Region and Russia, and about employment prospects. Over 1,000 students from the Murmansk Region, aged 14-15 years, learned that HPPs can be built underground, that electricity can be exported to other

countries, and that energy engineers are in high demand in today's world. In the run-up to the launch of this series of open classes, Komsomolskaya Pravda – Murmansk published an article presenting the initiative. On 10 December 2013, the newspaper published a full geography lesson prepared by employees of OAO TGC-1, the leading energy supplier in the Northwest of Russia. The lesson also included a home assignment. Those who successfully completed the assignment were given keepsake gifts by OAO TGC-1 and Komsomolskaya Pravda.

Cooperation with local communities on culture and sports



Fig. 85. Participants of the skiing competition held with the support of Gazprom Energoholding's generating companies

The Kolsky Branch (OAO TGC-1) and Zelenoborsky Branch of Murmansk Region Specialised Sports School for Children and Youth of the Olympic Reserve for Winter Sports jointly run an annual skiing competition for children and teenagers, the Cup of the Kolsky Branch of OAO TGC-1. These are individual and team competitions held to promote, develop and support skiing in the Murmansk Region. Athletes born in 1994-On 16 March 2013, the village of Ra-2000 were admitted to the competition. The jakoski of the Pechengsky District in the Cup was first held in 2010–2011. The com-Murmansk Region hosted a traditional petition became a real festival of sports. It 17th Ski Track of Friendship for the Baroffers entertainment activities for all particients Sea countries, a unique mass parpants and spectators, including snowmobile ticipation ski race across the territory of rides and paintball. Outdoor festivities are three neighbouring countries: Russia, Finheld on the central square of the village durland and Norway. About 3,000 people took ing the competition. part in the Ski Track of Friendship in 2013. OAO TGC-1 acted as a sponsor and official partner of this international race. The participants crossed three borders within several hours. Since 1994, the Ski Track of Friendship is opened by border guards of the three countries, followed by professional and amateur athletes. The race is 12 km long, including 7 km in Russia, 4 km in Norway and 1 km in Finland.



Fig. 86. Open lessons, attributed to the Power Generation Day in 2013

Social sustainability







Fig. 87. Classes at the Umnikum Centre

Hour of Power, a new joint project by OAO TGC-1 and Interactive Scientific and Entertainment Centre Umnikum, was launched in 2012. The project's goal is to teach safe energy consumption to children and school students and promote the Safe and Efficient Saint Petersburg schools that run Life Safety Energy Consumption school programme in Fundamentals lessons, as well as students of Saint Petersburg. During weekly practical lessons and lectures held in a unique exhibition centre, participants of the Energy Hour

listened to presenters talk about complex phenomena and processes in an entertaining way, using a simple language. The programme seeks to promote interaction between energy professionals and students of the Day Centre for the Rehabilitation of Unattended Children and orphanages of Saint Petersburg and the Leningrad Region.

• The assets owned by Gazprom Energoholding's generating companies include sites of cultural and historical heritage.

P. G. Smidovich HPP-1 (OAO Mosenergo), together with Garage Museum of Contemporary Art, took part in A City Outing, a project run by the Department of Cultural Heritage of Moscow. On 14 June 2013, Marianna in May 2012, a similar tour was held by OAO Mosenergo at its TPP-26 to promote Yevstratova, Professor at the Moscow Branch of the International Academy of Architecture the electricity sector and draw the public's (IAAM), led a tour of the historical power attention to the issue of preserving indusplant for the general public. trial sites of cultural and historical value.

In February 2012, OAO Mosenergo invited popular bloggers to its HPP-1, and



Fig. 88. Participants of an excursion for photo-bloggers



Fig. 89. P. G. Smidovich HPP-1

Social sustainability



Contacts

	Contact person	Contact details
000 Gazprom Energoholding	Ekaterina Pavlova Head of Investor Relations	Phone: (007) (495) 428-47-83 (ext. 4607) E-mail: pavlovaea@gazenergocom.ru
OAO Mosenergo	Denis Voronchikhin Investor Relations Manager	Phone: (007) (495) 957-19-57 (ext. 3457) E-mail: voronchikhinds@mosenergo.ru
OAO TGC-1	Vaschenko Svetlana Head of the Share Capital and Investor Relations Sector	Phone: (007) (812) 901-35-04 E-mail: vaschenko.sa@tgc1.ru
0A0 0GK-2	Rassmagina Alina Deputy Head of the Directorate for Corporate Policy and Property, Corporate Governance Division	Phone: (007) (495) 428-54-28 (ext. 2423) E-mail: rassmaginaaz@ogk2.ru

Contacts

G4-31



GRI Content Index:

Table of Compliance by Standard Reporting Elements in Accordance with the "G4 Sustainability Reporting Guidelines" and Indicators of the Electric Utilities Sector Disclosures

GRI	Title of GRI	Placement in the Report, Comments		External	G4-12	The
(G 4.0.) Indicator	(G 4.0.) Indicator	Chapter	Page	Assurance	G4-13	Sign
	GEN	ERAL STANDARD DISCLOSURES				repo
G4-1	Statement from the most senior decision-maker of the organization	CEO Statement	pp. 4-7	no	G4-14	Whe tiona
G4-2	Description of key impacts, risks, and opportunities	Stakeholder Relations: Organisation's ap- proach to risk management	pp. 28-31	no		addr (Prir
G4-3	The name of the organization	About Our Companies: Business map	p. 8	no		tion opm
G4-4	The primary brands, products, and services	About Our Companies: Business map	pp. 8-9	no	G4-15	Exte
G4-5	The location of the organization's headquarters	About Our Companies: Business map	p. 8	no		ters, tives
G4-6	The number of countries where the organization operates, and names of countries where either the organization has significant operations or that are specifically relevant to the sustainability top- ics covered in the report	About Our Companies: Business map	pp. 9-10	no		subs
G4-7	The nature of ownership and legal form	About Our Companies: Business map	p. 8	no	G4-16	Mem
G4-8	The markets served	About Our Companies: Business map	pp. 9-11	no		(suc and
G4-9	The scale of the organization	About Our Companies: Business map	р. 10	no		advo
		About Our Companies: Company overview	p. 12	_	G4-17	List
G4-10	The total number of employees by different breakdowns	Labour Sustainability: Corporate human resources	pp. 62-63	no		orga nanc
		Comment: A portion of the organization's we formed by workers who are legally recognize employed, or by individuals other than employ supervised workers, including employees an employees of contractors is not substantial. Our companies do not face significant seaso tions in employment numbers	ed as self- oyees or Id supervised			docu Entit zatio state men repo
G4-11	The percentage of total employ- ees covered by collective bar- gaining agreements	Labour Sustainability: Protection of employ- ees' interests and rights; collective bargain- ing	p. 67	no		

G4-12	The organization's supply chain	About Our Companies: Corporate supply chain	pp. 15-16	no	
G4-13	Significant changes during the reporting period	About Our Companies: Material changes in the organisation during the reporting period	pp. 21-22	no	
G4-14	Whether and how the precau- tionary approach or principle is addressed by the organization (Principle 15 of 'The Rio Declara- tion on Environment and Devel- opment')	Stakeholder Relations: Organisation's approach to risk management	p. 28	no	
G4-15	environmental and social char-	Stakeholder Relations: Ways of stakeholder interaction	pp. 26-27	Assured by valid	
ters, principles, or other initia- tives to which the organization subscribes or which it endorses		Comment: We subscribe to: – environmental management systems - ISO 14001:2004; – ISO 9001:2008 when assessing the reliability and trustworthiness of potential suppliers.			
G4-16	Memberships of associations (such as industry associations) and national or international advocacy	About Our Companies: Membership in organisations	рр. 19-20	no	
G4-17	List of all entities included in the organization's consolidated fi- nancial statements or equivalent documents. Entities included in the organi- zation's consolidated financial statements or equivalent docu- ments, but not covered by the report.	About Our Companies: Business units included in the consolidated financial state- ments	p. 17	no	



G4-18	The process for defining the	Report Profile	p. 3	no	G4-20	The Aspect Boundary for each	Report Profile	p. 3	no
	report content and the Aspect Boundaries.	Implementation of the Reporting Principles for Defining Report Content by the organiza tion				material Aspect	About Our Companies: Business units included in the consolidated financial state- ments	p. 17	
		Comment: When defining the report content (including Aspects, covered in the report), we applied Principles for Defining Report Content, liste Sustainability Reporting Guidelines: -The Principle of Stakeholder Inclusiveness -The Principle of Sustainable Development -The Principle of Materiality; -The Principle of Completeness.	the Reporting ed in the G4 s;				Comment: – All material Aspects identified in the proce- ing report content and covered in the report for three generating companies of Gazprom- ing Group (OAO Mosenergo, OAO TGC-1, O/ including all their affiliates located in differe of Russian Federation and for generating su OAO TGC-1 – OAO Murmanskaya CHPP. – For subsidiaries (OAO Mosenergo: LLC TS	are material Energohold- AO OGK-2), nt regions bsidiary of K Mosen-	
G4-19	The material Aspects identified in the process for defining report content	Category "Economic": - Aspect "Economic Performance"; - Aspect "Market Presence"; - Aspect "Indirect Economic Impacts". Category "Environmental": - Aspect "Materials"; - Aspect "Energy"; - Aspect "Energy"; - Aspect "Water"; - Aspect "Emissions"; - Aspect "Effluence and Waste";		no			ergo, LLC Centralniy remontno-mekhaniche vod, LLC OGK-Investprojekt, LLC Teploenerg LLC Teploenergoremont-Moscow, OJSC Rei genernyh kommunikaciy, LLC Energo-Kran, Non-Commercial Organisation KvaliTEK; OA JSC St. Petersburg Heating Grid; OAO OGK- Investprojekt, LLC OGK-2 Finance, LLC Cent Aspect "Economic Performance" is material – There are no specific limitations regarding Boundary within the organization.	goremont, mont in- Autonomous O TGC-1: 2: LLC OGK- er 112) only	
		 Aspect "Embende and Waste", Aspect "Overall"; Aspect "Environmental Grievance Mechanisms". Category "Social": Aspect "Employment"; Aspect "Labor/Management Relations"; Aspect "Occupational Health and Safety"; Aspect "Occupational Health and Safety"; Aspect "Diversity and Education"; Aspect "Diversity and Equal Opportunities"; Aspect "Equal Remuneration for Women and Men"; Aspect "Anti-corruption"; Aspect "Public Policy". 							



G4-21	The Aspect Boundary outside the organization for each material	Report Profile	p. 3	no	G4-22	The effect of any restatements of information provided in previous	Report Profile
	Aspect	All selected Aspects are material insi- companies. There is a list of selected aspects, ma and outside of our generating compa of our activities: Category "Economic":	aterial both inside			reports, and the reasons for such restatements	Comment: We do r formation provided sustainability repor of Gazprom Energe OAO "TGC-1", OAC methodology of GF
		– Aspect "Economic Performance" –	material for share-		G4-23	Significant changes from previ-	Report Profile
		holders, investors, lenders and rating and service suppliers; – Aspect "Market Presence" – materi tion, local authorities, trade unions; – Aspect "Indirect Economic Impacts cal population, local authorities, who	al for local popula- " – material for lo- lesale heat, electric-			ous reporting periods in the Scope and Aspect Boundaries	Comment: We do no from previous repor Boundaries as this i by generating comp (OAO "Mosenergo" ing to principles and
		ity, and capacity buyers including gua and major industrial consumers.	aranteeing suppliers		G4-24	The list of stakeholder groups engaged by the organization	Stakeholder Relatio groups
		Category "Environmental": – Aspect "Materials" – material for er ganisations, goods and service suppl investors and lenders;			G4-25	The basis for identification and selection of stakeholders with whom to engage	Stakeholder Relatio groups
		 Aspect "Energy" – material for shar coal and gas suppliers, sectoral regu Aspects "Water", "Emissions", "Eff "Compliance", "Overall", "Environme Mechanisms" – material for local pop ety organisations and local authoritie organisations. Category "Social": Aspects "Employment", "Labor/Ma 	latory authorities; luence and Waste", ntal Grievance pulation, civil soci- s, environmental		G4-26	The organization's approach to stakeholder engagement, including frequency of engage- ment by type and by stakeholder group, and an indication of whether any of the engagement was undertaken specifically as part of the report preparation process	Stakeholder Relation
		tions", "Occupational Health and Safe Education", "Diversity and Equal Opp Remuneration for Women and Men" population, civil society organisations ties, sectoral regulatory authorities, t	ety", "Training and ortunities", "Equal – material for local s and local authori-		G4-27	Key topics and concerns that have been raised through stakeholder engagement, and how the organization has responded to those key topics and concerns	Stakeholder Relation proach to risk mana
		 Aspect "Local Communities" – mat lation, civil society organisations and Aspect "Anti-corruption" – material corruption applicate trade unique. 	local authorities;		G4-28	Reporting period for information provided	Report Profile
		service suppliers, trade unions; – Aspect "Public Policy" – material for civil society organisations and local a					

	р. З	no
not report about restateme d in previous reports as thi ort, prepared by generating oholding Group (OAO "Mos O "OGK-2") according to pi RI.	s is the first companies senergo",	
	р. З	no
not report about significant c orting periods in the Scope an is the first sustainability repo- panies of Gazprom Energoho ", OAO "TGC-1", OAO "OGK- nd methodology of GRI.	nd Aspect ort, prepared olding Group	
ons: Key stakeholder	p. 23	no
ons: Key stakeholder	p. 23	no
ions: Ways of stakeholder	pp. 24, 27	no
ons: Organisation's ap- agement	p. 28	no
	p. 3	no



G4-29	Date of most recent previous	Report Profile	p. 3	no		SPF	CIFIC STANDARD DISCLOSURES		
U4-23	report	Comment: We do not report the date of mos		110		012	Category "Economic"		
		previous report as this is the first sustainabit prepared by generating companies of Gazpr ergoholding Group (OAO "Mosenergo", OAC OAO "OGK-2") according to principles and r	ility report, om En-) "TGC-1",		G4-DMA		Economic Sustainability: Management's approach to ensure economic sustainabil- ity within the organisation and investment decision-making	p. 32	no
04.00		of GRI.				As	pect "Economic Performance"		
G4-30 G4-31	Reporting cycle The contact person for ques-	Report Profile Contacts	р. 3 р. 83	no no	G4-EC1	Direct economic value generated and distributed	Economic Sustainability: Financial and eco- nomic performance	pp. 33-34	no
	tions regarding the report or its contents				G4-EC2	Financial implications and other risks and opportunities for the	Environmental Sustainability: Climate change	p. 52	no
G4-32	The 'in accordance' option the organization has chosen. The	Указатель содержания GRI: GRI Content Index: Table of Compliance by Standard Deport	pp. 84-90	no		organization's activities due to climate change	Stakeholder Relations: Organisation's approach to risk management	p. 29	
	GRI Content Index for the chosen option.The reference to the External Assurance Report, if the report has	Table of Compliance by Standard Report- ing Elements in Accordance with the "G4 Sustainability Reporting Guidelines" and Indicators of the Electric Utilities Sector			G4-EC4	Financial assistance received from government	Economic Sustainability: Government support received by the Company over the reporting period	p. 41	no
	been externally assured.	Disclosures					Aspect "Market Presence"		
	,	Report Profile	р. З		G4-EC5	Ratios of standard entry level	Labour Sustainability: Staff remuneration	p. 65	no
G4-33	The organization's policy and current practice with regard to seeking external assurance for	Report Profile	p. 3	no		wage compared to local mini- mum wage at significant loca- tions of operations			
	the report					Asp	ect "Indirect Economic Impacts"		
G4-34	The governance structure of the organization, including commit-	About Our Companies: Corporate gover- nance structure	pp. 17-19	no	G4-EC7	Development and impact of infrastructure investments and	Economic Sustainability: Infrastructure investment projects	рр. 36-38	no
	tees of the highest governance body, committees responsible for decision-making on eco-					services supported	Social sustainability: Not-for-profit infra- structure projects run by the Company on a pro bono basis	p. 80	
	nomic, environmental and social impacts						Economic Sustainability: Financial and eco- nomic performance	p. 33	
G4-56	The organization's values,	About Our Companies: Corporate values,	p. 19	no			Category "Environmental"		
	principles, standards and norms of behavior such as codes of conduct and codes of ethics	principles, standards and rules of conduct			G4-DMA		Environmental Sustainability: Management's approach to environmental aspects of the Company's activities	рр. 42-44	no





		Aspect "Materials"			
G4-EN1	Materials used by weight or volume	Environmental Sustainability: Fuel use and pp. 44-46 energy efficiency			
		Environmental Sustainability: Water man- agement	pp. 54-56		
		Comment: Our heat and electricity generatio predetermines our use of various fuels (gas, coal) as the core feedstock and our consider consumption for process and auxiliary purpo	fuel oil and able water		
		Aspect "Energy"			
G4-EN3	Energy consumption within the organization	Environmental Sustainability: Fuel use and energy efficiency	pp. 44-45	no	
G4-EN5	Energy intensity	Environmental Sustainability: Fuel use and energy efficiency	p. 46	no	
G4-EN6	Reduction of energy consump- tion	Environmental Sustainability: Fuel use and energy efficiency	рр. 47-48	no	
		Aspect "Water"			
G4-EN8	Total water withdrawal by source	Environmental Sustainability: Water man- agement	p. 54	no	
G4-EN10	The total volume of water re- cycled and reused by the organi- zation	Environmental Sustainability: Water man- agement	p. 54	no	
		Aspect "Emissions"			
G4-EN15	Direct greenhouse emissions	Environmental Sustainability: Pollutant and GHG emissions	p. 49	no	
G4-EN18	Greenhouse gas emissions intensity	Environmental Sustainability: Pollutant and GHG emissions	p. 49	no	
G4-EN19	Reduction of greenhouse gas emissions	Environmental Sustainability: Pollutant and GHG emissions	pp. 51-52	no	
G4-EN21	NOX, SOX and other significant air emissions	Environmental Sustainability: Pollutant and GHG emissions	pp. 50-51	no	
	A	spect "Effluence and Waste"			
G4-EN22	Total water discharge	Environmental Sustainability: Water man- agement	p. 55	no	
G4-EN23	Total weight of waste by type and disposal method	Environmental Sustainability: Industrial waste generation	pp. 57-59	no	

		Aspect "Compliance"		
G4-EN29	Monetary value of significant fines and total number of non- monetary sanctions for non- compliance with environmental laws and regulations	Environmental Sustainability: Fines and non-financial penalties imposed on the Company for violation of environmental laws	p. 59	no
		Aspect "Overall"		
G4-EN31	Total environmental protection expenditures and investments by type	Environmental Sustainability: Environmental costs and investments	p. 60	no
	Aspect "Ei	nvironmental Grievance Mechanisms"		
G4-EN34	Number of grievances about environmental impacts filed, addressed, and resolved through formal grievance mechanism	Environmental Sustainability: Environmental complaints received by the companies in 2012–2013	p. 61	no
		Category "Social"		
	Sub-catego	ry "Labor Practices and Decent Work"		
G4-DMA		Labour Sustainability: Management's ap- proach to HR policy and occupational health and safety	p. 62	no
		Aspect "Employment"		
G4-LA1	Total number of new employee hires and employee turnover by age group, gender and region	Labour Sustainability: Corporate human resources	p. 64	no
	Aspec	t "Labor/Management Relations"		
G4-LA4	Minimum notice periods regard- ing operational changes, includ- ing whether these are specified in collective agreements	Labour Sustainability: Occupational health and safety at workplace	p. 67	no
	Aspect	"Occupational Health and Safety"		
G4-LA6	Rates of injury	Labour Sustainability: Occupational health and safety at workplace	pp. 69-70	no
G4-LA8	Health and Safety Topics Cov- ered in Formal Agreements with Trade Unions	Labour Sustainability: Protection of employ- ees' interests and rights; collective bargain- ing	p. 67	no
		Labour Sustainability: Occupational health and safety at workplace	pp. 68-69	



	Asj	pect "Training and Education"		
G4-LA9	Average hours of training per year per employee by gender, and by employee category	Labour Sustainability: Raising the quality of human resources	p. 71	no
G4-LA10	Programs for skills management and lifelong learning that sup- port the continued employability of employees and assist them in managing career ending	Labour Sustainability: Raising the quality of human resources	рр. 71-72	no
	Aspect '	'Diversity and Equal Opportunities"		
G4-LA12	Composition of governance bod- ies and breakdown of employees per employee category according to gender, age, minority group membership, and other indica- tors of diversity	Labour Sustainability: Corporate human resources	p. 63	no
	Aspect "Equ	al Remuneration for Women and Men"		
G4-LA13	Ratio of basic salary and remu- neration of women to men by employee category, by signifi- cant locations of operation	Labour Sustainability: Staff remuneration	p. 65	no
		Sub-category "Society"		
G4-DMA		Social sustainability: Management's ap- proach to corporate projects that have an impact on society; availability of grievance mechanisms	p. 74	no
	A	Ispect "Local Communities"		
G4-S01	Percentage of operations with implemented local community	Social sustainability: Cooperation with local communities on safety	рр. 76-77	no
	engagement, impact assess- ments, and development pro-	Social sustainability: Cooperation with local communities on energy saving	pp. 78-79	
	grams	Social sustainability: Cooperation with local communities on the environment	pp. 79-80	
		Social sustainability: Cooperation with local communities on culture and sports	pp. 81-82	
	-	Comment: 100% of our generating companie in different regions took part in implementing munity engagement and development progra We do not implement any special impact ass programs	g local com- .ms.	

		Aspect "Anti-corruption"					
G4-SO4	Communication and training on anti-corruption policies and procedures	Labour Sustainability: Preventing corruption among the Company's employees	p. 73	n			
		Aspect "Public Policy"					
G4-S06	Total monetary value of politi- cal contributions by country and recipient/beneficiary	Social sustainability: Management's ap- p. 74 proach to corporate projects that have an impact on society; availability of grievance mechanisms					
	GENERAL STANDARD DI	SCLOSURES FOR THE ELECTRIC UTILITIES SECT	OR				
EU1	Installed capacity, broken down by primary energy source and by regulatory regime			n			
EU2	Net energy output broken down by primary energy source and by regulatory regime	About Our Companies: Company overview	р. 14	n			
EU3	Number of residential, industrial,	About Our Companies: Company overview	p. 15	n			
institutional and commercial customer accounts		Comment: We have no information on exact number of residential, industrial, institutional and commercial customers, as our generating companies trade electric energy on the wholesale market					
EU4	Length of above and under- ground transmission and distri- bution lines by regulatory regime	Environmental Sustainability: Fuel use and energy efficiency	p. 46	n			
	SPECIFIC STANDARD D	ISCLOSURES FOR THE ELECTRIC UTILITY SECT	DR				
		Category "Economic"					
	· · · ·	ect "Availability and Reliability"	рр. 74-76				
G4-DMA (former EU6)	Management approach to ensure short and long-term electricity availability and reliability			n			
EU10	Planned capacity against pro- jected electricity demand over the long term, broken down by energy source and regulatory	Economic Sustainability: Increased demand from private, commercial, institutional, and industrial consumers	pp. 34-35	n			
	regime	Economic Sustainability: Infrastructure investment projects	pp. 36-38				



	Aspe	ect "Demand-Side Management"				Aspect "Disas	ter/Emergency Plannin
G4-DMA (former EU7)	Demand-side management programs including residential, commercial, institutional and industrial programs	Economic Sustainability: Increased demand from private, commercial, institutional, and industrial consumers	pp. 34-35	no	G4-DMA (former EU21)	Contingency planning measures, disaster/emergency management plan and training programs, and recovery/restoration plans	Environmental Sustai approach to environn Company's activities Social sustainability:
		ct "Research and Development"					communities on safe
G4-DMA	I	Economic Sustainability: R&D for more	рр. 39-40	no		Aspe	ct "Customer Health an
(former EU8)	activity and expenditure aimed at providing reliable electricity and promoting sustainable develop- ment	reliable energy supply and sustainable business growth			EU25	Number of injuries and fatalities to the public involving company assets including legal judgments, settlements and pending legal	Comment: According porting period there public involving com
	· · · · · · · · · · · · · · · · · · ·	pect "Plant Decommissioning"				cases of diseases	
G4-DMA		Economic Sustainability: Decommissioning of inefficient facilities	р. 35	no			Aspect "Access"
(ранее EU9)	of power sites	of memcient facilities			EU27	Number of residential disconnec-	Stakeholder Relation
		Aspect "System Efficiency"				tions for non-payment, broken down by duration of disconnec-	proach to risk manag
EU11	Average generation efficiency of thermal plants by energy source	Environmental Sustainability: Fuel use and energy efficiency	p. 46	no		tion and by regulatory regime	Comment: According ity supply can be limit on the retail market. wholesale market and this process. Heat su only after a number of
EU12	Transmission and distribution losses as a percentage of total energy	Environmental Sustainability: Fuel use and energy efficiency	p. 46	no			
		Category "Social"					facilities other than s
	Sub-catego	ry "Labor Practices and Decent Work"					ties that can not be d
		Aspect "Employment"					were no heat limitation companies within the
G4-DMA (former EU14)	Programs and processes to ensure the availability of a skilled workforce	Labour Sustainability: Raising the quality of human resources	рр. 71-73	no	EU28, EU29	Power outrage frequency Average power outrage duration	Social sustainability: ergy supply in the sh
		Sub-category "Society"					Comment: There wer
	ŀ	Aspect "Local Communities"					consumers, served b OAO "OGK-2" within
G4-DMA (former EU19)	Stakeholder participation in deci- sion making processes related to energy planning and infrastruc- ture development	Stakeholder Relations: Ways of stakeholder interaction	pp. 24-27	no	EU30	Average plant availability factor by energy source	Social sustainability: ergy supply in the sh
EU22	Number of people physically or economically displaced and compensation, broken down by type of project	Comment: According to our information, with reporting period there were no people physic nomically displaced due to our companies' a	ally or eco-	no			RIALITY MA at THE TIME OF PUBLICATH G417 TO G427 DISCLOSURE CORRECTLY LOCATED IN T
							CONTENT INDEX AND EINALL

90

GRI Content Index

Si	ter/Emergency Planning and Response"	
t	Environmental Sustainability: Management's pp. 42-44 approach to environmental aspects of the Company's activities	no
	Social sustainability: Cooperation with local pp. 76-77 communities on safety	no
C.	t "Customer Health and Safety"	
ı	Comment: According to our information, within the re- porting period there were no injuries and fatalities to the public involving company assets.	no
	Aspect "Access"	
•	Stakeholder Relations: Organisation's ap- p. 28 proach to risk management	no
	Comment: According to the existing legislation, electric- ity supply can be limited for regular non-payers only on the retail market. Our companies operate on the wholesale market and, therefore, are not involved in this process. Heat supply limitation can be implemented only after a number of notices and only with respect to facilities other than socially significant facilities or facili- ties that can not be disconnected by virtue of law. There were no heat limitations implemented by our generating companies within the reporting period.	
	Social sustainability: Ensuring reliable en- p. 75 ergy supply in the short and longer terms	no
	Comment: There were no power and heat outrages of consumers, served by OAO "Mosenergo", OAO "TGC-1", OAO "OGK-2" within the reporting period.	
	Social sustainability: Ensuring reliable en- p. 76 ergy supply in the short and longer terms	no



